



THE STAGE OF MONETARY POLICY NORMALISATION AND QUANTITATIVE TIGHTENING AROUND THE GLOBE

TOMASZ WIELADEK CHIEF EUROPEAN ECONOMIST T. ROWE PRICE

19 September 2023

What does QT do? Broad range of answers

Ask market participants

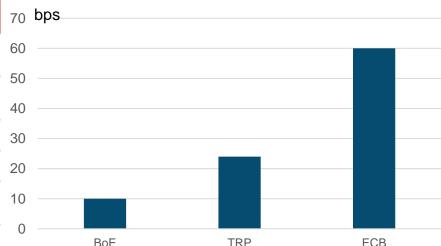
- BoE survey says first year BoE QT raised Gilt yields by 10bps
- Yield curve model
 - ECB says QT raised 10-year yields by 60-70bps
- Reverse engineer estimate from ECB QE VAR model (T. Rowe Price approach)
 - ECB pre-pandemic QE implemented in calm times no market stabilising channel
 - Removing signalling channel from pre-pandemic ECB QE estimate gives QT effect of 24bps
- Central banks want to accelerate QT, but yield effect estimates very uncertain

QT Impacts Economies in Fewer Ways Than QE

(Fig. 1) It mainly influences exchange rates, asset prices, and bank activity

Estimated QT effect on 10-year yield

Channel	Description	Operates in QE	Operates in QT
Market stabilizing	When markets are dysfunctional, QE can improve liquidity and reduce liquidity term premia	√	×
Confidence/ Uncertainty	QE improves economic outlook by reducing the risk of the worst outcome (reducing uncertainty)	✓	×
Policy signaling	Asset purchases signal policy rate will remain low for longer	✓	×
Exchange rate	Foreign exchange moves in response to rate differentials	✓	✓
Portfolio rebalance	Pushes up prices of assets bought, and investors buy other assets, pushing up their prices as well	✓	✓
Bank lending	A rise in deposits expands banks' balance sheets	✓	✓



As of 30 September 2022. Source: Analysis by T.Rowe Price.

As of 13 September 2023. Sources: BoE, ECB and T.Rowe Price.

2

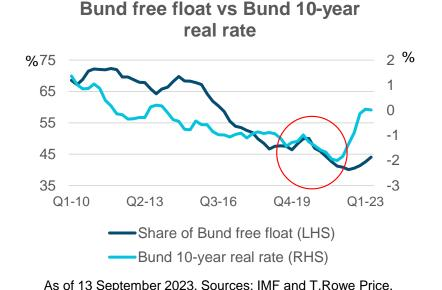
Can QT affect markets via supply & term premia?

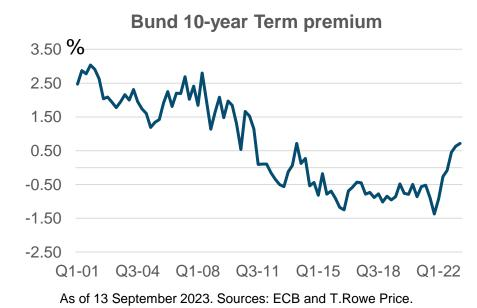
Is QT fully priced into bond markets? Not if net supply matters

- Theory says supply shouldn't matter, but then QE can't work via portfolio rebalancing
- There is a correlation of Bund free float and real 10-year Bund yield in the pandemic
- Large Bund net supply expansion in 2023 will become smaller in 2024

Term premia collapsed at the ZLB. Are they about to come back?

- QE compressed term premia across the world in the very beginning of asset purchases. Perhaps term premia will therefore only come back at the end of QT.
- Term premia rose a bit due to inflation term premia. Real rates term premia?





5

INVEST WITH CONFIDENCE® T. ROWE PRICE

International transmission stronger than expected?

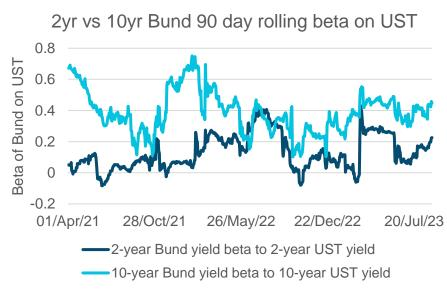
QT international transmission probably stronger than with policy rates

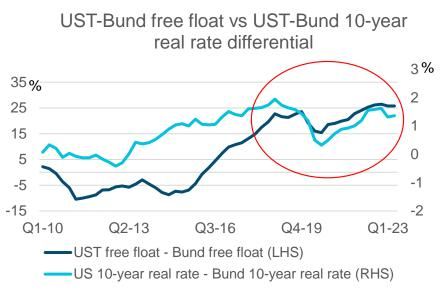
- 10-year Bund beta on UST higher than 2-year Bund beta on UST
- FX is likely a smaller release valve for the long end of the curve

Relative free float of sovereign bonds likely to matter across countries

 Excess UST free float over Bund free float can explain US-Bund 10-year real rate differential in recent years → Greater risk of spillovers down the line?

Are central banks & market participants underestimating these channels?





As of 13 September 2023. Sources: Bloomberg Finance L.P. and T.Rowe Price.

As of 13 September 2023. Sources: Bloomberg Finance L.P. and IMF.

INVEST WITH CONFIDENCE®

T. ROWE PRICE

Open Questions

- What is the effect of ECB QT in your view?
- Does net supply matter more than pre-QE?
- BTP net supply will increase vs Bund net supply in 2024. Will spreads widen significantly?
- How large are international spillover effects?
- Could the QT effect via term premia come further down the line?
- Will QT continue, even as central banks begin to cut policy rates?

INVEST WITH CONFIDENCE® T. ROWE PRICE 5

Important Information

For Institutional Investors Only – Not for Use with Retail Investors

Important Information

This material is being furnished for general informational purposes only. The material does not constitute or undertake to give advice of any nature, including fiduciary investment advice, nor is it intended to serve as the primary basis for an investment decision. Prospective investors are recommended to seek independent legal, financial and tax advice before making any investment decision. T. Rowe Price group of companies including T. Rowe Price Associates, Inc. and/or its affiliates receive revenue from T. Rowe Price investment products and services. Past performance is not a reliable indicator of future performance. The value of an investment and any income from it can go down as well as up. Investors may get back less than the amount invested.

The material does not constitute a distribution, an offer, an invitation, a personal or general recommendation or solicitation to sell or buy any securities in any jurisdiction or to conduct any particular investment activity. The material has not been reviewed by any regulatory authority in any jurisdiction.

Information and opinions presented have been obtained or derived from sources believed to be reliable and current; however, we cannot guarantee the sources' accuracy or completeness. There is no guarantee that any forecasts made will come to pass. The views contained herein are as of the date noted on the material and are subject to change without notice; these views may differ from those of other T. Rowe Price group companies and/or associates. Under no circumstances should the material, in whole or in part, be copied or redistributed without consent from T. Rowe Price.

The material is not intended for use by persons in jurisdictions which prohibit or restrict the distribution of the material and in certain countries the material is provided upon specific request. It is not intended for distribution to retail investors in any jurisdiction.

UK - This material is issued and approved by T. Rowe Price International Ltd, Warwick Court, 5 Paternoster Square, London EC4M 7DX which is authorised and regulated by the UK Financial Conduct Authority. For Professional Clients only.

© 2023 T. Rowe Price. All Rights Reserved. T. ROWE PRICE, INVEST WITH CONFIDENCE, and the Bighorn Sheep design are, collectively and/ or apart, trademarks of T. Rowe Price Group, Inc.Past performance is not a reliable indicator of future performance.

202309-3114200