
WMR Fixing Update

Update for ECB FXCG November 2019



The Financial and Risk business of Thomson Reuters is now Refinitiv.



Disclaimer: The information in this document is sourced from Refinitiv's Matching and FXall venues. The information is provided by Refinitiv in good faith based on information available to us in our venues. Whilst every effort has been made to ensure accuracy of the information, we take no responsibility for any reliance on the information. The information is confidential and limited to use by ECB FXCG. No further disclosure is permitted to any other parties without express written consent of Refinitiv.

Refinitiv gave an update on activity through the 4pm WMR fixing window to the Global FX Committee in May 2017

Key trends in British Pound, Australian Dollar and Canadian Dollar that have continued since the lengthening of the window to 5 minutes are:

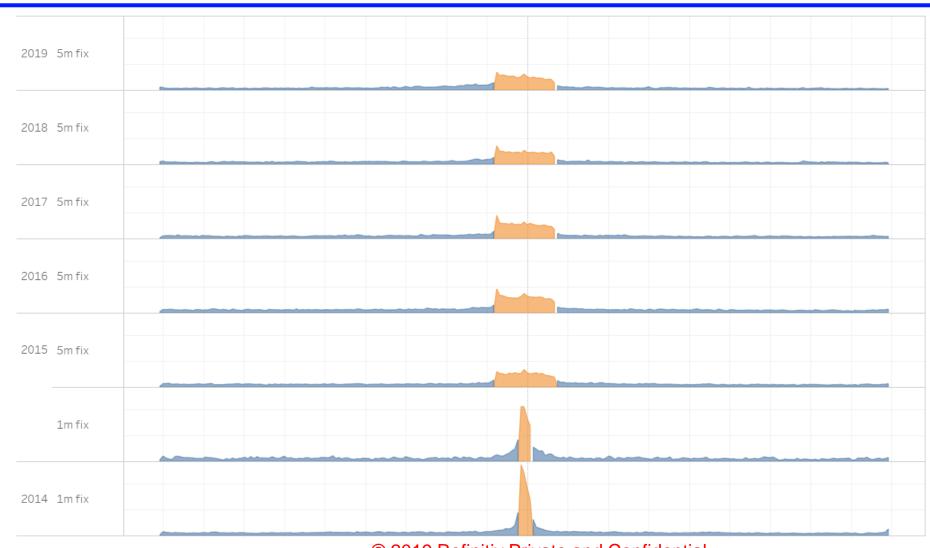
- Volumes peak during the benchmark window
- Spreads tighten during the benchmark window
- Large amounts could be executed in the benchmark window with lower market impact

Trends that have changed since the introduction of the longer window include:

Distribution of trading through the window has changed over time



British Pound volumes on Refinitiv Matching have continued to peak during the benchmark window (5 min and 1 min fixing window)

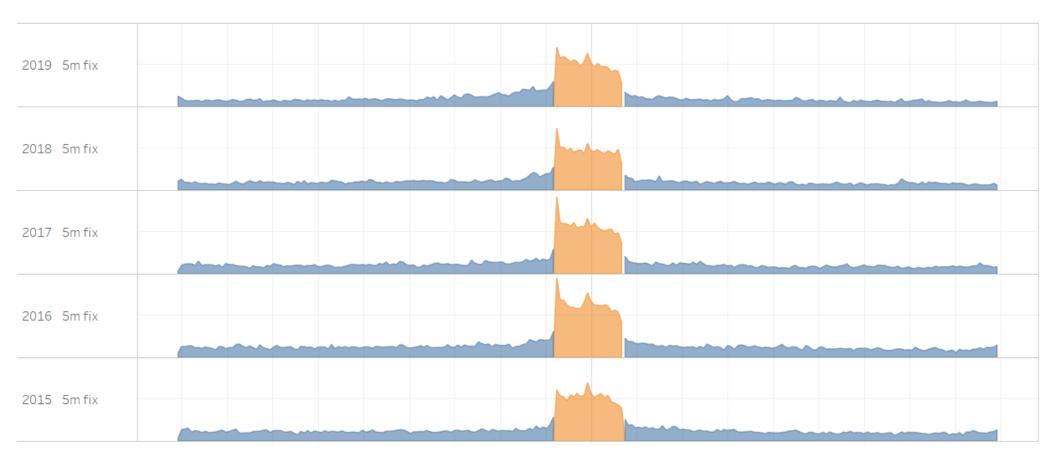


Left:

Average quantity executed on **gbp/usd** in 15s slices from 3.30pm to 4.30pm London time



British Pound volumes on Refinitiv Matching have continued to peak during the benchmark window (5 min fixing window)

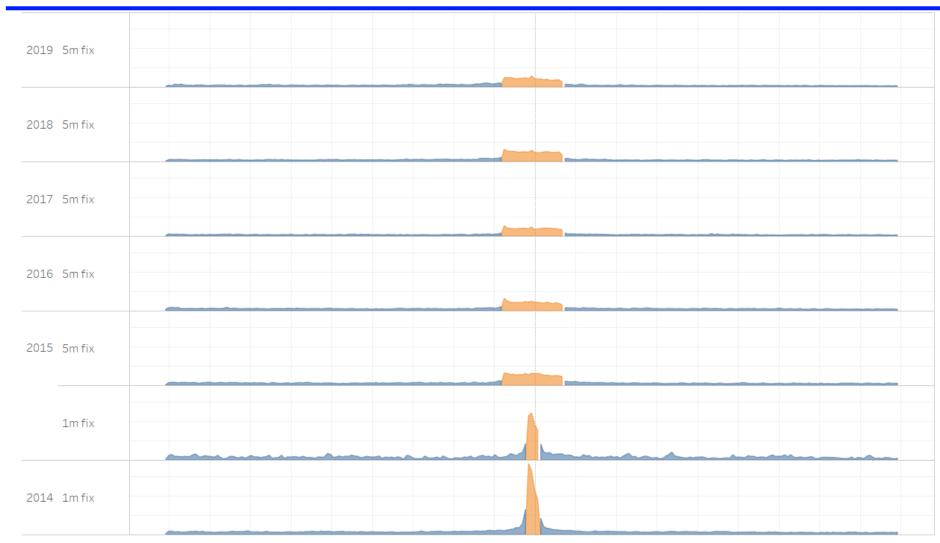


Left:

Average quantity executed on **gbp/usd** in 15s slices from 3.30pm to 4.30pm London time



Australian Dollar volumes on Refinitiv Matching have continued to peak during the benchmark window (5 min and 1 min fixing window)

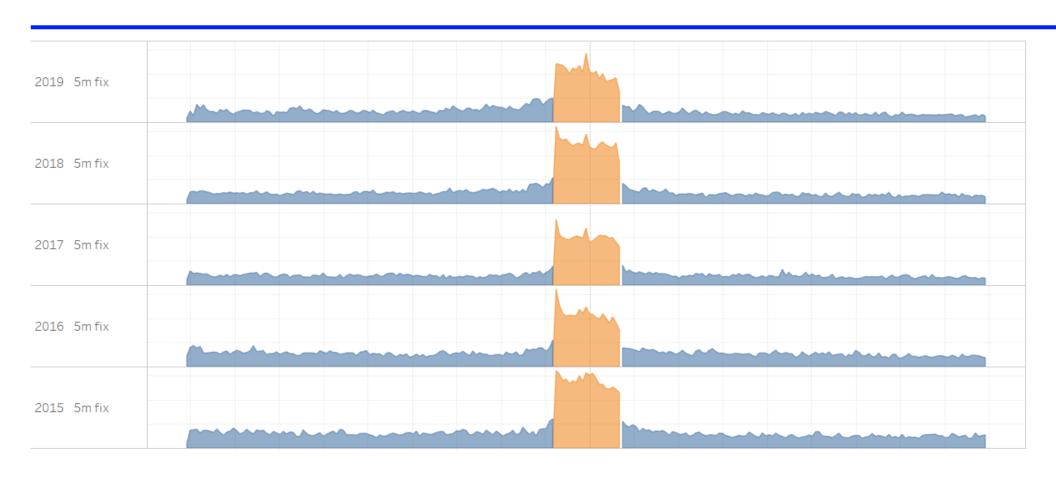


Left:

Average quantity executed on aud/usd in 15s slices from 3.30pm to 4.30pm London time



Australian Dollar volumes on Refinitiv Matching have continued to peak during the benchmark window (5 min fixing window)



Left:

Average quantity executed on aud/usd in 15s slices from 3.30pm to 4.30pm London time

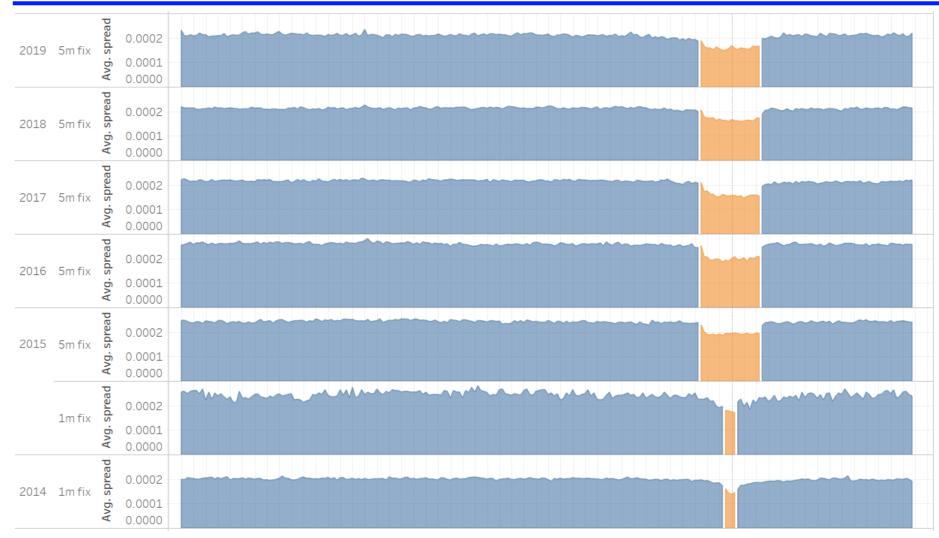


Since lengthening the fix window the distribution of volume through the benchmark window has changed





British Pound spreads on Refinitiv Matching continue to tighten during the benchmark window

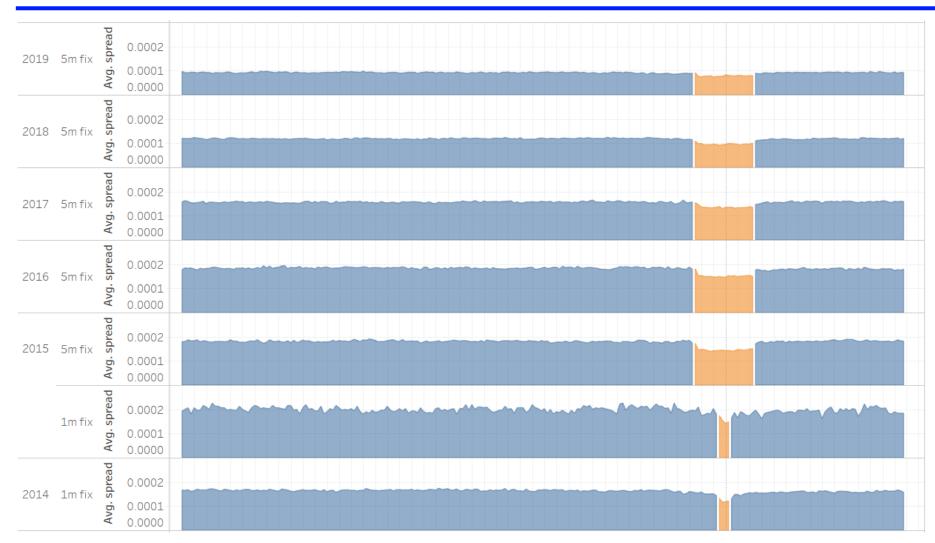


Spreads at 15s intervals from 3.15pm to 4.15pm London time on **gbp/usd**

X-axis 15s slices before and after 4pm



Australian Dollar spreads on Refinitiv Matching continue to tighten during the benchmark window

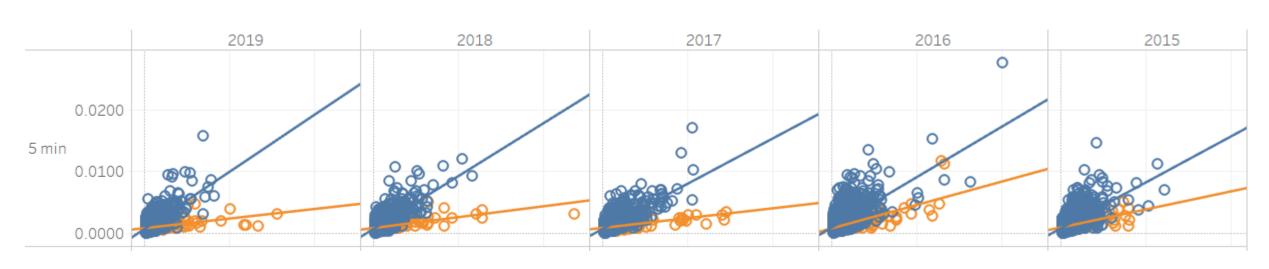


Spreads at 15s intervals from 3.15pm to 4.15pm London time on aud/usd

X-axis 15s slices before and after 4pm



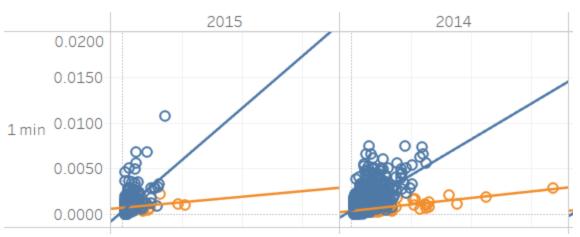
Large amounts can be executed in British Pound during the benchmark window with lower market impact



Orange: during fix

Blue: 1 or 5 minute
periods during 8am-5pm
London time where
>25mio executed and

outside fix

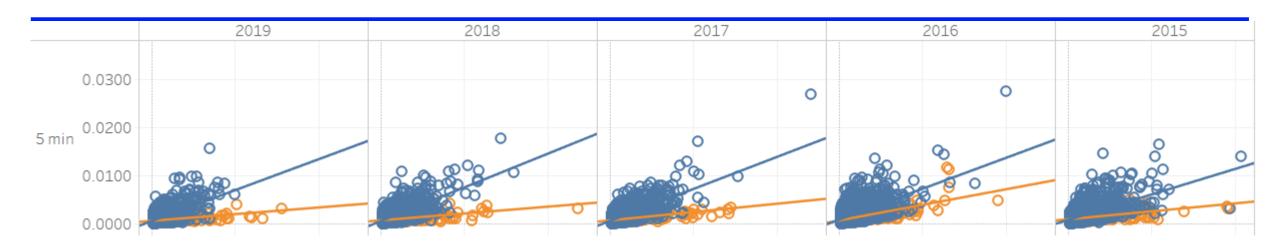


X-axis: quantities traded in each 1 min or 5min period

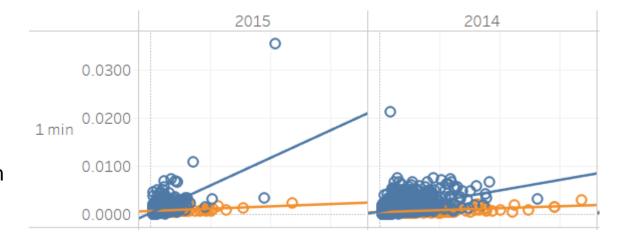
Y-axis: trading range for 1 min or 5 minute period



Large amounts can be executed in Australian Dollar during the benchmark window with lower market impact



Orange: during fix
Blue: 1 or 5 minute
periods during 8am-5pm
London time where
>25mio executed and
outside fix

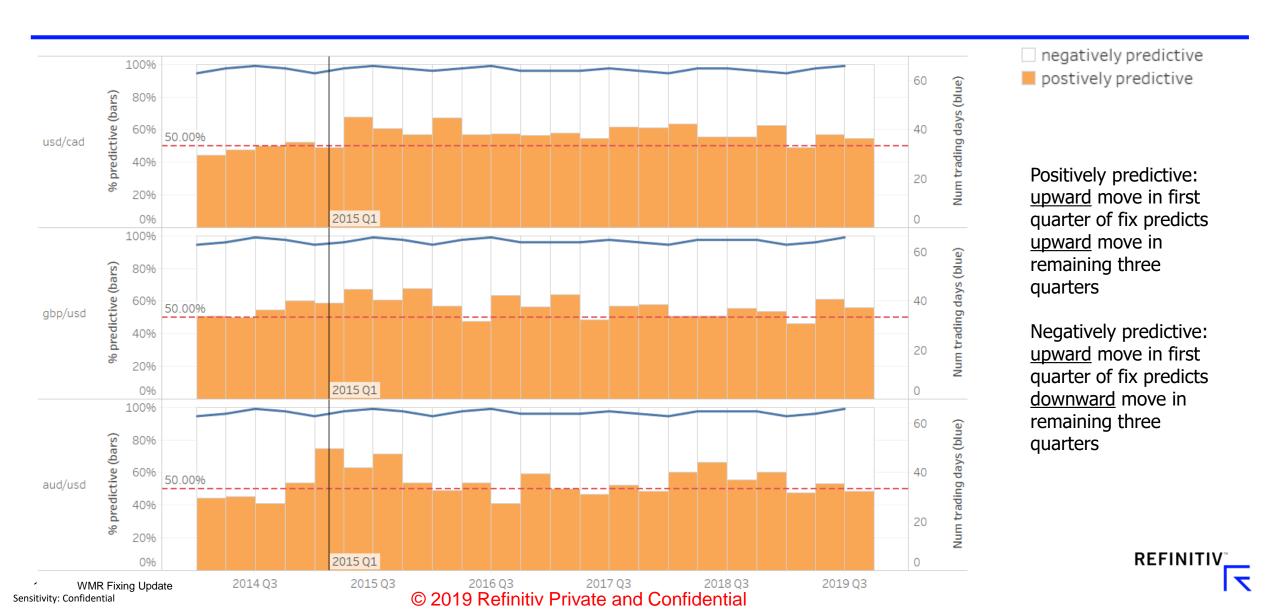


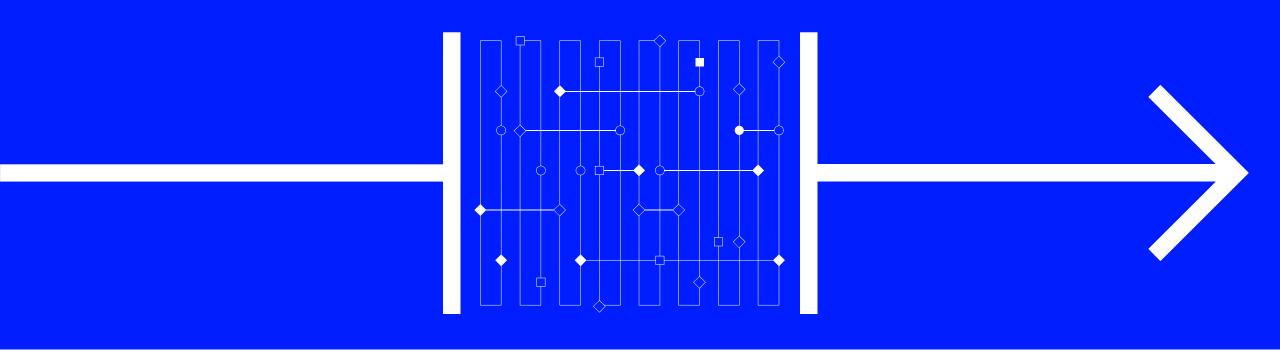
X-axis: quantities traded in each 1 min or 5min period

Y-axis: trading range for 1 min or 5 minute period



Does VWAP in the first quartile predict the final Fixing rate over the next three?





Questions?

