

T2S GRAPHICAL USER INTERFACE

BUSINESS FUNCTIONALITY

Reference:	09.04.01/2013/020336
Author:	ECB
Date:	2020-09-09
Version:	9.0
Status:	Draft
Classification:	



ta	rget T2S	T2S GRAPHICAL USER INTERFACE Business Functionality
TABL	E OF CONTENTS1	INTRODUCTION
	9	
1.1	Structure of the Document	
1.2		
2		FOR SETTLEMENT SERVICES 11
2	USER INTERFACE BUSINESS FUNCTIONS	FOR SETTLEMENT SERVICES 11
2.1	•••	
2.2		
2.3	0 0	
2.4	5	
2.5	CSDR Penalties – Business functions	
3	USER INTERFACE BUSINESS FUNCTIONS	FOR LIQUIDITY MANAGEMENT
SERV	ICES	
3.1	Immediate Liquidity Transfer Overy and Ma	intenance
3.2		
3.3	1	ash Postings
3.4		
4		FOR STATIC DATA SERVICES 37
4.1	Currency Reference Data	
4.2	Securities Reference Data	
4.3	Securities Valuation Data	
4.4	Securities CSD Link	
4.5	Party Reference Data	
4.6	Securities Account Reference Data	
4.7	Collateralisation Eligibility	
4.8	T2S Dedicated Cash Account Reference Data	
4.9	External RTGS Account Reference Data	
4.10	0 Intraday Restrictions Reference Data	
4.11	1 T2S Dedicated Cash Account – Liquidity T	ransfer Order70
4.12	2 Multiple Liquidity Providers	
4.13	3 Limits	
4.14	4 Close Links	
4.15	5 CSD Account Link	
4.16	6 Market Specific Attribute Definition	
4.17	7 Eligible Counterpart CSD	

Status: Draft

target T2S

T2S GRAPHICAL USER INTERFACE BUSINESS FUNCTIONALITY

		Desir(ESS 1 effection	
	4.18	Business Date	93
	4.19	System Entity Management	94
	4.20	Closing Day Calendar	95
	4.21	Tolerance Amount	96
	4.22	Attribute Domain Management	97
	4.23	Roles and Privileges	100
	4.24	Restriction Types	110
	4.25	Conditional Securities Delivery	116
	4.26	SWIFT BIC Directory	120
	4.27	Partial Settlement Thresholds	121
	4.28	T2S Schedule of Settlement Day	122
	4.29	Country	123
	4.30	Credit Memorandum Balance	125
	4.31	Operating Day Type	129
	4.32	Event Type	130
	4.33	Securities Subject to Cash Penalties – Business functions	132
	4.34	Security Penalty Rate – Business functions	133
	4.35	Cash Discount Penalty Rates – Business functions	133
	4.36	Euro Foreign Exchange Reference Rate – Business functions	133
	4.37	Daily Price – Business functions	134
	4.38	SME Growth Market – Business functions	135
5	U	SER INTERFACE BUSINESS FUNCTIONS FOR OPERATIONS AND SUPPORT	
SI	ERVIC	ES	135
	5.1	Four Eye Principle Management	135
	5.2	Reactivation Management	
	5.3	Revision Management	
	5.4	Service Item	
	5. 4 5.5	Billing Data	
6	U	SER INTERFACE BUSINESS FUNCTIONS FOR INFORMATION SERVICES	144
	6.1	Message Subscription	144
	6.2	Reports Management	147
7	U	SER INTERFACE BUSINESS FUNCTIONS FOR CONNECTIVITY / COMMUNICA	TION
SI		ES	
	7.1	Message Management	
	7.2	Network Services	153

Status: Draft

ta	rget T2S	T2S GRAPHICAL USER INTERFACE Business Functionality
7.3	Routing	
7.4	Inbound File	
7.5	Outbound File	
8	ANNEX A – MAPPING OF T2S QUERIES LISTED IN	UDFS AND GUI BUSINESS
FUNC	TIONS	
9	ANNEX B – TECHNICAL ANNEX	



TABLE OF FIGURES

2	Figure 2-1 Instruction Query and Maintenance user interface framework	12
3	Figure 2-2 Add Instruction user interface framework	16
4	Figure 2-3 Allegement Query user interface framework	17
5	Figure 2-4 Securities Account Positions user interface framework	19
6	Figure 2-5 Securities Account Postings user interface framework	20
7	Figure 3-1 Immediate Liquidity Transfer Instructions Query user interface framework	25
8	Figure 3-2 Add Immediate Liquidity Transfer user interface framework	27
9	Figure 3-3 Cash Balances Query user interface framework	28
10	Figure 3-4 Cash Postings Query User interface framework	28
11	Figure 3-5 Cash Forecast Query user interface framework	30
12	Figure 3-6 Overall Liquidity Query user interface framework	31
13 14	Figure 3-7 Total Current Collateral Value Query (per T2S dedicated cash account) user interface framew	
14 15 16	Figure 3-8 Total Current Collateral Value Query (per T2S dedicated cash account and security) user inter framework	face
17	Figure 3-9 Current Collateral Value Query of Security (per securities account) user interface framework .	32
18	Figure 3-10 Outstanding Auto/Client Collateralisation Query user interface framework	33
19	Figure 4-1 Currency Query user interface framework	38
20	Figure 4-2 Securities Query and Maintenance user interface framework	40
21	Figure 4-3 Add Security user interface framework	40
22	Figure 4-4 Securities Valuation Query and Maintenance user interface framework	43
23	Figure 4-5 Add Securities Valuation user interface framework	43
24	Figure 4-6 Securities CSD Link Query and Maintenance user interface framework	46
25	Figure 4-7 Add Securities Valuation user interface framework	46
26	Figure 4-8 Party Query and Maintenance user interface framework	48
27	Figure 4-9 Add Party user interface framework	49
28	Figure 4-10 Securities Account Query and Maintenance user interface framework	52
29	Figure 4-11 Add Securities Account user interface framework	52
30	Figure 4-12 T2S dedicated cash account(s) linked to a Securities Account and Party user interface framew	vork
31		53

	T2S GRAPHICAL USER INTEL BUSINESS FUNCTION	
1	Figure 4-13 Collateralisation Eligibility Query and Maintenance user interface framework	
2	Figure 4-14 Add Collateralisation Eligibility user interface framework	57
3	Figure 4-15 T2S Dedicated Cash Account Query and Maintenance user interface framework	59
4	Figure 4-16 Add T2S Dedicated Cash Account user interface framework	60
5	Figure 4-17 Securities Account(s) or Party(ies) linked to a T2S Dedicated Cash Accounts user in	erface
6	framework	60
7	Figure 4-18 External RTGS Account Query and Maintenance user interface framework	64
8	Figure 4-19 Add External RTGS Account user interface framework	64
9	Figure 4-20 Intraday Restrictions Query and Maintenance user interface framework	67
10	Figure 4-21 Add Intraday Restriction user interface framework	68
11	Figure 4-22 Liquidity Transfer Order Query and Maintenance user interface framework	71
12	Figure 4-23 Add Liquidity Transfer Order user interface framework	71
13	Figure 4-24 Total Amount of Predefined and Standing Liquidity Transfer Order user interface framework	rk. 72
14	Figure 4-25 Liquidity Transfer Order Link Set Query and Maintenance user interface framework	75
15	Figure 4-26 Add Liquidity Transfer Order Link Set user interface framework	76
16	Figure 4-27 Limits Query and Maintenance user interface framework	79
17	Figure 4-28 Add Limit user interface framework	79
18	Figure 4-29 Limit Utilisation Query user interface framework	79
19	Figure 4-30 Limit Utilisation Journal Query user interface framework	80
20	Figure 4-31 Close Links Query and Maintenance user interface framework	83
21	Figure 4-32 Add Close Links user interface framework	83
22	Figure 4-33 CSD Account Link Query and Maintenance user interface framework	85
23	Figure 4-34 Add CSD Account Link user interface framework	86
24	Figure 4-35 Market Specific Attribute Definition Query and Maintenance user interface framework	88
25	Figure 4-36 Add Market Specific Attribute Definition user interface framework	88
26	Figure 4-37 Eligible Counterpart CSD Query and Maintenance user interface framework	91
27	Figure 4-38 Add Eligible Counterpart CSD user interface framework	91
28	Figure 4-39 Business Date Query user interface framework	93
29	Figure 4-40 System Entity Query and Maintenance user interface framework	94
30	Figure 4-41 Closing Day Calendar Query and Maintenance user interface framework	95
31	Figure 4-42 Tolerance Amount Query and Maintenance user interface framework	96
32	Figure 4-43 Attribute Domain Query and Maintenance user interface framework	98

	T2S GRAPHICAL USER BUSINESS FUNC	
1	Figure 4-44 Add Attribute Domain user interface framework	
2	Figure 4-45 Privilege Query and Maintenance user interface framework	101
3	Figure 4-47 Secured Data Group Query and Maintenance user interface framework	101
4	Figure 4-48 Add Secured Data Group user interface framework	102
5	Figure 4-49 Roles Query and Maintenance user interface framework	102
6	Figure 4-50 Add Role user interface framework	102
7	Figure 4-51 T2S System User Query and Maintenance user interface framework	103
8	Figure 4-52 T2S System User Roles Query user interface framework	103
9	Figure 4-53 Add T2S System User interface framework	104
10	Figure 4-54 Restriction Type Query and Maintenance user interface framework	111
11	Figure 4-55 Add Restriction Type user interface framework	112
12	Figure 4-56 CoSD Query and Maintenance user interface framework	117
13	Figure 4-57 Add CoSD user interface framework	117
14	Figure 4-58 SWIFT BIC Query user interface framework	120
15	Figure 4-59 Partial Settlement Threshold Query user interface framework	121
16	Figure 4-60 T2S Schedule of Settlement Day Query user interface framework	123
17	Figure 4-61 Country Query user interface framework	124
18	Figure 4-62 Credit Memorandum Balance Query and Maintenance user interface framework	126
19	Figure 4-63 Add Credit Memorandum Balance user interface framework	126
20	Figure 4-64 Operating Day Type user interface framework	129
21	Figure 4-65 Event Type Query user interface framework	131
22	Figure 5-1 Four-eye Principle Query and Maintenance user interface framework	136
23	Figure 5-2 Reactivation Management user interface framework	138
24	Figure 5-3 Revision Management user interface framework	140
25	Figure 5-4 Service Item user interface framework	141
26	Figure 5-5 Billing Data Query user interface framework	143
27	Figure 6-1 Message Subscription Query and Maintenance user interface framework	145
28	Figure 6-2 Add Message Subscription user interface framework	145
29	Figure 6-3 Report Configuration Query and Maintenance user interface framework	148
30	Figure 6-4 Add Report Configuration user interface framework	148
31	Figure 6-5 Generated Reports Query user interface framework	149
32	Figure 7-1 Message Query and Maintenance user interface framework	152

	tess TARGET = SECURITIES	T2S GRAPHICAL USER INTERFACE BUSINESS FUNCTIONALITY
1	Figure 7-2 Network Services Query user interface framework	
2	Figure 7-3 Routing Query and Maintenance user interface framework	
3	Figure 7-4 Add routing user interface framework	
4	Figure 7-5 Inbound File Query user interface framework	
5	Figure 7-6 Outbound File Query user interface framework	



1 1 INTRODUCTION

The objective of this document is to define the holistic set of business functions available in the U2A mode (via the graphical user interface). This document forms the basis for the design and implementation of actual screens.

The scope of this document is to provide a list business functions expected for the T2S Graphical User Interface and provide a brief description covering the purpose and key features of the business functions. It also depicts the framework applicable for each business object. This framework describes a logical association of the business functions. The framework diagrams in this document do not depict certain access functions that are purely of technical nature like returning to the previous function or exit from a function.

10 The business functions listed in this document may have either one-to-one or one-to-many or many-to-one

11 mapping with the actual screens. This document does not cover the implementation details of the screens like 12 field details, layout and the business validations or pre-empt the design of screens.

13 This section provides a non-exhaustive list of the main principles for the T2S graphical user interface.

14 • Neutrality

T2S GUI design should not be specific to a country or financial institution and reflect the features of a pan European system

17 • Clarity and Ease of Navigation

18 The T2S GUI should be visually, conceptually and linguistically clear by having a clear and simple access of

19 functions which easily allows the identification of different areas

20 Comprehensibility

The T2S GUI design should enable the users to easily understand and learn the system. A user is able to know:

- What to do,
- What to look at,
- 25 When, where and how to do it;
- 26 The T2S GUI design for the flow of actions, responses, visual preparations and information should be such

27 that is easy to recollect and place in context.

28 Consistency

29 There should be an agreed upon styling and layout guide to ensure the identical implementation of common 30 functions

31 • Security Aspects

Version: 2.1

Page 9 of 171

1 The user authentication should be required only once while establishing a connection to T2S and will be 2 valid through the running session. The user does not need to log in more than once during a single session;

3 The access rights assigned to a user determine which functions the user can execute and the data the user can4 see and maintain.

5 • Support

6 The T2S GUI design should have a dedicated help section (e.g. including FAQs) for each user interface

7 This section describes the application of four-eye and two-eye principle in the context of T2S GUI. T2S 8 supports a dual authorisation concept (Four-Eyes Principle) during add, update, cancel or delete operation on 9 a business object online through the GUI (U2A communication mode). During the process of granting a 10 privilege, the administrator has the ability to specify whether the grantee of the privilege is allowed to use the 11 function associated to the privilege according to two eyes or four eyes principle.

For privileges or operations that require a two-eye principle approach, the respective business function (associated with the privilege) must request the user to confirm the add, update, cancel or delete operation in a two-step process.

- In the first step, the user triggers the change (i.e. presses the delete button or changes/enters all necessary values)
- In the second step, the user must confirm the triggered action, i.e. the add, update, cancel or delete operation, resulting in the successful processing of the operation in T2S. If the user does not confirm the operation (first step), then the function returns to the first step
- For privileges or operations that require four-eye principle approach, the two steps described above are distributed between the two users. The first user completes the first step only. The approval request for add, update, cancel or delete operation is then pending authorisation by a second user. The second user completes the second step described above by either accept or revoke the approval request.
- The business function also allows the second user to copy an approved or revoked request, modify the details and submit a new approval request that will require authorisation from a different user (i.e. it may be the first user or any other but the second user having the necessary privileges) to guarantee the four-eye principle.
- 27 Digital Signature: Non-repudiation of origin

In order to meet the general requirement of a very high level of security, a digital signature function for a set of sensitive U2A instructions should be implemented. The user will be asked to enter a PIN code for the purpose of signing whenever an instruction of this set is initiated. With the entry of the PIN, T2S attaches a digital signature to the instruction submitted by the T2S Actor. Non-repudiation of origin (NRO) provides the recipient (T2S) with the evidence for NRO which ensures that the originator (T2S Actor) will not be able to deny having sent the U2A instruction. The evidence of origin is generated by the originator and held by the recipient.

28



1 This document defines the complete set of business functions available in U2A mode and does not describe

- 2 the relationship between the T2S roles and privileges to access these functions. Users can access a subset of
- 3 the U2A business functions described depending upon their roles and privileges (T2S.14.060, T2S.14.259
- 4 and T2S.14.525). CSDs and NCBs are granted access to the GUI by the T2S operator (T2S.14.030).
- 5 Customers of CSDs and NCBs are granted access rights by their contractual partner (CSD or NCB).

6 1.1 Structure of the Document

- 7 Section 1 (Introduction) gives an Introduction to the document.
- 8 Section 2 User Interface Business Functions for Settlement Services (SESE)
- 9 Section 3 User Interface Business Functions for Liquidity Management Services (LMSE)
- 10 Section 4 User Interface Business Functions for Static Data Services (SDSE)
- 11 Section 5 User Interface Business Functions for Operations and Support Services (OSSE)
- 12 Section 6 User Interface Business Functions for Information Services (INSE)
- 13 Section 7 User Interface Business Functions for Connectivity and Communication Services (CCSE)

14 **1.2 References**

- 15 T2S User Requirements Document Version 9.0
- 16 General Functional Specifications Version 6.0

17 2 USER INTERFACE BUSINESS FUNCTIONS FOR 18 SETTLEMENT SERVICES

19 This section describes the business functions of the user interface to support the settlement services in T2S.

20 2.1 Instruction Query and Maintenance

21 The user interface requirements in this section specify the functions and their association framework that

T2S must provide for query and maintenance of securities-related instructions. In this context, securities-

- 23 related instructions are:
- settlement instructions;
- 25 amendment instructions;
- 26 status maintenance instruction;
- 27 intra-position and intra balance movement instructions (settlement restrictions).
- The purpose of this user interface is to provide the business user with the capability to search for a specific instruction or set of instructions based on a predefined set of criteria. This user interface also allows the

Version: 2.1

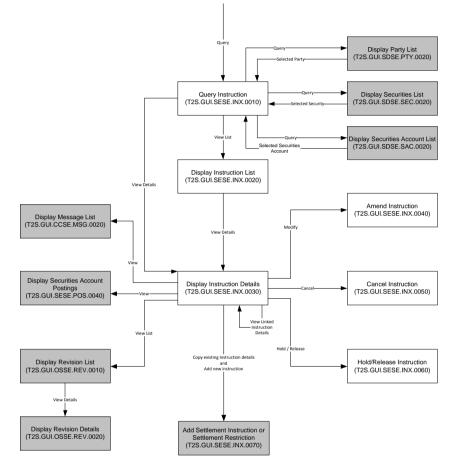


T2S GRAPHICAL USER INTERFACE BUSINESS FUNCTIONALITY

business user to amend instructions or to execute a maintenance operation on the status of an instruction,

2 which includes the cancellation of an instruction and changing the hold and release status of an instruction.

3 **2.1.1 User Interface Framework**



4

5 Figure 2-1 Instruction Query and Maintenance user interface framework

6 2.1.2 Business Functions

7 2.1.2.1 Query Instruction

Function Name	Query Instruction
Function Reference ID	T2S.GUI.SESE.INX.0010
User Requirement Reference ID	T2S.14.261, T2S.14.262, T2S.14.263, T2S.14.264, T2S.14.271, T2S.14.272, T2S.14.275, T2S.14.277,

8 The *Query Instruction* function shall provide the facility to query all types of securities-related instructions.

9 It must allow the user to specify the type of instruction query that T2S is to execute. Valid types of 10 instruction queries are:

Version: 2.1

+	
	0
TARGET	SECURITIES

- 1 settlement instruction query;
- 2 settlement instruction current status query;
- 3 and settlement instruction status audit trail query;
- 4 The function must update the selection criteria, available to user, depending of the type of query that the user
- 5 selected. It must require the user to select if T2S is to execute the query for
- 6 settlement instructions
- 7 intra-position or intra-balance movements (settlement restrictions)
- 8 amendment instructions;
- 9 hold/release instructions
- 10 and cancellation instructions
- 11 This function must allow the user to query static data and lists of valid value for all other search criteria (e.g.
- status codes, issuance country, priority). It must perform validations on the entered static data criteria and
- 13 other selection criteria to ensure that the user has input valid values.

14 2.1.2.2 Display Instruction List

Function Name	Display Instruction List
Function Reference ID	T2S.GUI.SESE.INX.0020
User Requirement Reference ID	T2S.14.261, T2S.14.271 and T2S.14.275

The *Display Instruction List* function shall display the set of instructions that fulfil the selection criteria, specified by the user in the *Query Instruction* function. The type of instruction will determine the query attributes, which the function is to display. A query on maintenance instructions (amendment instructions,

- 18 hold/release instructions, or cancellation instructions) will require the function to display different attributes
- 19 in the results list than a query on a settlement instruction. The function shall allow the user to select an
- 20 instruction from the results set and to display the details of the instruction. If the query only returns one valid
- 21 instruction, then it automatically displays the result on the *Display Instruction Details* function.

22 2.1.2.3 Display Instruction Details

Function Name	Display Instruction Details
Function Reference ID	T2S.GUI.SESE.INX.0030
User Requirement Reference ID	T2S.14.261, T2S.14.271 , T2S.14.275, T2S.14.281, T2S.14.282

23 This Display Instruction Details function shall display the details of

- 24 settlement instructions
- 25 intra-position or intra-balance movements (settlement restrictions)
- 26 amendment instructions;

Version: 2.1

-

1 • hold/release instructions.

2 cancellation instructions

The attributes that the function is to display will be dependent on the type of instruction and include all attributes of the instruction. This function displays details of instruction attributes, status audit trail, linked

5 instructions, conditions for conditional securities delivery, etc.

6 The function must display the details of links to other instructions by providing such information as type of

7 linkage and references of the instructions linked to a currently displayed settlement instruction. If the user

8 selects a specific linked instruction, the function returns details of the linked instruction (please refer to the

9 figure 1 for the reflexive link for this *Display Instruction Details* function. The function must not support this

10 reflexive link when it displays the linked instruction, as this could result in an infinite nesting.

11 This function must allow the user to branch into additional functions of the user interface, depending on the

- 12 type of instruction, the access rights of the user and the status of the instruction:
- 13 amending the instruction;
- 14 holding or releasing the instruction;
- 15 cancelling the instruction;
- 16 accessing the revision history of the instruction;
- 17 copy an existing instruction, modify attribute values and add a new instruction;
- 18 and displaying the underlying messages of the instruction, both incoming and outgoing;

19 2.1.2.4 Amend Instruction

Function Name	Amend Instruction
Function Reference ID	T2S.GUI.SESE.INX.0040
User Requirement Reference ID	T2S.12.250 (Access to the information and control tool)

The *Amend Instruction* function shall provide the facility to edit details of settlement instructions and intraposition / intra-balance movements, depending on the status of the instruction, such as the update of processing indicators. The user must be able to access this function by executing an amend option on the *Display Instruction Detail* function. The access of the amendment option must result in the creation and display of a pre-populated amendment instruction based on the content of underlying settlement instruction or intra-position / intra-balance movement.

26 2.1.2.5 Cancel Instruction

Function Name	Cancel Instruction
Function Reference ID	T2S.GUI.SESE.INX.0050
User Requirement Reference ID	T2S.12.250 (Access to the information and control tool)

Version: 2.1



- 1 The Cancel Instruction function shall provide the facility to cancel pending settlement instructions and intra-
- 2 position / intra-balance movements. The user must be able to access this function by executing a cancel
- 3 option on the *Display Instruction Detail* function. The access to the cancel option must result in the creation
- 4 and display of a pre-populated cancellation instruction, based on the content of underlying settlement
- 5 instruction or intra-position / intra-balance movement.

6 2.1.2.6 Hold/Release Instruction

Function Name	Hold/Release Instruction
Function Reference ID	T2S.GUI.SESE.INX.0060
User Requirement Reference ID	T2S.12.250 (Access to the information and control tool)

- 7 The *Hold/Release Instruction* function shall provide the facility to hold, release or partially release pending
- 8 settlement instructions. The user must be able to access this function by executing a hold/release option on
 9 the *Display Instruction Detail* function. The function must differentiate between
- 10 release for conditional securities delivery;
- 11 a party hold and release,
- 12 a CSD hold and release,
- 13 and a CSD validation release.
- 14 The access to the hold and release option must result in the creation and display of a pre-populated hold and
- 15 release instruction, based on the content of underlying settlement instruction and the type of hold and release.

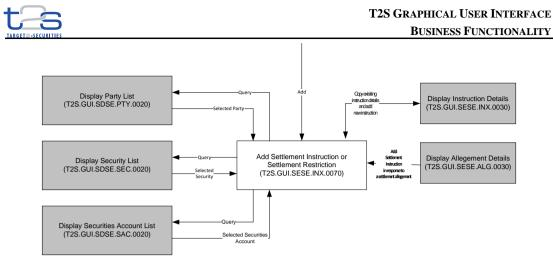
16 2.2 Add Instruction

17 2.2.1 Description

- 18 The user interface requirements in this section specify the functions and their association framework that
- 19 T2S must provide to input new securities settlement instructions and intra-position / intra-balance movement
- 20 instructions.

21 **2.2.2 User Interface Framework**

22



2 Figure 2-2 Add Instruction user interface framework

3 2.2.3 Business Functions

4 2.2.3.1 Add Settlement Instruction or Settlement Restriction

Function Name	Add Settlement Instruction or Settlement Restriction
Function Reference ID	T2S.GUI.SESE.INX.0070
User Requirement Reference ID	T2S.12.250 (Access to the information and control tool)

5 The *Add Settlement Instruction or Settlement Restriction* function shall provide the user with the facility to 6 create securities-related settlement instruction and intra-position / intra-balance movements. This function 7 can be accessed from the (i) *Display Allegement Details* function to allow the users to respond to a 8 settlement allegement and (ii) *Display Instruction Details* function to allow users to copy an existing 9 instruction, modify attribute values and add a new instruction. The access of *Add Settlement Instruction*

10 function from *Display Allegement Details* function is only available for addition of settlement instructions 11 and not settlement restrictions.

It must allow the user to input values for mandatory and optional attributes for creation of an aforementioned type of instruction. The function must support the full scope of attributes for such instruction, according to ISO 20022. This function must allow the user to query static data (e.g., party, securities, securities account) and lists of valid value for all other instruction attributes (e.g. instruction types, transaction codes, processing attributes, etc.). It must perform validations on the entered data to ensure that the user has input valid values and consistent data. This function also must allow access to other functions for querying and selecting party, security and security account required for arration of instructions.

18 security and security account required for creation of instructions.

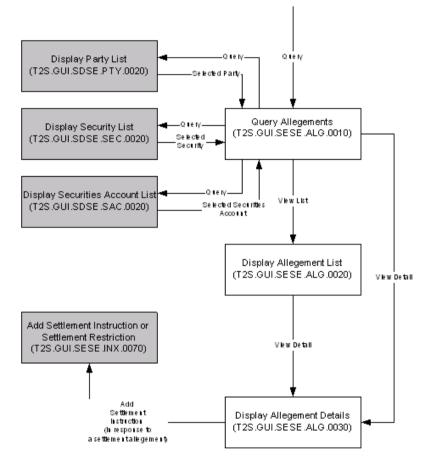


1 2.3 Allegement Query

2 2.3.1 Description

- 3 The user interface requirements in this section specify the functions and their association framework that
- 4 T2S must provide for query of allegements.

5 2.3.2 User Interface Framework



6

7 Figure 2-3 Allegement Query user interface framework

8 2.3.3 Business Functions

9 2.3.3.1 Query Allegements

Function Name	Query Allegements
Function Reference ID	T2S.GUI.SESE.ALG.0010
User Requirement Reference ID	T2S.12.250 (Access to the information and control tool)

Version: 2.1

Page 17 of 171



1 The *Query Allegements* function shall provide the facility to query allegements received by a T2S party for

- 2 its securities accounts. This dialog must allow the user to query static data (e.g., parties, securities, securities
- 3 account) and lists of valid value for all other search criteria (e.g. status codes, issuance country, priority). It
- 4 must perform validations on the entered static data criteria and other selection criteria to ensure that the user
- 5 has input valid values.

6 2.3.3.2 Display Allegement List

Function Name	Display Allegement List
Function Reference ID	T2S.GUI.SESE.ALG.0020
User Requirement Reference ID	T2S.12.250 (Access to the information and control tool)

7 The Display Allegement List function shall display the set of allegements that fulfil the selection criteria,

8 specified by the user in the *Query Allegement* function. The function shall allow the user to select an

9 allegement from the results set and to display the details of the allegement. If the query only returns one

10 valid allegement, then it automatically displays the result on the *Display Allegement Details* function.

11 2.3.3.3 Display Allegement Details

Function Name	Display Allegement Details
Function Reference ID	T2S.GUI.SESE. ALG.0030
User Requirement Reference ID	T2S.12.250 (Access to the information and control tool)

This *Display Allegement Details* function shall display the details of settlement allegements. This business function also returns information about the status of settlement allegements. The status of settlement allegement helps the user to understand if a settlement allegement is pending, cancelled (i.e., cancellation of a settlement allegement will happen when the counterparty cancels its unmatched settlement instruction) or removed (i.e., removal of settlement allegement will happen when the settlement instruction related to the settlement allegement has matched).

This function must allow the user to branch into *Add Settlement Instruction* function for adding a settlement instruction in response to a settlement allegement, depending on the access rights of the user. Since settlement allegements are relevant only for settlement instructions, this function does not allow access to *Add Settlement Instruction / Settlement Restriction* function for addition of settlement restriction.

22 **2.4 Securities Account Positions and Postings**

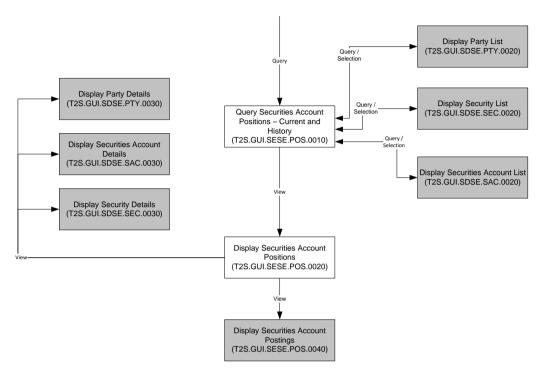
23 2.4.1 Description

The user interface requirements in this section specify the functions and their association framework that T2S must provide for query of securities account positions and postings.



2.4.2 User Interface Framework



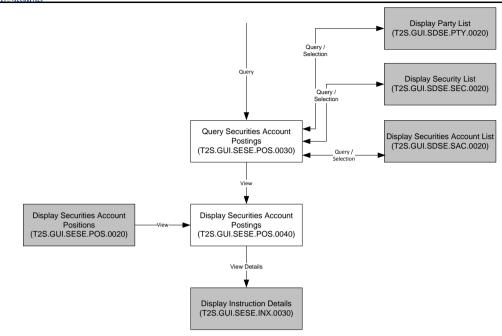


3

4 Figure 2-4 Securities Account Positions user interface framework

5





- 1
- 2 Figure 2-5 Securities Account Postings user interface framework

3 2.4.3 Business Functions

4 2.4.3.1 Query Securities Account Positions – Current and History

Function Name	Query Securities Account Positions - Current and History
Function Reference ID	T2S.GUI.SESE.POS.0010
User Requirement Reference ID	T2S.14.070, T2S.14.090, T2S.14.100, T2S.14.110, T2S.14.120, T2S.14.130, T2S.14.140, T2S.14.145, T2S.14.150, T2S.14.160, T2S.14.170, T2S.14.190, T2S.14.200, T2S.14.210, T2S.14.215, T2S.14.220

5 The Query Securities Account Positions – Current and History function shall provide the facility to query the

securities holdings in a specific or all the securities accounts held by a T2S Party or CSD. Valid types of
 securities positions query are

- 8 current positions query;
- 9 and history positions query
- o end of day positions on a specific date (either prior to the current date or equals current date and
 as of a specific time)
- o end of day positions for all the settlement periods between a range of dates (from- and to- dates
 and a specific time),
- 14 The function must update the selection criteria, available to user, depending of the type of query that the user
- 15 selected. This UI allows the users to query securities positions for all types of security accounts limited by
- 16 their access rights. This function must allow the user to query static data (e.g., CSD / system entity, party,



1 securities accounts, security) and lists of valid value for all other search criteria (e.g. issuance country,

2 position types). It must perform validations on the entered static data criteria and other selection criteria to

3 ensure that the user has input valid values.

4 2.4.3.2 Display Securities Account Positions

Function Name	Display Securities Account Positions
Function Reference ID	T2S.GUI.SESE.POS.0020
User Requirement Reference ID	T2S.14.230, T2S.14.240, T2S.14.250

5 The Display Securities Account Positions function shall display the securities positions held in securities

6 account(s) that fulfil the selection criteria, specified by the user in the Query Securities Account Positions -

7 *Current and History* function.

8 For query of history positions, the function always displays positions held at the end of each settlement

period occurring during the specified timeframe. The generic information displayed by this function for both
 the current and history positions query consists of the security code, restriction type, quantity of securities

11 (per restriction type and the respective restriction references in case of blocked and reserved securities

12 positions), available securities and total securities in an account.

13 The function shall allow the user to select a securities position from the results set and to display the details

14 of the postings.

15 This function must allow the user to branch into additional functions of the user interface for displaying party

16 details; securities account details and security reference data.

17 2.4.3.3 Query Securities Account Postings

Function Name	Query Securities Account Postings
Function Reference ID	T2S.GUI.SESE.POS.0030
User Requirement Reference ID	T2S.12.250 (Access to the information and control tool)

18 The *Query Securities Account Postings* function shall provide the facility to query the postings for a specific

19 security or all the securities held in a securities account. The user can query securities positions either

- 20 prior to the current date;
- 21 or equals current date and as of a specific time
- 22 or range of dates (from- and to- dates),

23 The function allows the users to query securities postings for all types of security accounts. This function

24 must allow the user to query static data (e.g., CSD / system entity, party, securities accounts, security) and

25 lists of valid value for all other search criteria (e.g. restriction types). It must perform validations on the

26 entered static data criteria and other selection criteria to ensure that the user has input valid values.



2.4.3.4 Display Securities Account Postings 1

Function Name	Display Securities Account Postings
Function Reference ID	T2S.GUI.SESE.POS.0040
User Requirement Reference ID	T2S.12.250 (Access to the information and control tool)

The Display Securities Account Postings function shall display postings for a specific security held in 2

3 securities account(s) that fulfil the selection criteria, specified by the user in the Query Securities Account 4

- Postings function.
- 5 The function displays all the securities postings in a chronological order. For each securities posting, the
- 6 non-exhaustive list of attributes displayed are the security code, instruction reference numbers, restriction
- 7 reference numbers in case of settlement restrictions, debit/credit indicator, counterparty securities account,
- 8 type of settlement (free or versus payment), and securities transaction type.

9 This function must allow the user to branch into additional functions of the user interface for displaying the 10 instruction details

2.5 CSDR Penalties – Business functions 11

2.5.1 Query penalty 12

The Query Penalty function shall provide the facility to query CSDR penalties computed by T2S. This 13 14 function must allow the user to query static data penalties where the search criteria comprise attributes of the 15 penalty (such as penalty ID, underlying instruction, ISIN, date)-and lists of valid value for all other search eriteria. It must perform validations on the entered static data criteria and other selection criteria to ensure 16 17 that the user has input valid values.

2.5.2 Display penalties list 18

19 The Display Penalties List function shall display the set of CSDR penalties that fulfil the selection criteria, specified by the user in the Query Penalty function. The function shall display the key attributes of CSDR 20 21 penalties.

22 2.5.3 Display penalty details

23 The Display Penalty Details function shall display all the attributes of a CSDR penalty stored in different 24 classes of information (listed below)

- 25 General details Amount and status 26 27 Calculation details
 - 28 Related settlement instruction

Version: 2.1

Status: Final

Comment [OL1]: Improved descript of the query

Comment [OL2]: Already included i the previous bullet point 'General detail

ta	
TARGET -SECURITIES	

Comment [OL3]: Align with query

Comment [OL4]: idem

Comment [OL5]: idem

description

- 1 The function must allow the user to branch into additional functions of the user interface for
- 2 removing, re-allocating or switching the penalty;
- 3 accessing the full details of the related settlement instruction;
- 4 and accessing the revision history of the penalty
- 5 2.5.4 Remove penalty
- 6 The *Remove Penalty* function allows entering relevant information to remove the penalty (i.e. the individual
- 7 Id of the penalty, a drop-down menu to select the reason code and also a text box to insert a description text).
- 8 It must perform validations on the entered static data criteria and other selection criteria to ensure that the
- 9 user has input valid values.

10 2.5.5 Re-allocate penalty

- 11 The *Re-allocate Penalty* function allows entering the relevant information, to re-allocate a CSDR penalty
- 12 from one party to another. It must perform validations on the entered-static data criteria and other selection
- 13 criteria to ensure that the user has input valid values.

14 2.5.6 Switch penalty

- 15 The Switch Penalty function allows to show the relevant information (i.e. the individual Id of the penalty and
- 16 a free text box to insert a description text) and switch a CSDR penalty. It must perform validations on the
- 17 entered static data criteria and other selection criteria to ensure that the user has input valid values.

18 2.5.7 View monthly net amounts of penalties

The *View Monthly Net Amounts of Penalties* function allows to search for monthly net amounts for the penalties computed by T2S for the business days of a previous month, for a given T2S Party and counterpart(s). This function must allow the user to query static data (e.g., month, currency, party BIC) and lists of valid value for all other search criteria.

²³ 3 USER INTERFACE BUSINESS FUNCTIONS FOR LIQUIDITY ²⁴ MANAGEMENT SERVICES

This section describes the business functions of the user interface to support the liquidity management services in T2S.



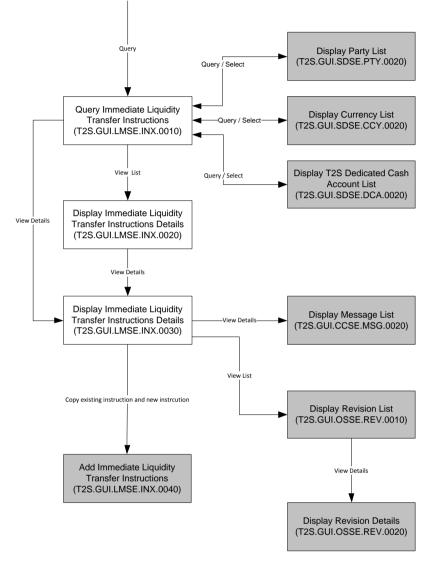
1 3.1 Immediate Liquidity Transfer Query and Maintenance

2 3.1.1 Description

- 3 The user interface requirements in this section specify the functions and their association framework that
- 4 T2S must provide for the query and maintenance of immediate liquidity transfers. In this context, liquidity-5 related instructions are:
- 6 Immediate liquidity transfer that includes
- 7 o inbound liquidity transfers (RTGS to T2S);
- 8 o outbound liquidity transfers (T2S to RTGS);
- 9 o internal liquidity transfers (within T2S);
- o and internally generated immediate liquidity transfers based on the pre-defined and standing
 liquidity transfer orders.
- 12 The purpose of this function is to provide the business user with the capability to search for a specific
- 13 instruction or set of instructions based on a predefined set of criteria. This function also allows the business
- 14 user to query on the status and other details of one or more liquidity transfer instructions.



1 3.1.2 User Interface Framework



2

3 Figure 3-1 Immediate Liquidity Transfer Instructions Query user interface framework

4 3.1.3 Business Functions

5 **3.1.3.1** Query Immediate Liquidity Transfers Instructions

Function Name	Query Immediate Liquidity Transfer Instructions
Function Reference ID	T2S.GUI.LMSE.INX.0010
User Requirement Reference ID	T2S.14.940



1 The Query Immediate Liquidity Transfer Instructions function shall provide the facility to query all types of

2 immediate liquidity transfers. This function must allow the user to query static data (e.g., T2S Party,

3 currency and T2S dedicated cash account) and lists of valid values for all other search criteria. It must

4 perform validations on the entered static data criteria and other selection criteria to ensure that the user has

5 input valid values.

6 **3.1.3.2** Display Immediate Liquidity Transfer Instructions List

Function Name	Display Immediate Liquidity Transfer Instructions List
Function Reference ID	T2S.GUI.LMSE.INX.0020
User Requirement Reference ID	T2S.14.940

7 The Display Immediate Liquidity Transfer Instructions List function shall display the set of instructions that

8 fulfil the selection criteria, specified by the user in the Query Immediate Liquidity Transfer Instructions

9 function. The function shall allow the user to select an instruction from the results set and to display the

10 details of the instruction. If the query only returns one valid immediate liquidity transfer instruction, then it

11 automatically displays the result on the Display Immediate Liquidity Transfer Instruction Details function.

12 **3.1.3.3 Display Immediate Liquidity Transfer Instruction Details**

Function Name	Display Immediate Liquidity Transfer Instruction Details
Function Reference ID	T2S.GUI.LMSE.INX.0030
User Requirement Reference ID	T2S.14.950

13 The Display Immediate Liquidity Transfer Instruction Details function shall display the details of an

immediate liquidity transfer. This function also displays the status audit trail of an immediate liquidity transfer. This function must allow the user to branch into additional functions, depending on the access rights

16 of the user and the status of the instruction:

17 • accessing the revision history of the instruction for the audit trail;

18 • rejection reasons with codes and description for an immediate liquidity transfer;

19 • copy an existing instruction, modify attribute values and add a new instruction;

and displaying the underlying messages of the liquidity transfer, both incoming and outgoing
 (wherever applicable);

22 3.2 Add Immediate Liquidity Transfer

23 **3.2.1 Description**

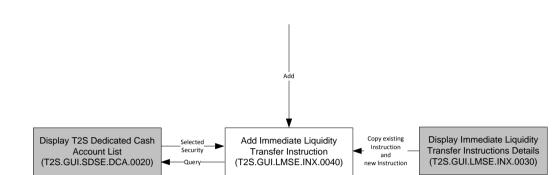
- 24 The user interface requirements in this section specify the functions and their association framework that
- 25 T2S must provide for addition of immediate liquidity transfer.

Version: 2.1

Page 26 of 171



1 3.2.2 User Interface Description



3

2

4 Figure 3-2 Add Immediate Liquidity Transfer user interface framework

5 3.2.3 Business Functions

6 3.2.3.1 Add Immediate Liquidity Transfer Instruction

Function Name	Add Immediate Liquidity Transfer Instruction
Function Reference ID	T2S.GUI.LMSE.INX.0040
User Requirement Reference ID	T2S.12.250 (Access to the information and control tool)

7 The Add Immediate Liquidity Transfer Instruction function shall provide the user with the facility to create

8 an internal or an outbound liquidity transfer. It must allow the user to input values for mandatory and 9 optional attributes for creation of an aforementioned type of transfer. The function must support the full 10 scope of attributes for such transfers, according to ISO 20022.

11 This function must allow the user to input valid values for T2S dedicated accounts, User reference, RTGS

12 accounts for outbound transfer etc. It must perform validations on the entered data to ensure that the user has

13 input valid values and consistent data. This function can be accessed from the Display Immediate Liquidity

14 Transfer Instruction Details function to allow users to copy an existing instruction, modify attribute values

15 and add a new instruction.

16 3.3 T2S Dedicated Cash Account Balances and Cash Postings

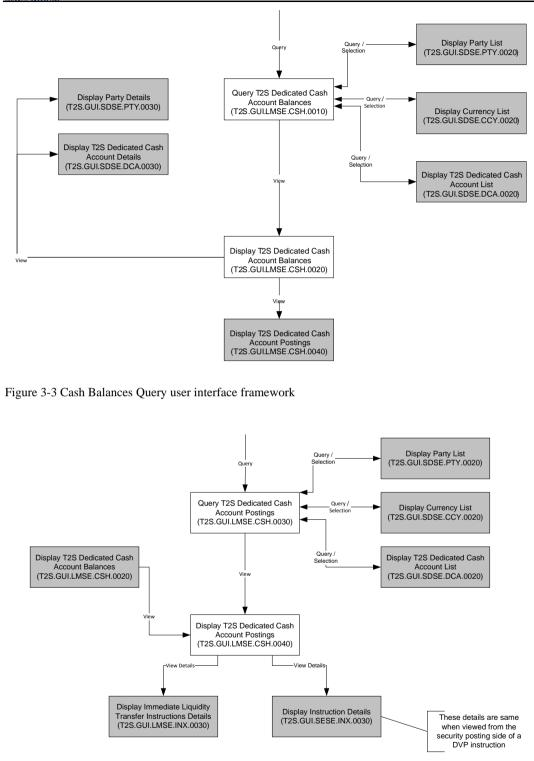
17 3.3.1 Description

- 18 The user interface requirements in this section specify the functions and their association framework that
- 19 T2S must provide for query of T2S dedicated cash account balances and postings.

20 3.3.2 User Interface Framework

21





4

1 2

3

5 Figure 3-4 Cash Postings Query User interface framework

Version: 2.1



1 3.3.3 Business Functions

2 3.3.3.1 Query T2S Dedicated Cash Account Balances

Function Name	Query T2S Dedicated Cash Account Balances
Function Reference ID	T2S.GUI.LMSE.CSH.0010
User Requirement Reference ID	T2S.14.811

3 The Query T2S Dedicated Cash Account Balances function shall provide the facility to query all types of

4 cash balances in a T2S dedicated cash account such as the available, blocked, reserved and the total balance.

5 This function must allow the user to query static data (e.g. party, T2S dedicated cash account, currency) and

6 lists of valid values for search criteria (e.g. restriction type). It must perform validations on the entered

7 selection criteria to ensure that the user has input valid values.

8 3.3.3.2 Display T2S Dedicated Cash Account Balances

Function Name	Display T2S Dedicated Cash Account Balances
Function Reference ID	T2S.GUI.LMSE.CSH.0020
User Requirement Reference ID	T2S.14.811

9 The Display T2S Cash Account Balances function shall display the different cash balances per currency, T2S

10 dedicated cash account, restriction type that fulfil the selection criteria (including the respective restriction

11 references in case of blocked and reserved cash amounts), specified by the user in the Query Cash Balance

12 function.

13 The function shall allow the user to select a cash account from the results set and

14 • display the details of the different cash postings in the *Display Posting Details* function.

15 • display the details of the party holding the T2S dedicated cash account in the *Display Party Details*

16 function; and

• display details of the T2S dedicated cash account in the Display T2S Dedicated Cash Account

18 *Details* function

19 3.3.3.3 Query T2S Dedicated Cash Account Postings

Function Name	Query T2S Dedicated Cash Account Postings
Function Reference ID	T2S.GUI.LMSE.CSH.0030
User Requirement Reference ID	T2S.14.861

20 The *Query T2S Dedicated Cash Account Postings* function shall provide the facility to query a specific or all

21 T2S dedicated cash accounts for the different cash postings of a cash account.



- 1 This function must allow the user to query data (e.g. party, T2S dedicated cash account, currency) and lists
- 2 of valid values for search criteria. It must perform validations on the entered selection criteria to ensure that
- 3 the user has input valid values.

4 3.3.3.4 Display T2S Dedicated Cash Account Postings

Function Name	Display T2S Dedicated Cash Account Postings
Function Reference ID	T2S.GUI.LMSE.CSH.0040
User Requirement Reference ID	T2S.14.861

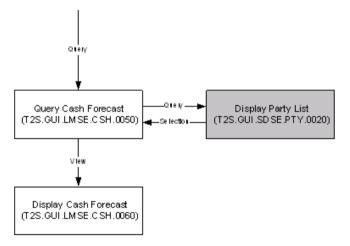
- 5 The Display T2S Dedicated Cash Account Postings function shall display the different cash postings in
- 6 chronological order that fulfil the selection criteria, specified by the user in the *Query T2S Dedicated Cash*
- 7 Account Postings function.
- 8 The function shall provide the user to with the details of postings such as instruction references (including
- 9 restriction references in case of settlement restrictions), debit/ credit indicator, and ISO transaction code.

10 3.4 Cash Management Query

11 3.4.1 Description

- 12 The user interface requirements in this section specify the functions and their association framework that
- 13 T2S must provide for the query of cash management information.

14 **3.4.2 User Interface Framework**



15

16 Figure 3-5 Cash Forecast Query user interface framework

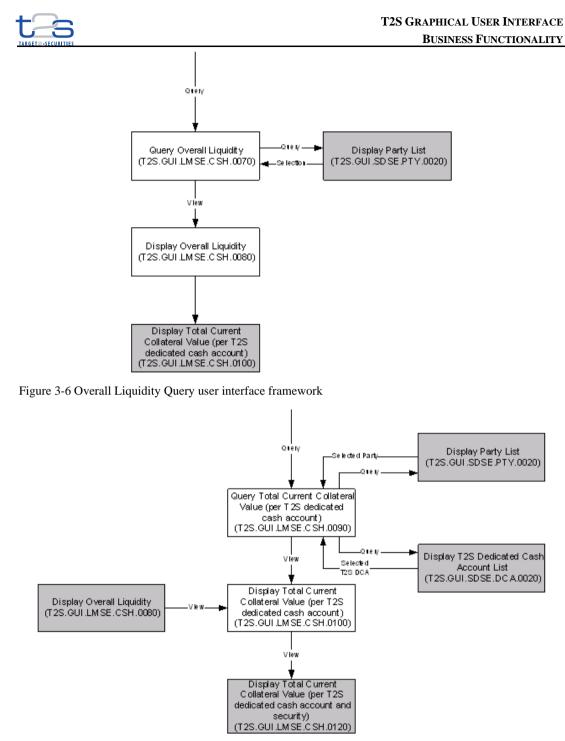
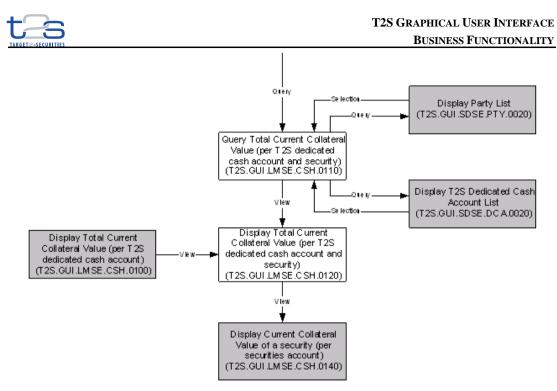
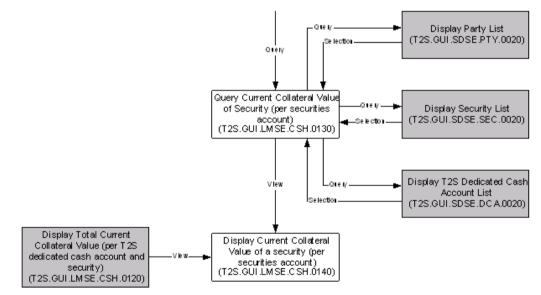




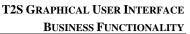
Figure 3-7 Total Current Collateral Value Query (per T2S dedicated cash account) user interface framework

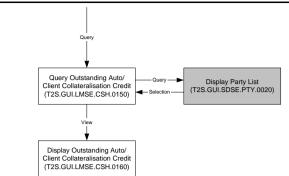


- 1
- 2 Figure 3-8 Total Current Collateral Value Query (per T2S dedicated cash account and security) user interface
- 3 framework



- 4 5
- Figure 3-9 Current Collateral Value Query of Security (per securities account) user interface framework





2 Figure 3-10 Outstanding Auto/Client Collateralisation Query user interface framework

3 3.4.3 Business Functions

4 3.4.3.1 Query Cash Forecast

Function Name	Query Cash Forecast
Function Reference ID	T2S.GUI.LMSE.CSH.0050
User Requirement Reference ID	T2S.14.890

5 The Query Cash Forecast function shall provide the facility to query the cash balances expected on a

6 specific intended settlement date (either the current settlement date or current settlement date plus one) for a

7 T2S Party in a specific currency.

- 8 This function must allow the user to query static data (e.g. T2S Party, currency) and lists of valid value for
- 9 all other search criteria. It must perform validations on the entered static data criteria and other selection
- 10 criteria to ensure that the user has input valid values.

11 3.4.3.2 Display Cash Forecast

Function Name	Display Cash Forecast
Function Reference ID	T2S.GUI.LMSE.CSH.0060
User Requirement Reference ID	T2S.14.890

12 The Display Cash Forecast function shall display the details of the cash forecast of a party specified by the

13 user in the Query Cash Forecast function. This function displays the cash forecast for all the T2S dedicated

14 cash accounts owned by the party. For each T2S dedicated cash account, this function displays details of

15 Actual balance, Sum of pending liquidity transfers and settlement instructions, outstanding intraday credit

16 from auto-collateralisation and available auto-collateralisation.

17 3.4.3.3 Query Overall Liquidity

Function Name	Query Overall Liquidity
Function Reference ID	T2S.GUI.LMSE.CSH.0070

Version: 2.1

Page 33 of 171





T2S.14.870

1 The Query Overall Liquidity function shall provide the facility to query the overall liquidity available to a

- 2 payment/settlement bank. This function must allow the user to query static data (e.g. T2S Party) and lists of
- 3 valid values for all other search criteria. It must perform validations on the entered static data criteria to
- 4 ensure that the user has input valid values.

5 3.4.3.4 Display Overall Liquidity

Function Name	Display Overall Liquidity
Function Reference ID	T2S.GUI.LMSE.CSH.0080
User Requirement Reference ID	T2S.14.870

6 The Display Overall Liquidity function shall display the details of the overall amount of liquidity available to

7 payment/settlement bank. This function shall display both blocked/ reserved liquidity and liquidity available

- 8 for normal operations along with the potential credit stemming from auto-collateralisation on stock for a T2S
- 9 Party per currency. This function must allow the user to branch into the function for displaying the total
- 10 current collateral value on stock per T2S dedicated cash account

11 3.4.3.5 Query Total Current Collateral Value (per T2S dedicated cash account)

Function Name	Query Total Current Collateral Value (per T2S dedicated cash account)
Function Reference ID	T2S.GUI.LMSE.CSH.0090
User Requirement Reference ID	T2S.14.830

12 The Query Total Current Collateral Value (per T2S dedicated cash account) function shall provide the

13 facility to query the total current collateral value of securities (on stock) earmarked for auto-collateralisation

14 or client-collateralisation. This function must allow the user to query static data (e.g.,, T2S Party, currency,

15 T2S dedicated cash accounts) and lists of valid values for all other search criteria. It must perform

validations on the entered static data criteria to ensure that the user has input valid values.

17 **3.4.3.6** Display Total Current Collateral Value (per T2S dedicated cash account)

Function Name	Display Total Current Collateral Value (per T2S dedicated cash account)
Function Reference ID	T2S.GUI.LMSE.CSD.0100
User Requirement Reference ID	T2S.14.830

18 The Display Total Current Collateral Value (per T2S dedicated cash account) function shall display the

19 details of the value of collateral earmarked for auto-collateralisation or client-collateralisation for the search

20 criteria specified by the user in the *Query Total Current Collateral Value (per T2S dedicated cash account)*

21 function. This function displays total collateral value in a specific valuation currency per T2S dedicated cash



T2S GRAPHICAL USER INTERFACE BUSINESS FUNCTIONALITY

- 1 account of a T2S party. This function must allow the user to branch into the function for displaying the total
- 2 current collateral value (of every securities position earmarked) per T2S dedicated cash account.

3.4.3.7 Query Total Current Collateral Value (per T2S dedicated cash account and security) Function Name Query Total Current Collateral Value (per T2S dedicated cash account and security) Function Reference ID T2S.GUI.LMSE.CSH.0110 User Requirement Reference ID T2S.14.831

The *Query Total Current Collateral Value (per T2S dedicated cash account and security)* function shall provide the user with the facility to query the total current collateral value of each securities position (on stock) that have been earmarked for auto-collateralisation or client-collateralisation. This function must allow the user to query static data (e.g., T2S Party, currency and T2S dedicated cash accounts) and lists of valid values for all other search criteria. It must perform validations on the entered static data criteria to

9 ensure that the user has input valid values.

103.4.3.8Display Total Current Collateral Value (per T2S dedicated cash account and
security)11security)

Function Name	Display Total Current Collateral Value (per T2S dedicated cash account and security)
Function Reference ID	T2S.GUI.LMSE.CSH.0120
User Requirement Reference ID	T2S.14.831

The *Display Total Current Collateral Value (per T2S dedicated cash account and security)* function shall display the details of the value of collateral earmarked (for auto-collateralisation or client-collateralisation) for the search criteria specified in *Query Total Current Collateral Value (per T2S dedicated cash account and security)* function. This function displays the consolidated positions of a specific security earmarked across all securities account(s) linked to a T2S dedicated cash account, the securities valuation (central bank prices for auto-collateralisation and payment/settlement bank prices for client-collateralisation) and the collateral value.

19 This function must allow the user to branch into additional functions, depending on the access rights of the 20 users to access the function for viewing the total current collateral value of a security (by securities account

21 linked to a specific T2S dedicated cash account).

22 **3.4.3.9** Query Current Collateral Value of Security (per securities account)

Function Name	Query Current Collateral Value of Security (per securities account)
Function Reference ID	T2S.GUI.LMSE.CSH.0130
User Requirement Reference ID	T2S.14.832

Version: 2.1



The *Query Current Collateral Value of a security (per securities account)* function shall provide the facility to query the current collateral value of a specific security, earmarked and available for either auto or clientcollateralisation in every securities account linked to a specific T2S dedicated cash account. This function must allow the user to query static data (e.g. T2S party, security and T2S dedicated cash account) and lists of valid values for all other search criteria. It must perform validations on the entered static data criteria to ensure that the user has input valid values.

7 **3.4.3.10** Display Current Collateral Value of Security (per securities account)

Function Name	Display Current Collateral Value of Security (per securities account)
Function Reference ID	T2S.GUI.LMSE.CSH.0140
User Requirement Reference ID	T2S.14.832

8 The Display Current Collateral Value of Security (per securities account) function shall display the details

9 of the securities positions held in a securities account, securities valuation and collateral value, for the search

10 criteria specified by the user in Query Current Collateral Value of a security (per securities account)

11 function. The function calculates and displays the collateral value based on either central bank price for auto-

12 collateralisation or payment/settlement bank price for client-collateralisation.

13 3.4.3.11 Query Outstanding Auto/ Client Collateralisation Credit

Function Name	Query Outstanding Auto/ Client Collateralisation Credit
Function Reference ID	T2S.GUI.LMSE.CSH.0150
User Requirement Reference ID	T2S.14.840

14 The Query Outstanding Auto/ Client Collateralisation Credit function shall provide the user with the facility

to query the outstanding credit of a T2S Party as credit receiver (in the case of auto-collateralisation or client-collateralisation). This function must allow the user to query static data (e.g., T2S party) and lists of

valid values for all other search criteria. It must perform validations on the entered static data criteria to

18 ensure that the user has input valid values.

19 **3.4.3.12 Display Outstanding Auto/ Client Collateralisation Credit**

]	Function Name	Display Outstanding Auto/ Client Collateralisation Credit
]	Function Reference ID	T2S.GUI.LMSE.CSH.0160
	User Requirement Reference ID	T2S.14.840

20 The Display Outstanding Auto/ Client Collateralisation Credit function shall display the details of

21 outstanding auto / client-collateralisation credit of a T2S party as credit receiver, for the search criteria as

specified by the user in the Query Outstanding Auto/ Client Collateralisation Credit function. The function

23 displays the limit on T2S dedicated cash account set by credit provider for a specific credit receiver and the

24 outstanding credit, per T2S party, currency and T2S dedicated cash account.

Version: 2.1



4 USER INTERFACE BUSINESS FUNCTIONS FOR STATIC 2 DATA SERVICES

- 3 This section describes the business functions of the user interface to support the static data services in T2S.
- 4 The static data management user interface provides the functions that allow the users to query and manage
- 5 the static data business objects (listed below)
- 6 Currency (CCY)
- 7 Security (SEC)
- 8 Securities Subject to Cash Penalties
- 9 Security Penalty Rate
- 10 Cash Discount Penalty Rate
- 11 Euro Foreign Exchange Reference Rate
- 12 Daily Price
- 13 SME Growth Market
- 14 Securities Valuation (SVA)
- 15 Security CSD Link (SCL)
- 16 Party (PTY)
- 17 Securities Account (SAC)
- 18 T2S Dedicated Cash Account (DCA)
- 19 External RTGS Account (RGA)
- 20 Intraday Restrictions (RES)
- 21 Restrictions (RST)
- 22 T2S Dedicated Cash Account Liquidity Transfer Order (LTO)
- 23 Multiple Liquidity Provider (MLP)
- 24 Limits (LMT)
- 25 Close Links(CLL)
- 26•Cross CSD Settlement (CCS)
- 27 Market Specific Attribute Definition (MSD)
- 28 Market Specific Restriction (MSA)
- 29 Eligible Counterpart CSD (ECC)
- 30 T2S Schedule of Settlement Day (SCH)
- 31 Country (CON)



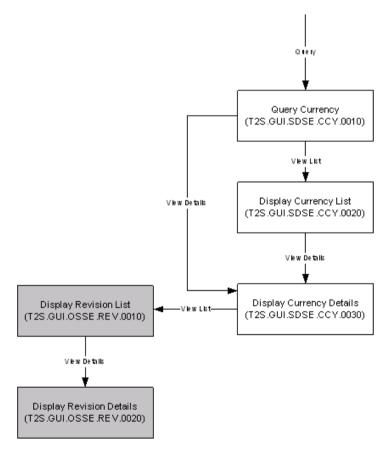
- 1 For each of the above business objects, the T2S system will allow the user (based on their privileges) to view
- 2 the business object's audit trail. Some of the user interface frameworks do not depict this association
- 3 explicitly.
- 4 Note: The business details of some static data objects (e.g., party, securities, securities accounts) is stored in
- 5 multiple classes of information for each static data business object

6 4.1 Currency Reference Data

7 4.1.1 Description

- 8 The user interface requirements in this section specify the functions and their association framework that
- 9 T2S must provide for query of currencies.

10 4.1.2 User Interface Framework



11

12 Figure 4-1 Currency Query user interface framework



1 4.1.3 Business Functions

2 4.1.3.1 Query Currency

Function Name	Query Currency
Function Reference ID	T2S.GUI.SDSE.CCY.0010
User Requirement Reference ID	T2S.16.330

3 The Query Currency function shall provide the facility to query all the currencies defined in T2S. The

4 function must perform validations on the entered static data criteria and other selection criteria to ensure that

5 the user has input valid values.

6 4.1.3.2 Display Currency List

Function Name	Display Currency List
Function Reference ID	T2S.GUI.SDSE.CCY.0020
User Requirement Reference ID	T2S.16.330, T2S.12.250

7 The Display Currency List function shall display the set of currencies that fulfil the selection criteria,

8 specified by the user in the *Query Currency* function. The function shall allow the user to select a currency

9 from the results set and to display the details of the currency. If the query only returns one valid currency,

10 then it automatically displays the result on the *Display Currency Details* function.

11 4.1.3.3 Display Currency Details

Function Name	Display Currency Details
Function Reference ID	T2S.GUI.SDSE.CCY.0030
User Requirement Reference ID	T2S.16.330, T2S.12.250

12 The Display Currency Details function shall display the details of a currency and must allow the user to

13 branch into the function for accessing the revision history of the currency

14 **4.2 Securities Reference Data**

15 **4.2.1 Description**

16 The user interface requirements in this section specify the functions and their association framework that

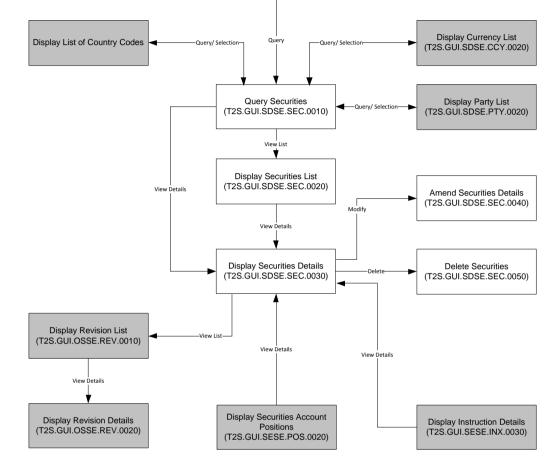
T2S must provide for query and maintenance of securities. The "Securities" business object consists ofdifferent classes of information (listed below).

- 19 Securities
- 20 Securities Name
- 21 Securities Code



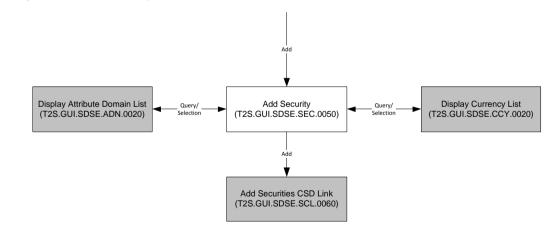
1

2 **4.2.2 User Interface Framework**



3

4 Figure 4-2 Securities Query and Maintenance user interface framework



5 6

Figure 4-3 Add Security user interface framework



1 4.2.3 Business Functions

2 **4.2.3.1 Query Securities**

Function Name	Query Securities
Function Reference ID	T2S.GUI.SDSE.SEC.0010
User Requirement Reference ID	T2S.14.540

3 The Query Securities function shall provide the facility to query all the securities defined in T2S. This

4 function must allow the user to query static data (e.g., CSD / system entity, party, currency) and lists of valid

5 value for all other search criteria (e.g. status codes, country of issuance country, technical status). It must

6 perform validations on the entered static data criteria and other selection criteria to ensure that the user has

7 input valid values.

8 4.2.3.2 Display Securities List

Function Name	Display Securities List
Function Reference ID	T2S.GUI.SDSE.SEC.0020
User Requirement Reference ID	T2S.14.540, T2S.14.550

9 The Display Securities List function shall display the set of securities that fulfil the selection criteria,

specified by the user in the *Query Securities* function. For each security, the function shall display only key

11 attributes (e.g., ISIN, security identifier, short name, market status of securities, technical status). The

12 function shall allow the user to select securities from the results set and to display the securities details. If the

13 query result set consists of only one record, then it automatically displays the result on the *Display Securities*

14 *Details* function.

15 4.2.3.3 Display Securities Details

Function Name	Display Securities Details
Function Reference ID	T2S.GUI.SDSE.SEC.0030
User Requirement Reference ID	T2S.14.550, T2S.14.553

16 The Display Securities Details function shall display all the attributes of securities stored in different classes

17 of information (listed below)

- 18 Securities (includes market specific attribute values)
- 19 Securities Name
- 20 Securities Code
- 21 Deviating Settlement Unit
- 22

23 The function must allow the user to branch into additional functions of the user interface for

Version: 2.1

Status: Final



1 • amending the securities details;

2 • deleting securities;

3 • and accessing the revision history of the securities

4 4.2.3.4 Amend Securities Details

Function Name	Amend Securities Details
Function Reference ID	T2S.GUI.SDSE.SEC.0040
User Requirement Reference ID	T2S.12.250

5 The Amend Securities Details function shall provide the facility to edit details of securities, held as attributes

6 in different classes of information (securities name, securities settlement data, market specific attribute

7 values, restrictions and deviating settlement unit).

8 For modification of securities name, the function allows the users to either modify the existing details or add

9 details with a new valid-from date. This feature provides the dual benefit of maintaining the data revisions

10 and data history. The data history helps in referencing old values for backdated regulatory reporting.

11 The securities code can only be modified by the T2S Operator, in case of input errors by the responsible 12 CSD

13 **4.2.3.5 Delete Securities**

Function Name	Delete Securities
Function Reference ID	T2S.GUI.SDSE.SEC.0050
User Requirement Reference ID	T2S.12.250

14 The *Delete Securities* function shall provide the facility to delete a security. The user must be able to access

15 this function by executing the delete option on the *Display Securities Detail* function.

16 **4.2.3.6 Add Securities**

Function Name	Add Securities
Function Reference ID	T2S.GUI.SDSE.SEC.0060
User Requirement Reference ID	T2S.12.250, T2S.16.815 (for market specific attribute requirements)

The *Add Securities* function shall provide the user with the facility to add new securities in T2S. It must allow the user to input values for mandatory and optional attributes for creation of securities. The function must allow the users to access other functions for querying and selecting T2S party, country and currency details, required for defining new security in T2S. It must perform validations on the entered data to ensure that the user has input valid values and consistent data. The function must request the user to input values for all market specific attribute(s) the CSD has defined for object type as securities.



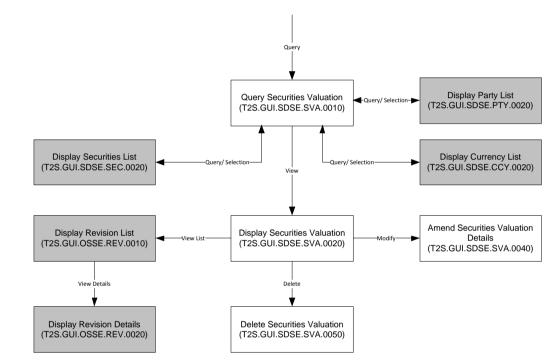
- 1 This function must allow access to "Add Securities CSD Link" function for defining an association between
- 2 the securities and the securities maintaining CSD

3 4.3 Securities Valuation Data

4 4.3.1 Description

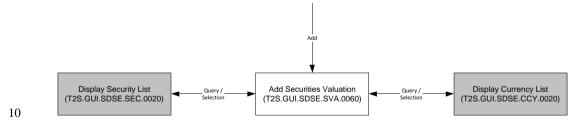
- 5 The user interface requirements in this section specify the functions and their association framework that
- 6 T2S must provide for query and maintenance of securities valuation

7 4.3.2 User Interface Framework



8

9 Figure 4-4 Securities Valuation Query and Maintenance user interface framework



11 Figure 4-5 Add Securities Valuation user interface framework



1 4.3.3 Business Function

2 4.3.3.1 Query Securities Valuation

Function Name	Query Securities Valuation
Function Reference ID	T2S.GUI.SDSE.SVA.0010
User Requirement Reference ID	T2S.12.250

3 The Query Securities Valuation function shall provide the facility to query securities valuation stored in T2S.

4 This function must allow the user to query static data (e.g., party, security, currency) and lists of valid value

5 for all other search criteria. It must perform validations on the entered static data criteria and other selection

6 criteria to ensure that the user has input valid values.

7 4.3.3.2 Display Securities Valuation

Function Name	Display Securities Valuation
Function Reference ID	T2S.GUI.SDSE.SVA.0020
User Requirement Reference ID	T2S.12.250

8 The *Display Securities Valuation* function shall display the set of securities valuations that fulfil the selection

9 criteria, specified by the user in the Query Securities Valuation function. The function displays security

10 identifier, valuation date, valuation currency, securities valuation and party identifier.

11 The function must allow the user to branch into additional functions of the user interface for

12 • amending the securities valuation;

- 13 deleting the securities valuation;
- 14 and accessing the revision history of the securities valuation

15 4.3.3.3 Amend Securities Valuation Details

Function Name	Amend Securities Valuation Details
Function Reference ID	T2S.GUI.SDSE.SVA.0040
User Requirement Reference ID	T2S.12.250

16 The Amend Securities Valuation Details function shall provide the facility to edit details of a securities

17 valuation. The user must be able to access this function by executing an amend option on the *Display*

18 Securities Valuation function.

19 **4.3.3.4 Delete Securities Valuation**

Function Name	Delete Securities Valuation
Function Reference ID	T2S.GUI.SDSE.SVA.0050
User Requirement	T2S.12.250

Version: 2.1

Status: Final

3

T2S GRAPHICAL USER INTERFACE BUSINESS FUNCTIONALITY

Reference ID

1 The Delete Securities function shall provide the facility to delete a securities valuation. The user must be

2 able to access this function by executing the delete option on the *Display Securities Valuation* function.

4.3.3.5 Add Securities Valuation Function Name Add Securities Valuation Function Reference ID T2S.GUI.SDSE.SVA.0060 User Requirement T2S.12.250

- 4 The Add Securities Valuation function shall provide the user with the facility to add new securities valuation
- 5 in T2S. It must allow the user to input values for mandatory and optional attributes for creation of a security
- 6 valuation. The function must allow the users to access other functions for querying and selecting security and
- 7 currency details, required for defining new security in T2S. It must perform validations on the entered data to
- 8 ensure that the user has input valid values and consistent data.

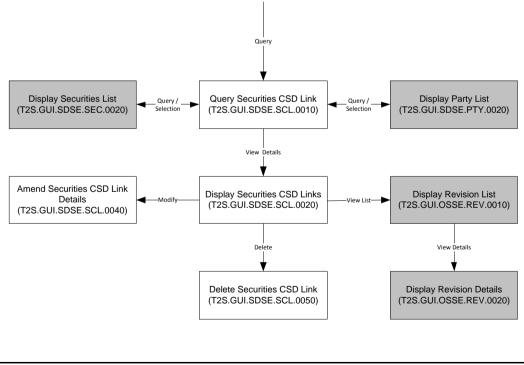
9 4.4 Securities CSD Link

10 **4.4.1 Description**

11 The user interface requirements in this section specify the functions and their association framework that

12 T2S must provide for query and maintenance of securities CSD link.

13 4.4.2 User Interface Framework



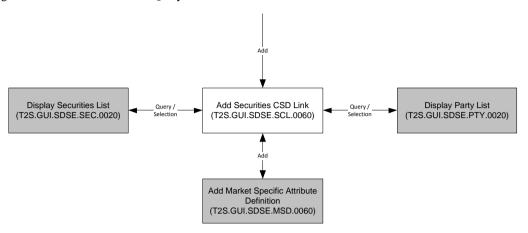
14

Version: 2.1

Status: Final



1 Figure 4-6 Securities CSD Link Query and Maintenance user interface framework



3 Figure 4-7 Add Securities Valuation user interface framework

4 4.4.3 Business Function

5 4.4.3.1 Query Securities CSD Link

Function Name	Query Securities CSD Link
Function Reference ID	T2S.GUI.SDSE.SCL.0010
User Requirement Reference ID	T2S.14.557

6 The Query Securities CSD Link function shall provide the facility to query all securities CSD links, for a

7 specific security or a specific CSD; or for all the CSDs This function must allow the user to query static data

8 (e.g., party, security) and lists of valid value for all other search criteria (e.g. link type). It must perform

- 9 validations on the entered static data criteria and other selection criteria to ensure that the user has input valid
- 10 values.

2

11 4.4.3.2 Display Securities CSD Links

Function Name	Display Securities CSD Links
Function Reference ID	T2S.GUI.SDSE.SCL.0020
User Requirement Reference ID	T2S.14.557

12 The Display Securities CSD Links function shall display the set of securities CSD links that fulfil the

13 selection criteria, specified by the user in the *Query Securities CSD Links* function. The function displays

security identifier, CSD identifier, valid-from and valid-to date, link type and securities maintenance process

15 indicator.

16 The function must allow the user to branch into additional functions of the user interface for

- 17 amending the securities CSD link;
- 18 deleting the securities CSD link;



1 and accessing the revision history of the securities CSD link

2 4.4.3.3 Amend Securities CSD Link Details

Function Name	Amend Securities CSD Link Details
Function Reference ID	T2S.GUI.SDSE.SCL.0040
User Requirement Reference ID	T2S.12.250

3 The Amend Securities CSD Link Details function shall provide the facility to edit details of a securities CSD

4 link. The user must be able to access this function by executing an amend option on the Display Securities

5 CSD Link function.

6 The users can deactivate a securities CSD link by updating the valid-to date.

7 4.4.3.4 Delete Securities CSD Link

Function Name	Delete Securities CSD Link
Function Reference ID	T2S.GUI.SDSE.SCL.0050
User Requirement Reference ID	T2S.12.250

8 The Delete Security CSD Link function shall provide the facility to delete a securities CSD link. The user

9 must be able to access this function by executing the delete option on the Display Securities CSD Link

10 function.

11 4.4.3.5 Add Securities CSD Link

Function Name	Add Securities CSD Link
Function Reference ID	T2S.GUI.SDSE.SCL.0060
User Requirement Reference ID	T2S.12.250, T2S.16.812 (for market specific attributes)

12 The Add Securities CSD Link function shall provide the user with the facility to add new securities CSD link 13 in T2S. It must allow the user to input values for mandatory and optional attributes for creation of a security 14 CSD link. The function must allow the users to access other functions for querying and selecting security 15 details, required for defining new security CSD link in T2S. It must perform validations on the entered data 16 to ensure that the user has input valid values and consistent data. For all the mandatory MSA(s) defined for 17 the securities reference data by an investor CSD, the function shall validate that the MSA values have been 18 already defined by the CSD for the respective security. In case the mandatory MSA values has not been 19 defined, the function should not allow the CSD to add the Securities CSD Link object for the securities.



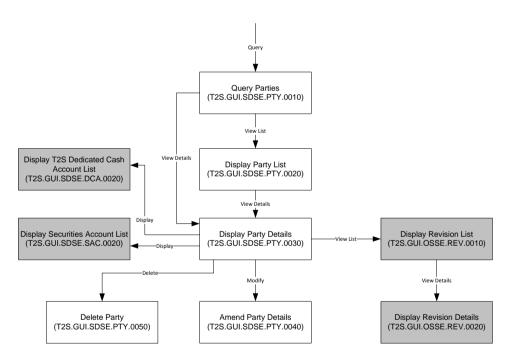
1 4.5 Party Reference Data

2 4.5.1 Description

- 3 The user interface requirements in this section specify the functions and their association framework that
- 4 T2S must provide for query and maintenance of party. The "Party" business object consists of different 5 classes of information (listed below).
- 6 Party
- 7 Party Name
- 8 Party Code
- 9 Party Address
- 10 Party Technical Address
- 11 Auto-collateralisation rules

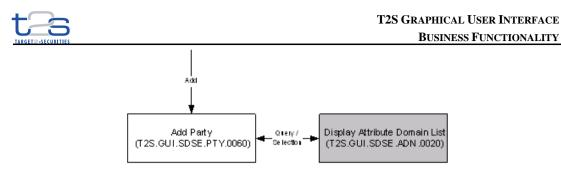
12 4.5.2 User Interface Framework

13



14

15 Figure 4-8 Party Query and Maintenance user interface framework



2 Figure 4-9 Add Party user interface framework

3 4.5.3 Business Function

4 4.5.3.1 Query Parties

1

Function Name	Query Parties
Function Reference ID	T2S.GUI.SDSE.PTY.0010
User Requirement Reference ID	T2S.14.560, T2S.14.563

5 The *Query Parties* function shall provide the facility to query all the parties defined in T2S. This function

6 must allow the user to query static data (e.g., party, system entity) and lists of valid value for all other search

7 criteria (e.g. status codes, party type, technical status). It must perform validations on the entered static data

8 criteria and other selection criteria to ensure that the user has input valid values.

9 4.5.3.2 Display Party List

Function Name	Display Party List
Function Reference ID	T2S.GUI.SDSE.PTY.0020
User Requirement Reference ID	T2S.14.560, T2S.14.563

10 The Display Party List function shall display the set of parties that fulfil the selection criteria, specified by

11 the user in the Query Parties function. For each party, the function shall display only key attributes (e.g.,

12 party identifier, CSD/NCB of the party, party BIC, party status, party short name). The function shall allow

13 the user to select a party from the results set and to display the details of the party. If the query only returns

14 one valid party, then it automatically displays the result on the *Display Party Details* function.

15 4.5.3.3 Display Party Details

Function Name	Display Party Details
Function Reference ID	T2S.GUI.SDSE.PTY.0030
User Requirement Reference ID	T2S.14.560

16 The Display Party Details function shall display all the attributes of a party stored in different classes of

17 information (listed below)

18 • Party (includes market specific attributes)

Version: 2.1

Page 49 of 171

Status: Final



- 1 Party Name
- 2 Party Code
- 3 Party Address
- 4 Party Technical Address
- 5 Auto-collateralisation Rules
- 6 The function must allow the user to branch into additional functions of the user interface for
- 7 amending the party details;
- 8 deleting the party;
- 9 and accessing the revision history of the party

10 4.5.3.4 Amend Party Details

Function Name	Amend Party Details
Function Reference ID	T2S.GUI.SDSE.PTY.0040
User Requirement Reference ID	T2S.12.250

- 11 The Amend Party Details function shall provide the facility to edit details of a party, held as attributes in
- different classes of information (party, party name, party code, party address, party technical address andauto-collateralisation rules).
- ,
- 14 For modification of party name, party code and party address, the function allows the users to either modify
- 15 the existing details or add details with a new valid-from date. This feature provides the dual benefit of
- 16 maintaining the data revisions and data history. The data history helps in referencing old values for
- 17 backdated regulatory reporting.
- 18 For modification of auto-collateralisation rules, the function allows the users to update the maximum credit
- 19 percentage and its usage indicator
- 20 For closing a party, the function allows the users to update the party attribute "close date".
- 21 The user must be able to access this function by executing an amend option on the Display Party Detail
- 22 function.

23 **4.5.3.5 Delete Party**

Function Name	Delete Party
Function Reference ID	T2S.GUI.SDSE.PTY.0050
User Requirement Reference ID	T2S.12.250

24 The *Delete Party* function shall provide the facility to delete a party. The user must be able to access this

25 function by executing the delete option on the *Display Party Detail* function.



1 **4.5.3.6 Add Party**

Function Name	Add Party
Function Reference ID	T2S.GUI.SDSE.PTY.0060
User Requirement Reference ID	T2S.12.250, T2S.16.814 (for market specific attributes)

2 The Add Party function shall provide the user with the facility to add new party in T2S. It must allow the

user to input values for mandatory and optional attributes for creation of a party. The function must perform
validations on the entered data to ensure that the user has input valid values and consistent data. The function

must request the user to input values for all market specific attribute(s) the CSD has defined for object typeas party.

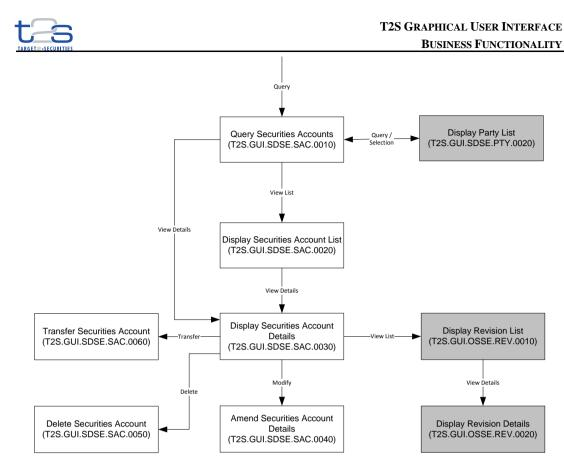
7 4.6 Securities Account Reference Data

8 4.6.1 Description

9 The user interface requirements in this section specify the functions and their association framework that 10 T2S must provide for query and maintenance of securities accounts. The business object "Securities 11 Accounts" consists of different classes of information listed below.

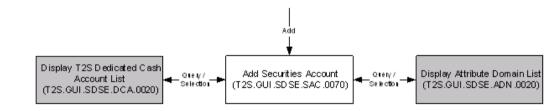
- 12 Securities Account
- 13 Party and Securities Account Relationship
- 14 Securities Account and T2S Dedicated Cash Account Link (Credit Memorandum Balance)

15 **4.6.2 User Interface Framework**



1

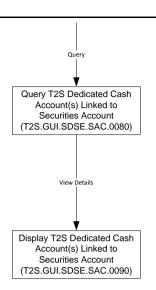
2 Figure 4-10 Securities Account Query and Maintenance user interface framework



4 Figure 4-11 Add Securities Account user interface framework

5





1

2 Figure 4-12 T2S dedicated cash account(s) linked to a Securities Account and Party user interface framework

3 4.6.3 Business Function

4 4.6.3.1 Query Securities Accounts

Function Name	Query Securities Accounts
Function Reference ID	T2S.GUI.SDSE.SAC.0010
User Requirement Reference ID	T2S.14.600, T2S.14.605

5 The Query Securities Accounts function shall provide the facility to query all the securities accounts defined

6 in T2S. This function must allow the user to query static data (e.g., party, system entity) and lists of valid

7 value for all other search criteria (e.g. status codes, party type). It must perform validations on the entered

8 static data criteria and other selection criteria to ensure that the user has input valid values.

9 **4.6.3.2 Display Securities Account List**

Function Name	Display Securities Account List
Function Reference ID	T2S.GUI.SDSE.SAC.0020
User Requirement Reference ID	T2S.14.600, T2S.14.605

10 The Display Securities Account List function shall display the set of parties that fulfil the selection criteria,

specified by the user in the *Query Securities Accounts* function. For each securities account, the function shall display only key attributes (e.g., securities account identifier, party identifier, party BIC, securities

13 account status, and BIC of the party's CSD). The function shall allow the user to select a securities account

from the results set and to display the details of the securities account. If the query only returns one valid

- securities account, then it automatically displays the result on the *Display Securities Account Details*
- 16 function.



1 **4.6.3.3 Display Securities Account Details**

Function Name	Display Securities Account Details
Function Reference ID	T2S.GUI.SDSE.SAC.0030
User Requirement Reference ID	T2S.14.600

2 The Display Securities Account Details function shall display all the attributes of a party stored in different

3 classes of information (listed below)

- 4 Securities Account (includes market specific attributes)
- 5 Party and Securities Account Relationship
- 6 Securities Account and T2S Dedicated Cash Account Link
- 7

8

The function must allow the user to branch into additional functions of the user interface for

- 9 amending the securities account details;
- 10 transferring the securities account to another party;
- 11 deleting the securities account;
- 12 and accessing the revision history of the securities account

13 **4.6.3.4 Amend Securities Account Details**

Function Name	Amend Securities Account Details
Function Reference ID	T2S.GUI.SDSE.SAC.0040
User Requirement Reference ID	T2S.12.250

- 14 The Amend Securities Account Details function shall provide the facility to edit details of a securities
- 15 account, held as attributes in different classes of information (securities account, party and securities account
- 16 relationship, securities account and T2S dedicated cash account link). For closing a party, the function allows
- 17 the users to update the securities account attribute "close date".
- 18 The user must be able to access this function by executing an amend option on the *Display Securities*
- 19 Account Detail function.

20 4.6.3.5 Delete Securities Account

Function Name	Delete Securities Account
Function Reference ID	T2S.GUI.SDSE.SAC.0050
User Requirement Reference ID	T2S.12.250

21 The Delete Securities Account function shall provide the facility to delete a securities account. The user must

be able to access this function by executing the delete option on the *Display Securities Account Detail*

23 function.



1 4.6.3.6 Transfer Securities Account

Function Name	Transfer Securities Account
Function Reference ID	T2S.GUI.SDSE.SAC.0060
User Requirement Reference ID	T2S.12.250

2 The Transfer Securities Account function shall provide the facility to transfer a securities account from one

3 party to another. The user must be able to access this function by executing the transfer securities account

4 option on the *Display Securities Account Detail* function.

5 4.6.3.7 Add Securities Account

Function Name	Add Securities Account
Function Reference ID	T2S.GUI.SDSE.SAC.0070
User Requirement Reference ID	T2S.12.250, T2S.16.813 (for market specific attributes)

6 The Add Securities Account function shall provide the user with the facility to add new securities account in

T2S. It must allow the user to input values for mandatory and optional attributes for creation of a securities
account. The function must perform validations on the entered data to ensure that the user has input valid

9 values and consistent data. The function also allows the user to enter values for market specific attributes

10 defined by the CSD for the object type as securities account. In case the CSD has defined and set-up a

11 market specific attribute as a mandatory attribute for all its securities accounts, this function must request the

12 user to input value for the respective market specific attribute.

13 4.6.3.8 Query T2S Dedicated Cash Account(s) Linked to Securities Account

Function Name	Query T2S Dedicated Cash Account(s) Linked to Securities Account
Function Reference ID	T2S.GUI.SDSE.SAC.0080
User Requirement Reference ID	T2S.14.660

14 The Query T2S Dedicated Cash Account(s) Linked to a Securities Account function shall provide the facility

15 to query all the T2S dedicated cash accounts linked to a securities account. This function must allow the user

16 to query static data (e.g. securities account) and lists of valid value for all other search criteria. It must

17 perform validations on the entered static data criteria and other selection criteria to ensure that the user has

18 input valid values.

19 4.6.3.9 Display T2S Dedicated Cash Account(s) Linked to Securities Account

Function Name	Display T2S Dedicated Cash Account(s) Linked to Securities Account
Function Reference ID	T2S.GUI.SDSE.SAC.0090
User Requirement Reference ID	T2S.14.660



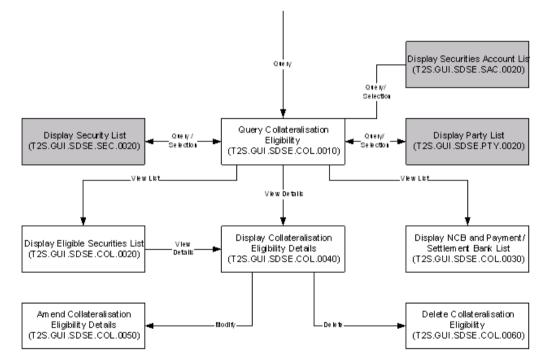
- 1 The Display T2S Dedicated Cash Accounts Linked to Securities Account function shall display the set of
- 2 T2S dedicated cash accounts linked to a securities account, that fulfil the selection criteria specified by the
- 3 user in the Query T2S Dedicated Cash Account(s) Linked to a Securities Account function. The function
- 4 displays a list of T2S dedicated cash accounts associated with
- 5 a securities account (securities account identifier specified as input), also the attributes Valid From ,Valid
- 6 To, Type of link (collateral or settlement).

7 4.7 Collateralisation Eligibility

8 4.7.1 Description

- 9 The user interface requirements in this section specify the functions and their association framework that
- 10 T2S must provide for query and maintenance of collateralisation eligibility

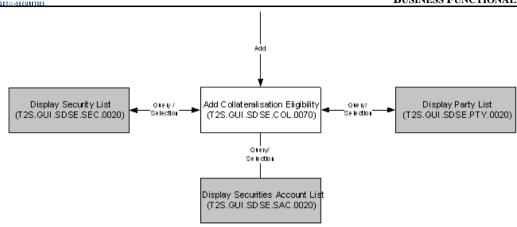
11 **4.7.2 User Interface Framework**





13 Figure 4-13 Collateralisation Eligibility Query and Maintenance user interface framework





1

2 Figure 4-14 Add Collateralisation Eligibility user interface framework

3 4.7.3 Business Function

4 4.7.3.1 Query Collateralisation Eligibility

Function Name	Query Collateralisation Eligibility
Function Reference ID	T2S.GUI.SDSE.COL.0010
User Requirement Reference ID	T2S.12.250, T2S.14.550, T2S.16.898

5 The *Query Collateralisation Eligibility* function shall provide the facility to query

the eligibility of securities or securities account for auto-collateralisation with a specific NCB or
 payment/settlement bank;

or the list of NCBs and payment/settlement banks that have defined securities as eligible for auto collateralisation;

or the list of securities the NCBs or payment/settlement banks have defined as eligible for auto collateralisation

12 This function must allow the user to query static data (e.g., party, securities account, securities) and lists of

valid value for all other search criteria. It must perform validations on the entered static data criteria andother selection criteria to ensure that the user has input valid values.

15 **4.7.3.2 Display Eligible Securities List**

Function Name	Display Eligible Securities List
Function Reference ID	T2S.GUI.SDSE.COL.0020
User Requirement Reference ID	T28.12.250

16 The Display Eligible Securities List function shall display the set of securities (e.g., all securities eligible for

17 auto-collateralisation with either central banks or payment/settlement banks) that fulfil the selection criteria



- 1 (e.g., party identifier of the credit provider), specified by the user in the Query Collateralisation Eligibility
- 2 function.

3 4.7.3.3 Display NCB and Payment/Settlement Bank List

Function Name	Display NCB and Payment/Settlement Bank List
Function Reference ID	T2S.GUI.SDSE.COL.0030
User Requirement Reference ID	T28.12.250

4 The Display NCB and Payment/Settlement Bank List function shall display the set of NCB and

5 payment/settlement banks (e.g., all parties that have defined a security as eligible for auto-collateralisation

6 operations) that fulfil the selection criteria (e.g., security identifier), specified by the user in the Query

7 *Collateralisation Eligibility* function.

8 **4.7.3.4** Display Collateralisation Eligibility Details

Function Name	Display Collateralisation Eligibility Details
Function Reference ID	T2S.GUI.SDSE.COL.0040
User Requirement Reference ID	T2S.12.250

9 The Display Collateralisation Eligibility Details function shall display the eligibility of securities or

10 securities account for auto-collateralisation with either central banks or payment/settlement banks.

11 The function must allow the user to branch into additional functions of the user interface for

12 • amending the auto-collateralisation eligibility details;

13 • and deleting the auto-collateralisation eligibility

14 4.7.3.5 Amend Collateralisation Eligibility Details

Function Name	Amend Collateralisation Eligibility Details
Function Reference ID	T2S.GUI.SDSE.COL.0050
User Requirement Reference ID	T2S.12.250

15 The Amend Collateralisation Eligibility Details function shall provide the facility to edit details of a

16 collateral eligibility definition for a securities account. The function allows to update the valid-to date to

17 close the collateral eligibility of the securities account. The user must be able to access this function by

18 executing an amend option on the *Display Collateralisation Eligibility Detail* function.

19 **4.7.3.6 Delete Collateralisation Eligibility**

Function Name	Delete Collateralisation Eligibility
Function Reference ID	T2S.GUI.SDSE.COL.0060
User Requirement Reference ID	T2S.12.250

Version: 2.1

Status: Final



- 1 The *Delete Collateralisation Eligibility* function shall provide the facility to delete a collateral eligibility
- 2 definition for a security or securities account. The function allows to delete the collateral eligibility of the
- 3 securities account eligible in the past. The user must be able to access this function by executing the delete
- 4 option on the Display Collateralisation Eligibility Detail function.

5 4.7.3.7 Add Collateralisation Eligibility

Function Name	Add Collateralisation Eligibility
Function Reference ID	T2S.GUI.SDSE.COL.0070
User Requirement Reference ID	T2S.12.250, T2S.16.898, T2S.16.899, T2S.16.900

- 6 The Add Collateralisation Eligibility function shall provide the user with the facility to add collateralisation
- 7 eligibility definition for a security or securities account in T2S. It must allow the user to input values for
- 8 mandatory and optional attributes for creation of collateralisation eligibility. The function must perform
- 9 validations on the entered data to ensure that the user has input valid values and consistent data.

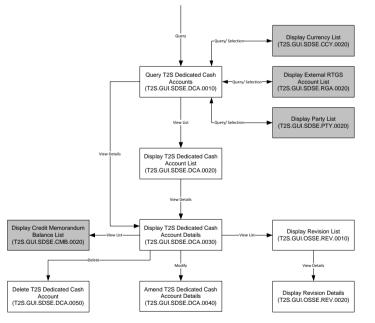
10 4.8 T2S Dedicated Cash Account Reference Data

11 **4.8.1 Description**

12 The user interface requirements in this section specify the functions and their association framework that

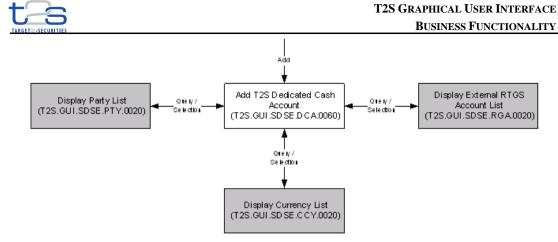
13 T2S must provide for query and maintenance of T2S dedicated cash account reference data.

14 **4.8.2 User Interface Framework**



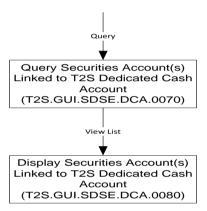
16 Figure 4-15 T2S Dedicated Cash Account Query and Maintenance user interface framework

Version: 2.1



- 1
- 2 Figure 4-16 Add T2S Dedicated Cash Account user interface framework

3



4

- 5 Figure 4-17 Securities Account(s) or Party(ies) linked to a T2S Dedicated Cash Accounts user interface
- 6 framework

7 4.8.3 Business Function

8 **4.8.3.1** Query T2S Dedicated Cash Accounts

Function Name	Query T2S Dedicated Cash Accounts
Function Reference ID	T2S.GUI.SDSE.DCA.0010
User Requirement Reference ID	T2S.14.640, T2S.14.650

9 The Query T2S Dedicated Cash Account function shall provide the facility to query all the T2S dedicated

10 cash accounts defined in T2S based on a set of predefined parameters (e.g., party identifier or the party BIC

- 11 of the party owning the account, NCB of the party, T2S dedicated cash accounts, currency, external RTGS
- 12 account).



- 1 This function must allow the user to query static data (e.g., party, system entity, currency, external RTGS
- 2 account) and lists of valid value for all other search criteria (e.g. technical status). It must perform validations
- 3 on the entered static data criteria and other selection criteria to ensure that the user has input valid values.

4 4.8.3.2 Display T2S Dedicated Cash Account List

Function Name	Display T2S Dedicated Cash Account List
Function Reference ID	T2S.GUI.SDSE.DCA.0020
User Requirement Reference ID	T2S.14.640, T2S.14.650

- 5 The Display T2S Dedicated Cash Account List function shall display the set of T2S dedicated cash accounts
- 6 that fulfil the selection criteria, specified by the user in the Query T2S Dedicated Cash Accounts function.
- 7 For each T2S dedicated cash account, the function shall display only key attributes (e.g., party identifier and
- 8 party BIC of the party holding T2S dedicated cash account and T2S dedicated cash account status).
- 9 The function shall allow the user to select a T2S dedicated cash account from the results set and to display
- 10 the details of the T2S dedicated cash account. If the query only returns one valid T2S dedicated cash
- 11 account, then it automatically displays the result on the Display T2S Dedicated Cash Account Details
- 12 function.

13 **4.8.3.3 Display T2S Dedicated Cash Account Details**

Function Name	Display T2S Dedicated Cash Account Details
Function Reference ID	T2S.GUI.SDSE.DCA.0030
User Requirement Reference ID	T2S.14.640

14 The *Display T2S Dedicated Cash Account Details* function shall display all the details of a T2S dedicated 15 cash account.

- 16 The function must allow the user to branch into additional functions of the user interface for
- 17 display list of credit memorandum balance (CMB) associated with the T2S dedicated cash account
- 18 amending the T2S dedicated cash account details;
- 19 deleting the T2S dedicated cash account;
- 20 and accessing the revision history of the T2S dedicated cash account

21 4.8.3.4 Amend T2S Dedicated Cash Account Details

Function Name	Amend T2S Dedicated Cash Account Details
Function Reference ID	T2S.GUI.SDSE.DCA.0040
User Requirement Reference ID	T2S.16.620, T2S.12.250

- 1 The Amend T2S Dedicated Cash Account Details function shall provide the facility to edit details of a T2S
- 2 dedicated cash account. The function allows the users to update the attribute "close date" of a T2S dedicated
- 3 cash account and close the account
- 4 The user must be able to access this function by executing an amend option on the Display T2S Dedicated
- 5 Cash Account Detail function.

6 4.8.3.5 Delete T2S Dedicated Cash Account

Function Name	Delete T2S Dedicated Cash Account
Function Reference ID	T2S.GUI.SDSE.DCA.0050
User Requirement Reference ID	T2S.12.250

- 7 The *Delete T2S Dedicated Cash Account* function shall provide the facility to delete a T2S dedicated cash
- 8 account. The user must be able to access this function by executing the delete option on the *Display T2S*
- 9 Dedicated Cash Account Detail function. The function validates to ensure that the T2S dedicated cash
- 10 account is closed and no client of the payment/settlement bank (owning the T2S dedicated cash account) has
- 11 the authorisation to use the T2S dedicated cash account for securities settlement purpose.

12 4.8.3.6 Add T2S Dedicated Cash Account

Function Name	Add T2S Dedicated Cash Account
Function Reference ID	T2S.GUI.SDSE.DCA.0060
User Requirement Reference ID	T2S.16.610, T2S.12.250

13 The Add T2S Dedicated Cash Account function shall provide the user with the facility to add new T2S

14 dedicated cash account in T2S.

- 15 It must allow the user to input values for mandatory and optional attributes for creation of a T2S dedicated
- 16 cash account. This function must allow the user to query and select static data (e.g., payment bank owning
- 17 the T2S dedicated cash account), currency and external RTGS accounts). The function must perform
- 18 validations on the entered data to ensure that the user has input valid values and consistent data.

19 4.8.3.7 Query Securities Account(s) Linked to T2S Dedicated Cash Account

Function Name	Query Securities Account(s) Linked to T2S Dedicated Cash Account
Function Reference ID	T2S.GUI.SDSE.DCA.0070
User Requirement Reference ID	T2S.14.665

20 The Query Securities Account(s) Linked to T2S Dedicated Cash Account function shall provide the facility to

- 21 query all the securities accounts linked to a T2S dedicated cash account, based on a set of predefined
- 22 parameters (e.g., T2S dedicated cash account).



1 This function must allow the user to query static data and lists of valid value for all other search criteria. It

must perform validations on the entered static data criteria and other selection criteria to ensure that the user
has input valid values.

4 4.8.3.8 Display Securities Account(s) Linked to T2S Dedicated Cash Account

Function Name	Display Securities Account(s) Linked to T2S Dedicated Cash Account
Function Reference ID	T2S.GUI.SDSE.DCA.0080
User Requirement Reference ID	T2S.14.665

5 The Display Securities Account(s) Linked to T2S Dedicated Cash Account function shall display the set of

6 securities accounts linked to a T2S dedicated cash account, that fulfil the selection criteria specified by the

7 user in the Query Securities Account(s) Linked to T2S Dedicated Cash Account function. The function

8 displays of the securities and T2S dedicated cash accounts e.g., securities account identifier, associated T2S

9 dedicated cash account ,Valid From, Valid To, Type of link (collateral or settlement).

10 4.9 External RTGS Account Reference Data

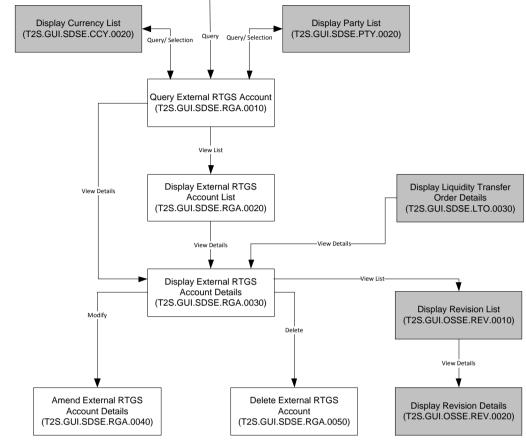
11 4.9.1 Description

12 The user interface requirements in this section specify the functions and their association framework that

13 T2S must provide for query and maintenance of external RTGS accounts



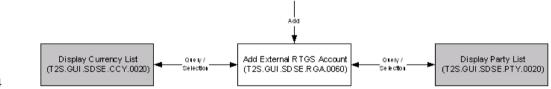
1 4.9.2 User Interface Framework



2

3

Figure 4-18 External RTGS Account Query and Maintenance user interface framework



4

5 Figure 4-19 Add External RTGS Account user interface framework

6 **4.9.3 Business Function**

7 4.9.3.1 Query External RTGS Account

Function Name	Query External RTGS Account
Function Reference ID	T2S.GUI.SDSE.RGA.0010
User Requirement Reference ID	T2S.12.250

Version: 2.1

Status: Final



- 1 The Query External RTGS Account function shall provide the facility to query all the external RTGS
- 2 accounts defined by the NCBs in T2S based on a set of predefined parameters (e.g., system entity identifier,
- 3 party identifier of the NCB or payment bank linked to the RTGS account, RTGS system).
- 4 This function must allow the user to query static data (e.g., party, currency) and lists of valid value for all
- 5 other search criteria. It must perform validations on the entered static data criteria and other selection criteria
- 6 to ensure that the user has input valid values.

7 **4.9.3.2 Display External RTGS Account List**

Function Name	Display External RTGS Account List
Function Reference ID	T2S.GUI.SDSE.RGA.0020
User Requirement Reference ID	T2S.12.250

8 The Display External RTGS Account List function shall display the set of external RTGS accounts that fulfil

9 the selection criteria, specified by the user in the *Query External RTGS Accounts* function. For each external

- 10 RTGS account, the function shall display only key attributes (e.g., external RTGS account identifier, RTGS
- 11 system and RTGS Account status).
- 12 The function shall allow the user to select an external RTGS account from the results set and to display the
- 13 details of the external RTGS account. If the query only returns one valid external RTGS account, then it
- 14 automatically displays the result on the *Display External RTGS Account Details* function.

15 **4.9.3.3 Display External RTGS Account Details**

Function Name	Display External RTGS Account Details
Function Reference ID	T2S.GUI.SDSE.RGA.0030
User Requirement Reference ID	T2S.12.250

- 16 The *Display External RTGS Account Details* function shall display all the details of an external RTGS 17 account.
- 18 The function must allow the user to branch into additional functions of the user interface for
- 19 amending the external RTGS account details;
- 20 deleting the external RTGS account;
- 21 and accessing the revision history of the external RTGS account

22 4.9.3.4 Amend External RTGS Account Details

Function Name	Amend External RTGS Account Details
Function Reference ID	T2S.GUI.SDSE.RGA.0040
User Requirement Reference ID	T2S.16.657, T2S.12.250



- 1 The Amend External RTGS Account Details function shall provide the facility to edit details of an external
- 2 RTGS account.
- 3 The user must be able to access this function by executing an amend option on the Display External RTGS
- 4 Account Details function.

5 4.9.3.5 Delete External RTGS Account

Function Name	Delete External RTGS Account
Function Reference ID	T2S.GUI.SDSE.RGA.0050
User Requirement Reference ID	T2S.12.250

6 The Delete External RTGS Account function shall provide the facility to delete an external RTGS account.

7 The user must be able to access this function by executing the delete option on the Display External RTGS

8 Account Details function.

9 4.9.3.6 Add External RTGS Account

Function Name	Add External RTGS Account
Function Reference ID	T2S.GUI.SDSE.RGA.0060
User Requirement Reference ID	T2S.16.656, T2S.12.250

10 The Add External RTGS Account function shall provide the user with the facility to add new external RTGS

11 account in T2S.

12 It must allow the user to input values for mandatory and optional attributes for creation of an external RTGS

13 account. This function must allow the user to query and select static data (e.g., payment bank with which the

- 14 NCB has a relationship, currency). The function must perform validations on the entered data to ensure that
- 15 the user has input valid values and consistent data.

16 4.10 Intraday Restrictions Reference Data

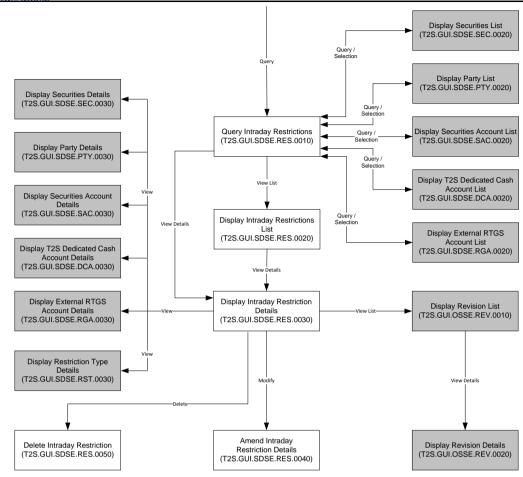
17 4.10.1 Description

18 The user interface requirements in this section specify the functions and their association framework that

19 T2S must provide for query and maintenance of intraday restrictions.

20 4.10.2 User Interface Framework



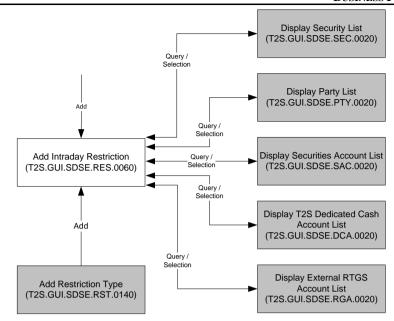


1

2

3 Figure 4-20 Intraday Restrictions Query and Maintenance user interface framework





1

6

7

2 Figure 4-21 Add Intraday Restriction user interface framework

3 4.10.3 Business Function

4 4.10.3.1 Query Intraday Restrictions

Function Name	Query Intraday Restrictions
Function Reference ID	T2S.GUI.SDSE.RES.0010
User Requirement Reference ID	T2S.14.567

5 The Query Intraday Restrictions function shall provide the facility to query all the intraday restrictions set up

by the T2S Operator, CSD and NCB in T2S, based on a set of predefined parameters. The function allows the users to query intraday restrictions defined for the following business objects

- 8 Securities;
- 9 Party;
- 10 Securities Account;
- 11 T2S Dedicated Cash Account;
- 12 and External RTGS Account

13 This function must allow the user to query static data (e.g., party, securities, T2S dedicated cash account,

14 securities account, external RTGS account) and lists of valid value for all other search criteria (e.g.,

restriction type). It must perform validations on the entered static data criteria and other selection criteria to

16 ensure that the user has input valid values.



1 4.10.3.2 Display Intraday Restrictions List

Function Name	Display Intraday Restrictions List
Function Reference ID	T2S.GUI.SDSE.RES.0020
User Requirement Reference ID	T2S.14.567

2 The Display Intraday Restrictions List function shall display the set of intraday restrictions that fulfil the

3 selection criteria, specified by the user in the *Query Intraday Restrictions* function. The function shall allow

4 the user to select a restriction from the results set and to display the details of the intraday restriction. If the

5 query only returns one valid intraday restriction, then it automatically displays the result on the Display

6 Intraday Restriction Details function.

7 4.10.3.3 Display Intraday Restriction Details

Function Name	Display Intraday Restriction Details
Function Reference ID	T2S.GUI.SDSE.RES.0030
User Requirement Reference ID	

8 The Display Intraday Restriction Details function shall display all the details of a intraday restriction on a

9 securities, party, securities account, T2S dedicated cash account and external RTGS account.

10 The function must allow the user to branch into additional functions of the user interface for

11 • amending the intraday restriction details;

- 12 deleting the intraday restriction;
- display the restriction type details;
- display details of underlying object on which the intraday restriction applies (i.e., party, securities,

15 securities account, T2S dedicated cash account and external RTGS account)

16 • and accessing the revision history of the intraday restriction

17 **4.10.3.4 Amend Intraday Restriction Details**

Function Name	Amend Intraday Restriction Details
Function Reference ID	T2S.GUI.SDSE.RES.0040
User Requirement Reference ID	T2S.16.659,

18 The Amend Intraday Restriction Details function shall provide the facility to edit details of an intraday

19 restriction. The user must be able to access this function by executing an amend option on the Display

20 Intraday Restriction Details function.

21 **4.10.3.5 Delete Intraday Restriction**

Function Name	Delete Intraday Restriction
---------------	-----------------------------

Version: 2.1

Page 69 of 171

Status: Final



Function Reference ID	T2S.GUI.SDSE.RES.0050
User Requirement Reference ID	

- 1 The Delete Intraday Restriction function shall provide the facility to delete an intraday restriction. The user
- 2 must be able to access this function by executing the delete option on the *Display Intraday Restriction*
- 3 *Details* function.

4 4.10.3.6 Add Intraday Restriction

Function Name	Add Intraday Restriction
Function Reference ID	T2S.GUI.SDSE.RES.0060
User Requirement Reference ID	T2S.16.658, T2S.16.680,

5 The Add Intraday Restriction function shall provide the user with the facility to add new intraday restriction

6 in T2S. This business function can be accessed from the *Add Restriction Type* business function because set
7 up of restriction type is pre-requisite to the setup of an intraday restriction in T2S. It must allow the user to

8 input values for mandatory and optional attributes for creation of an intraday restriction. This function must

9 allow the user to query static data (e.g., securities, party, securities account, T2S dedicated cash account,

10 external RTGS account). The function must perform validations on the entered data to ensure that the user

11 has input valid values and consistent data.

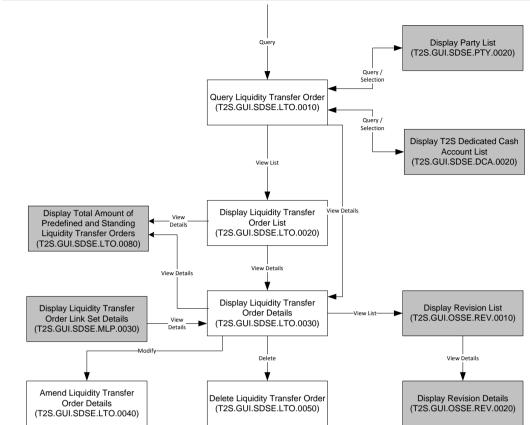
12 4.11 T2S Dedicated Cash Account – Liquidity Transfer Order

13 4.11.1 Description

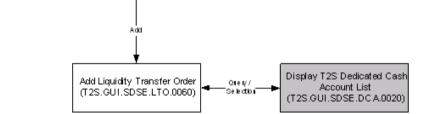
- 14 The user interface requirements in this section specify the functions and their association framework that
- 15 T2S must provide for query and maintenance of liquidity transfer orders.

16 4.11.2 User Interface Framework



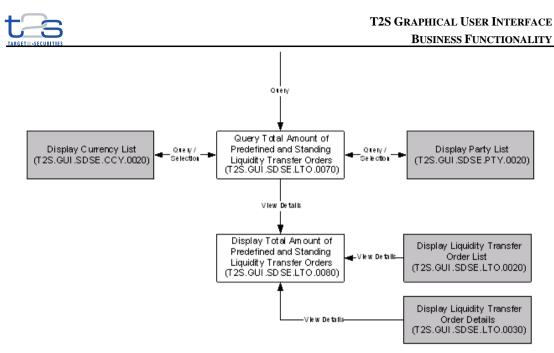


2 Figure 4-22 Liquidity Transfer Order Query and Maintenance user interface framework



3





- 1
- 2 Figure 4-24 Total Amount of Predefined and Standing Liquidity Transfer Order user interface framework

3 4.11.3 Business Function

4 4.11.3.1 Query Liquidity Transfer Orders

Function Name	Query Liquidity Transfer Order
Function Reference ID	T2S.GUI.SDSE.LTO.0010
User Requirement Reference ID	T2S.14.936, T2S.14.937

5 The Query Liquidity Transfer Orders function shall provide the facility to query all the predefined and

6 standing liquidity transfer orders set up in T2S. This function must allow the user to query static data (e.g.,

7 NCB / system entity, payment/settlement bank, T2S dedicated cash account) and lists of valid value for all

8 other search criteria. It must perform validations on the entered static data criteria and other selection criteria

9 to ensure that the user has input valid values.

10 **4.11.3.2 Display Liquidity Transfer Order List**

Function Name	Display Liquidity Transfer Order List
Function Reference ID	T2S.GUI.SDSE.LTO.0020
User Requirement Reference ID	T2S.14.936

11 The Display Liquidity Transfer Order List function shall display the set of liquidity transfer orders that fulfil

12 the selection criteria, specified by the user in the *Query Liquidity Transfer Order List* function. The function

13 shall allow the user to select a liquidity transfer order from the results set and to display the details of the

- 1 liquidity transfer order. If the query only returns one valid liquidity transfer order, then it automatically
- 2 displays the result on the *Display Liquidity Transfer Order Details* function.
- 3 The function must allow the user to branch into the function Display Total Amount of Predefined and
- 4 *Standing Liquidity Transfer Order* for displaying the not executed amount of standing and predefined 5 liquidity transfer orders.
- If *Display Liquidity Transfer Order* business function displays LTOs across all the payment/settlement
 banks of an NCB, then *Display Total Amount of Predefined and Standing Liquidity Transfer Order* business function will display details for the payment/settlement banks of the NCB
- If *Display Liquidity Transfer Order* business function displays LTOs for a specific payment/settlement
 banks, then *Display Total Amount of Predefined and Standing Liquidity Transfer Order* business
 function will display details of only the specific payment/settlement bank
- If *Display Liquidity Transfer Order* business function displays LTOs for a specific T2S dedicated cash
- account of payment/settlement banks, then Display Total Amount of Predefined and Standing Liquidity
- 14 Transfer Order business function will display details of only the specific payment/settlement bank

15 **4.11.3.3 Display Liquidity Transfer Order Details**

Function Name	Display Liquidity Transfer Order Details
Function Reference ID	T2S.GUI.SDSE.LTO.0030
User Requirement Reference ID	T2S.14.937

- 16 The Display Liquidity Transfer Order Details function shall display all the details of a liquidity transfer
- 17 order. The function must allow the user to branch into additional functions of the user interface for
- 18 amending the liquidity transfer order details;
- 19 deleting the liquidity transfer order;
- 20 and accessing the revision history of the liquidity transfer order

21 4.11.3.4 Amend Liquidity Transfer Order Details

Function Name	Amend Liquidity Transfer Order Details
Function Reference ID	T2S.GUI.SDSE.LTO.0040
User Requirement Reference ID	T2S.12.250

- 22 The Amend Liquidity Transfer Order Details function shall provide the facility to edit details of a liquidity
- transfer order. The user must be able to access this function by executing an amend option on the *Display*
- 24 Liquidity Transfer Order Details function.

25 4.11.3.5 Delete Liquidity Transfer Order

Function Name	Delete Liquidity Transfer Order
Function Reference ID	T2S.GUI.SDSE.LTO.0050



User Requirement Reference ID	T2S.12.250

- 1 The Delete Liquidity Transfer Order function shall provide the facility to delete a liquidity transfer order.
- 2 The user must be able to access this function by executing the delete option on the Display Liquidity
- 3 Transfer Order Details function.

4 4.11.3.6 Add Liquidity Transfer Order

Function Name	Add Liquidity Transfer Order
Function Reference ID	T2S.GUI.SDSE.LTO.0060
User Requirement Reference ID	T2S.16.660, T2S.12.250

5 The Add Liquidity Transfer Order function shall provide the user with the facility to add new liquidity

6 transfer order in T2S. It must allow the user to input values for mandatory and optional attributes for creation

7 of a liquidity transfer order. This function must allow the user to query static data (e.g., T2S dedicated cash

- 8 account). The function must perform validations on the entered data to ensure that the user has input valid
- 9 values and consistent data.

10 4.11.3.7 Query Total Amount of Predefined and Standing Liquidity Transfer Orders

Function Name	Query Total Amount of Predefined and Standing Liquidity Transfer Order
Function Reference ID	T2S.GUI.SDSE.LTO.0070
User Requirement Reference ID	T2S.14.938

11 The Query Total Amount of Predefined and Standing Liquidity Transfer Order function shall provide the

12 facility to query the total amount of not yet executed predefined and standing liquidity orders. This function

13 must allow the user to query static data (e.g., party, currency) and lists of valid value for all other search

14 criteria. It must perform validations on the entered static data criteria and other selection criteria to ensure

15 that the user has input valid values.

16 4.11.3.8 Display Total Amount of Predefined and Standing Liquidity Transfer Orders

Function Name	Display Total Amount of Predefined and Standing Liquidity Transfer Orders
Function Reference ID	T2S.GUI.SDSE.LTO.0080
User Requirement Reference ID	T2S.14.938

The *Display Total Amount of Predefined and Standing Liquidity Transfer Orders* function shall display the execution summary of the liquidity transfer orders defined in T2S that fulfil the selection criteria, specified by the user in the *Query Total Amount of Predefined and Standing Liquidity Transfer Orders*. The function must display the

- 20 must display the
- total amount of all the individual liquidity transfer orders;

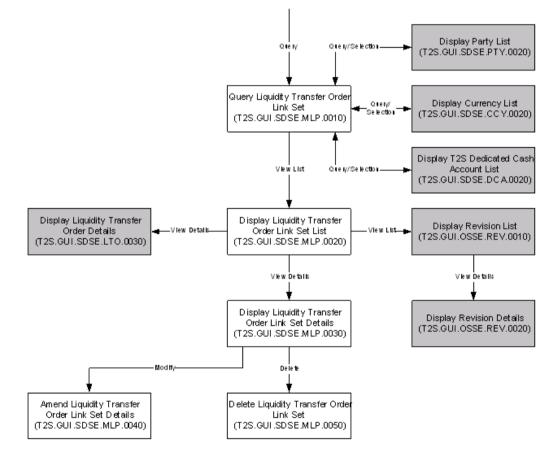


- 1 and the total amount of predefined and standing liquidity transfer order that have not been
- 2 executed.

3 4.12 Multiple Liquidity Providers

- 4 **4.12.1 Description**
- 5 The user interface requirements in this section specify the functions and their association framework that
- 6 T2S must provide for query and maintenance of multiple liquidity providers associated with a T2S Dedicated
- 7 Cash Account.

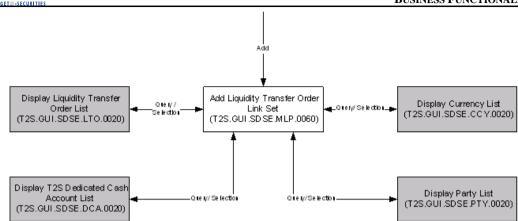
8 4.12.2 User Interface Framework



9

10 Figure 4-25 Liquidity Transfer Order Link Set Query and Maintenance user interface framework





1

2 Figure 4-26 Add Liquidity Transfer Order Link Set user interface framework

3 4.12.3 Business Function

4 4.12.3.1 Query Liquidity Transfer Order Link Set

Function Name	Query Liquidity Transfer Order Link Set
Function Reference ID	T2S.GUI.SDSE.MLP.0010
User Requirement Reference ID	T2S.14.975

5 The Query Liquidity Transfer Order Link Set function shall provide the facility to query the sets of

6 sequenced liquidity transfer orders. This function must allow the user to query static data (e.g., NCB / system

7 entity, payment/settlement bank, T2S dedicated cash account, currency) and lists of valid value for all other

8 search criteria. It must perform validations on the entered static data criteria and other selection criteria to

9 ensure that the user has input valid values.

10 4.12.3.2 Display Liquidity Transfer Order Link Set List

Function Name	Display Liquidity Transfer Order Link Set List
Function Reference ID	T2S.GUI.SDSE.MLP.0020
User Requirement Reference ID	T2S.14.975

The *Display Liquidity Transfer Order Link Set List* function shall display the set of liquidity transfer order link sets that fulfil the selection criteria, specified by the user in the *Query Liquidity Transfer Order Link Set* function. The function shall allow the user to select a liquidity transfer order link set from the results set and to display the details of the liquidity transfer order link set. If the query only returns one valid liquidity

15 transfer order link set, then it automatically displays the result on the Display Liquidity Transfer Order Link

16 Set Details function.

17 4.12.3.3 Display Liquidity Transfer Order Link Set Details

Function Name	Display Liquidity Transfer Order Link Set Details	
17 1 0 1	D = ((151	C T' 1



Function Reference ID	T2S.GUI.SDSE.MLP.0030
User Requirement Reference ID	T2S.14.939

The *Display Liquidity Transfer Order Link Set Details* function shall display the list of liquidity transfer orders in a link set. This function shall display the key data elements for each liquidity transfer order (e.g., liquidity transfer order link identifier, liquidity transfer order identifier, transfer sequence). The function must display all the details of each liquidity transfer order in the link set if the user has specified in the selection criteria. The function must allow the user to branch into additional functions of the user interface for

- 7 amending the liquidity transfer order link set details;
- 8 deleting the liquidity transfer order link set;
- 9 accessing the revision history of the liquidity transfer order link set
- 10 and displaying the liquidity transfer order details (if the user has not specified in the Query
- 11 Liquidity Transfer Order Link Set function to return all the attributes of a liquidity transfer order)

12 4.12.3.4 Amend Liquidity Transfer Order Link Set Details

Function Name	Amend Liquidity Transfer Order Link Set Details
Function Reference ID	T2S.GUI.SDSE.MLP.0040
User Requirement Reference ID	T2S.12.250

13 The Amend Liquidity Transfer Order Link Set Details function shall provide the facility to edit details of a

14 liquidity transfer order link set. The user must be able to access this function by executing an amend option

15 on the Display Liquidity Transfer Order Link Set Details function. The function must allow the users to

update valid-to date for closing a liquidity transfer order link set (the individual liquidity transfer
 orders still remain active); and

add, modify (changing the sequence of liquidity transfer order in a link set) and delete liquidity
 transfer orders to/in a link set

20 4.12.3.5 Delete Liquidity Transfer Order Link Set

Function Name	Delete Liquidity Transfer Order Link Set
Function Reference ID	T2S.GUI.SDSE.MLP.0050
User Requirement Reference ID	T2S.12.250

21 The Delete Liquidity Transfer Order Link Set function shall provide the facility to delete a liquidity transfer

order link set. The user must be able to access this function by executing the delete option on the *Display*

Liquidity Transfer Order Link Set Details function. The function must not result in the deletion of the
 individual liquidity transfer orders.



1 4.12.3.6 Add Liquidity Transfer Order Link Set

Function Name	Add Liquidity Transfer Order Link Set
Function Reference ID	T2S.GUI.SDSE.MLP.0060
User Requirement Reference ID	T2S.16.661, T2S.16.662, T2S.12.250

2 The Add Liquidity Transfer Order Link Set function shall provide the user with the facility to add new

liquidity transfer order link set in T2S. It must allow the user to input values for mandatory and optional
attributes for creation of a liquidity transfer order link set. This function must allow the user to query static
data (e.g., party, T2S dedicated cash account, liquidity transfer orders). The function must perform
validations on the entered data to ensure that the user has input valid values and consistent data.

7 4.13 Limits

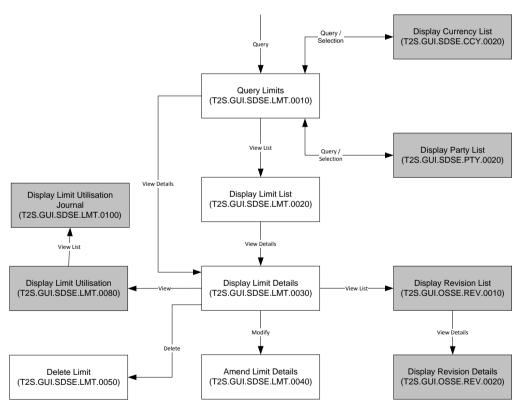
8 4.13.1 Description

9 The user interface requirements in this section specify the functions and their association framework that

10 T2S must provide for query and maintenance of limits.

11 4.13.2 User Interface Framework

12



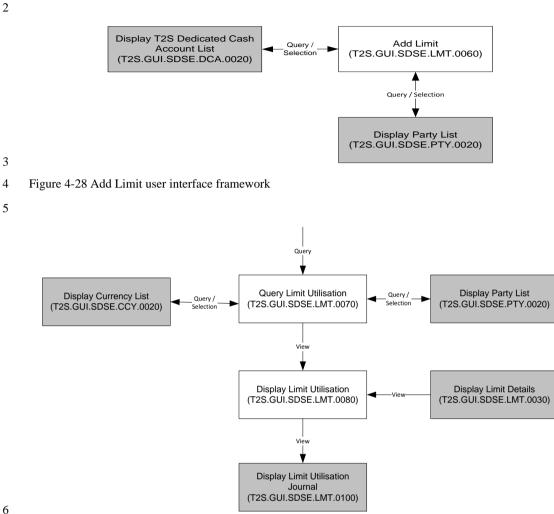
Version: 2.1

13





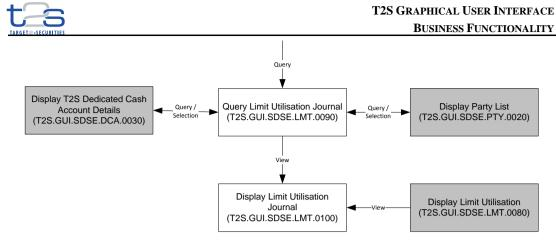




6

7 Figure 4-29 Limit Utilisation Query user interface framework

8



1

2 Figure 4-30 Limit Utilisation Journal Query user interface framework

3 4.13.3 Business Function

4 **4.13.3.1** Query Limits

Function Name	Query Limits
Function Reference ID	T2S.GUI.SDSE.LMT.0010
User Requirement Reference ID	T2S.14.930

5 The Query Limits function shall provide the facility to query the limits. This function must allow the user to

6 query static data (e.g., party as credit consumer, currency) and lists of valid value for all other search criteria.

- 7 It must perform validations on the entered static data criteria and other selection criteria to ensure that the
- 8 user has input valid values.

9 4.13.3.2 Display Limit List

Function Name	Display Limit List
Function Reference ID	T2S.GUI.SDSE.LMT.0020
User Requirement Reference ID	T2S.14.930

10 The *Display Limit List* function shall display the set of limits that fulfil the selection criteria, specified by the

11 user in the *Query Limit* function. The function shall display the key attributes of a limit (e.g., limit identifier,

12 NCB, credit consumer and credit provider). The function shall allow the user to select a limit from the results

13 set and to display the details of the limit. If the query only returns one valid limit, then it automatically

14 displays the result on the Display Limit Details function.

15 4.13.3.3 Display Limit Details

Function Name	Display Limit Details
Function Reference ID	T2S.GUI.SDSE.LMT.0030
User Requirement Reference ID	T2S.14.930

Version: 2.1

Page 80 of 171



- 1 The *Display Limit Details* function shall display all the details of a limit. The function must allow the user to
- 2 branch into additional functions of the user interface for
- 3 amending the limit details;
- 4 deleting the limit;
- 5 accessing the revision history of the limit
- 6 and displaying the limit utilisation

7 4.13.3.4 Amend Limit Details

Function Name	Amend Limit Details
Function Reference ID	T2S.GUI.SDSE.LMT.0040
User Requirement Reference ID	T2S.12.250

8 The Amend Limit Details function shall provide the facility to edit details of a limit. The user must be able to

9 access this function by executing an amend option on the *Display Limit Details* function.

10 **4.13.3.5 Delete Limit**

Function Name	Delete Limit
Function Reference ID	T2S.GUI.SDSE.LMT.0050
User Requirement Reference ID	T2S.12.250

11 The Delete Limit function shall provide the facility to delete a limit. The user must be able to access this

12 function by executing the delete option on the *Display Limit Details* function.

13 **4.13.3.6 Add Limit**

Function Name	Add Limit
Function Reference ID	T2S.GUI.SDSE.LMT.0060
User Requirement Reference ID	T2S.10.086, T2S.12.250

14 The Add Limit function shall provide the user with the facility to add new limit in T2S. It must allow the user

15 to input values for mandatory and optional attributes for creation of a limit. This function must allow the user

- 16 to query static data (e.g., party, T2S dedicated cash account). The function must perform validations on the
- 17 entered data to ensure that the user has input valid values and consistent data.

18 4.13.3.7 Query Limit Utilisation

Function Name	Query Limit Utilisation
Function Reference ID	T2S.GUI.SDSE.LMT.0070
User Requirement Reference ID	T2S.14.935



- 1 The *Query Limit Utilisation* function shall provide the facility to query the utilisation of limits. This function
- 2 must allow the user to query static data (e.g., party as credit consumer, limit, currency) and lists of valid
- 3 value for all other search criteria (e.g., limit type). It must perform validations on the entered static data
- 4 criteria and other selection criteria to ensure that the user has input valid values.

5 4.13.3.8 Display Limit Utilisation

Function Name	Display Limit Utilisation
Function Reference ID	T2S.GUI.SDSE.LMT.0080
User Requirement Reference ID	T2S.14.935

- 6 The Display Limit Utilisation function shall display the set of limits and their utilisations that fulfil the
- 7 selection criteria, specified by the user in the *Query Limit Utilisation* function. The function shall display
- 8 both the limit utilisation and the remaining headroom along with other limit attributes The function shall
- 9 allow the user to select a limit utilisation from the results set and to display the details of the limit utilisation
- 10 journal.

11 4.13.3.9 Query Limit Utilisation Journal

Function Name	Query Limit Utilisation Journal
Function Reference ID	T2S.GUI.SDSE.LMT.0090
User Requirement Reference ID	T2S.14.933

- 12 The *Query Limit Utilisation Journal* function shall provide the facility to query the limit utilisation journal.
- 13 This function must allow the user to query static data (e.g., party as credit consumer, limit, T2S dedicated
- 14 cash account) and lists of valid value for all other search criteria (e.g., limit type). It must perform validations
- 15 on the entered static data criteria and other selection criteria to ensure that the user has input valid values.

16**4.13.3.10Display Limit Utilisation Journal**

Function Name	Display Limit Utilisation Journal
Function Reference ID	T2S.GUI.SDSE.LMT.0100
User Requirement Reference ID	T2S.14.933

17 The Display Limit Utilisation Journal function shall display the details of the limit utilisation journal that

- 18 fulfil the selection criteria, specified by the user in the Query Limit Utilisation Journal function. The
- 19 function shall display the details of the transactions that utilise the limit. The function must allow the users to
- 20 select a limit journal entry and display details of the transaction.



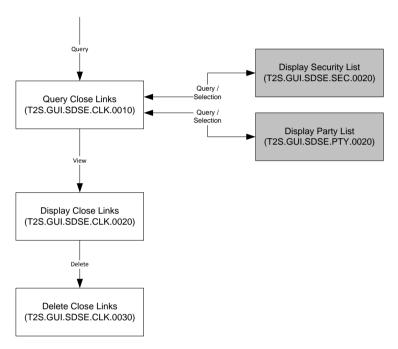
1 4.14 Close Links

2 4.14.1 Description

- 3 The user interface requirements in this section specify the functions and their association framework that
- 4 T2S must provide for query and maintenance of close links.

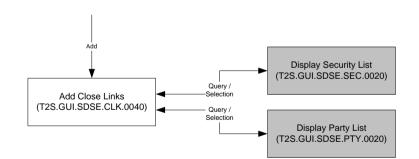
5 4.14.2 User Interface Framework

6



7

- 8 Figure 4-31 Close Links Query and Maintenance user interface framework
- 9



10

11 Figure 4-32 Add Close Links user interface framework



1 4.14.3 Business Function

2 4.14.3.1 Query Close Links

Function Name	Query Close Links
Function Reference ID	T2S.GUI.SDSE.CLK.0010
User Requirement Reference ID	T2S.12.250

3 The *Query Close Links* function shall provide the facility to query the close links by

4 • the party identifier of the NCB that has set up the close link;

- 5 or the party identifier of the financial market participant that has the close link;
- 6 or the security identifier .
- 7 This function must allow the user to query static data (e.g., party, security) and lists of valid value for all

8 other search criteria. It must perform on the entered static data criteria and other selection criteria to ensure

9 that the user has input valid values.

10 4.14.3.2 Display Close Links

Function Name	Display Close Links
Function Reference ID	T2S.GUI.SDSE.CLK.0020
User Requirement Reference ID	T2S.12.250

11 The Display Close Links function shall display the set of close links that fulfil the selection criteria, specified

12 by the user in the *Query Links* function. The function shall display the key attributes of a close links (e.g.,

13 technical identifier of the close link, security identifier, the party identifier of the party having the close link

14 and party identifier of the NCB that has set up the close link). The function must allow the user to branch

15 into Amend Close Link for amending a close link and Delete Close Link for deleting a close link.

16 4.14.3.3 Delete Close Link

Function Name	Delete Close Link
Function Reference ID	T2S.GUI.SDSE.CLK.0030
User Requirement Reference ID	T2S.12.250

17 The *Delete Close Link* function shall provide the facility to delete a close link. The user must be able to

18 access this function by executing the delete option on the *Display Close Links* function.

19 **4.14.3.4 Add Close Link**

Function Name	Add Close Link
Function Reference ID	T2S.GUI.SDSE.CLK.0040
User Requirement	T2S.16.690, T2S.12.250

Version: 2.1

Page 84 of 171

TARGETE-SECURITIES	T2S GRAPHICAL USER INTERFACE Business Functionality
Reference ID	
The Add Close Link function	a shall provide the user with the facility to add new close link in T2S. It must
allow the user to input values	for mandatory and optional attributes for creation of a close link. This function

3 must allow the user to query static data (e.g., party, security). The function must perform validations on the

- 4 entered data to ensure that the user has input valid values and consistent data.
- 5

1 2

6 4.15 CSD Account Link

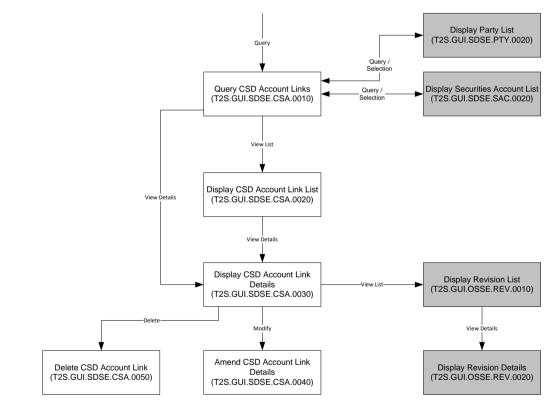
7 4.15.1 Description

8 The user interface requirements in this section specify the functions and their association framework that

9 T2S must provide for query and maintenance of CSD Account Link for cross CSD settlement.

10 4.15.2 User Interface Framework

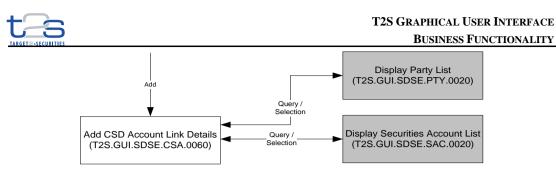
11





13 Figure 4-33 CSD Account Link Query and Maintenance user interface framework

14



1

2 Figure 4-34 Add CSD Account Link user interface framework

3 4.15.3 Business Function

4 4.15.3.1 Query CSD Account Link

Function Name	Query CSD Account Link
Function Reference ID	T2S.GUI.SDSE.CSA.0010
User Requirement Reference ID	T2S.12.250

5 The Query CSD Accounts Link function shall provide the facility to query the cross CSD account links. This

6 function must allow the user to query static data (e.g., CSD as a party, securities account of the CSD

7 participant) and lists of valid value for all other search criteria. It must perform validations on the entered

8 static data criteria and other selection criteria to ensure that the user has input valid values.

9 4.15.3.2 Display CSD Account Link List

Function Name	Display CSD Account Link List
Function Reference ID	T2S.GUI.SDSE.CSA.0020
User Requirement Reference ID	T2S.12.250

10 The Display CSD Account Link List function shall display the set of CSD account links that fulfil the

11 selection criteria, specified by the user in the *Query CSD Account Link* function. The function shall display

12 the key attributes of CSD Account Link. The function shall allow the user to select a CSD account link from

13 the results set and to display the details of the CSD account link. If the query only returns one valid limit,

14 then it automatically displays the result on the *Display CSD Account Link Details* function.

15 **4.15.3.3 Display CSD Account Link Details**

Function Name	Display CSD Account Link Details
Function Reference ID	T2S.GUI.SDSE.CSA.0030
User Requirement Reference ID	T28.12.250

16 The Display CSD Account Link Details function shall display all the details of a CSD account link. The

17 function must allow the user to branch into additional functions of the user interface for

amending the CSD account link details;



1 • deleting the CSD account link;

2 • and accessing the revision history of the CSD account link

3 4.15.3.4 Amend CSD Account Link Details

Function Name	Amend CSD Account Link Details
Function Reference ID	T2S.GUI.SDSE.CSA.0040
User Requirement Reference ID	T2S.12.250

4 The Amend CSD Account Link Details function shall provide the facility to close a CSD account link by

5 editing the 'Valid To' date. The user must be able to access this function by executing an amend option on

6 the Display CSD Account Link Details function.

7 4.15.3.5 Delete CSD Account Link

Function Name	Delete CSD Account Link
Function Reference ID	T2S.GUI.SDSE.CSA.0050
User Requirement Reference ID	T2S.12.250

8 The Delete CSD Account Link function shall provide the facility to delete a cross CSD account link. The user

9 must be able to access this function by executing the delete option on the Display CSD Account Link Details

10 function.

11 4.15.3.6 Add CSD Account Link

Function Name	Add CSD Account Link
Function Reference ID	T2S.GUI.SDSE.CSA.0060
User Requirement Reference ID	T2S.16.730, T2S.12.250

12 The Add CSD Account Link function shall provide the user with the facility to add new cross CSD account

13 link in T2S. It must allow the user to input values for mandatory and optional attributes for creation of a

14 cross CSD account link. This function must allow the user to query static data (e.g., party, securities

15 account). The function must perform validations on the entered data to ensure that the user has input valid 16 values and consistent data.

17 4.16 Market Specific Attribute Definition

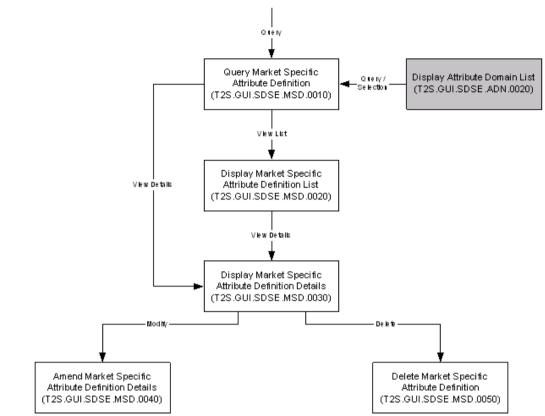
18 **4.16.1 Description**

19 The user interface requirements in this section specify the functions and their association framework that

20 T2S must provide for query and maintenance of market specific attribute definition.



1 **4.16.2** User Interface Framework



2

3 Figure 4-35 Market Specific Attribute Definition Query and Maintenance user interface framework



4

5 Figure 4-36 Add Market Specific Attribute Definition user interface framework

6 4.16.3 Business Function

7 **4.16.3.1 Query Market Specific Attribute Definition**

Function Name	Query Market Specific Attribute Definition
Function Reference ID	T2S.GUI.SDSE.MSD.0010
User Requirement Reference ID	

Version: 2.1



1 The Query Market Specific Attribute Definition function shall provide the facility to query the market

- 2 specific attribute definition. This function must allow the user to query static data (e.g., party, security,
- 3 securities account) and lists of valid value for all other search criteria. It must perform validations on the
- 4 entered static data criteria and other selection criteria to ensure that the user has input valid values.

5 4.16.3.2 Display Market Specific Attribute Definition List

Function Name	Display Market Specific Attribute Definition List
Function Reference ID	T2S.GUI.SDSE.MSD.0020
User Requirement Reference ID	

6 The Display Market Specific Attribute Definition List function shall display the set of market specific

7 attribute definitions that fulfil the selection criteria, specified by the user in the *Query Market Specific*

8 *Attribute Definition* function. The function shall display the key attributes of market specific attribute 9 definition. The function shall allow the user to select a market specific attribute definition from the results set

and to display the details of the market specific attribute definition. If the query only returns one valid market

- 11 specific attribute definition, then it automatically displays the result on the Market Specific Attribute
- 12 Definition Details function.

13 **4.16.3.3 Display Market Specific Attribute Definition Details**

Function Name	Display Market Specific Attribute Definition Details
Function Reference ID	T2S.GUI.SDSE.MSD.0030
User Requirement Reference ID	

14 The Display Market Specific Attribute Definition Details function shall display all the details of a market

- 16 interface for
- 17 amending the market specific attribute definition details;
- 18 deleting the market specific attribute definition;
- 19 and accessing the revision history of the market specific attribute definition

20 4.16.3.4 Amend Market Specific Attribute Definition Details

Function Name	Amend Market Specific Attribute Definition Details
Function Reference ID	T2S.GUI.SDSE.MSD.0040
User Requirement Reference ID	

21 The Amend Market Specific Attribute Definition Details function shall provide the facility to edit details of a

market specific attribute definition. The user must be able to access this function by executing an amend
 option on the *Display Market Specific Attribute Definition Details* function.

specific attribute definition. The function must allow the user to branch into additional functions of the user



1 4.16.3.5 Delete Market Specific Attribute Definition

Function Name	Delete Market Specific Attribute Definition
Function Reference ID	T2S.GUI.SDSE.MSD.0050
User Requirement Reference ID	

2 The Delete Market Specific Attribute Definition function shall provide the facility to delete a market specific

3 definition. The user must be able to access this function by executing the delete option on the *Display Market*

4 Specific Attribute Definition Details function.

5 4.16.3.6 Add Market Specific Attribute Definition

Function Name	Add Market Specific Attribute Definition
Function Reference ID	T2S.GUI.SDSE.MSD.0060
User Requirement Reference ID	T2S.16.750, T2S.16.760, T2S.16.770,

6 The Add Market Specific Attribute Definition function shall provide the user with the facility to add new

market specific attribute definition. It must allow the user to input values for mandatory and optional
attributes for creation of a market specific attribute definition. The function must perform validations on the

9 entered data to ensure that the user has input valid values and consistent data.

10

11 The Attribute Domain is created before the creation of Market Specific Attribute (MSA)._The function

12 allows the user to branch into Add Market Specific Attribute for defining market specific attribute value for

13 reference data objects (securities, party, securities account) associated with the system entity that has define

14 the market specific attribute.

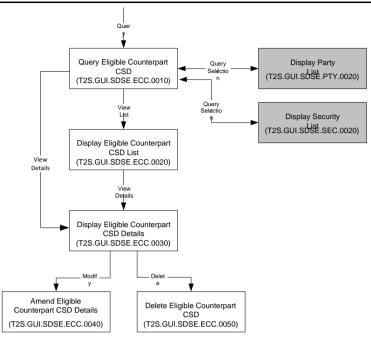
15 **4.17 Eligible Counterpart CSD**

16 **4.17.1 Description**

The user interface requirements in this section specify the functions and their association framework that T2S must provide for query and maintenance of eligible counterpart CSD (combination of CSD and securities or combination of CSD and a set of securities by issue country or combination of CSD and set of securities by issuer CSD). The business object *Eligible Counterpart CSD* consists of the following classes of information:

- 22 Eligible Counterpart CSD
- 23 Eligible Counterpart CSD Securities
- 24 **4.17.2 User Interface Framework**
- 25

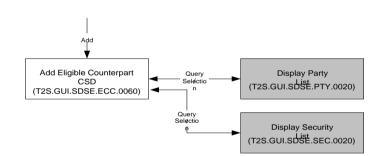




1

2 Figure 4-37 Eligible Counterpart CSD Query and Maintenance user interface framework

3



4

5 Figure 4-38 Add Eligible Counterpart CSD user interface framework

6 4.17.3 Business Function

7 **4.17.3.1 Query Eligible Counterpart CSD**

Function Name	Query Eligible Counterpart CSD
Function Reference ID	T2S.GUI.SDSE.ECC.0010
User Requirement Reference ID	T2S.12.250

8 The Query Eligible Counterpart CSD function shall provide the CSDs the facility to query their counterpart

9 CSD and the securities eligible for settlement vis-à-vis the counterpart CSD. This function must allow the



- 1 user to query static data and lists of valid value for all other search criteria. It must perform validations on the
- 2 entered static data criteria and other selection criteria to ensure that the user has input valid values.

····· ···· ···· ···· ···· ··· ··· ······	
Function Name	Display Eligible Counterpart CSD List
Function Reference ID	T2S.GUI.SDSE.ECC.0020
User Requirement Reference ID	T2S.12.250

3 4.17.3.2 Display Eligible Counterpart CSD List

4 The Display Eligible Counterpart CSD List function shall display the set of CSDs that fulfil the selection

5 criteria, specified by the user in the *Query Eligible Counterpart CSD* function. The function shall allow the

6 user to select an eligible counterpart CSD from the results set and to display the details of the securities

7 eligible for settlement vis-à-vis the counterpart CSD. If the query only returns one valid eligible counterpart

8 CSD, then it automatically displays the result on the Display Eligible Counterpart CSD Details function.

9 4.17.3.3 Display Eligible Counterpart CSD Details

Function Name	Display Eligible Counterpart CSD Details
Function Reference ID	T2S.GUI.SDSE.ECC.0030
User Requirement Reference ID	T2S.12.250

10 The Display Eligible Counterpart CSD Details function shall display for a CSD, all the details of the

11 securities eligible for settlement vis-à-vis the counterpart CSD. The function must allow the user to branch

12 into additional functions of the user interface for

- 13 amending the eligible counterpart CSD details;
- deleting the eligible counterpart CSD;
- 15 and accessing the revision history of the eligible counterpart CSD

16 4.17.3.4 Amend Eligible Counterpart CSD Details

Function Name	Amend Eligible Counterpart CSD Details
Function Reference ID	T2S.GUI.SDSE.ECC.0040
User Requirement Reference ID	T2S.12.250

17 The Amend Eligible Counterpart CSD Details function shall provide CSDs the facility to edit eligible

18 securities for settlement with a specific eligible counterpart CSD. The user must be able to access this

19 function by executing an amend option on the *Display Eligible Counterpart CSD* function.

20 **4.17.3.5 Delete Eligible Counterpart CSD**

Function Name	Delete Eligible Counterpart CSD
Function Reference ID	T2S.GUI.SDSE.ECC.0050
User Requirement	T2S.12.250

Version: 2.1

Page 92 of 171

T2S GRAPHICAL USER INTERFACE BUSINESS FUNCTIONALITY Reference ID

1 The *Delete Eligible Counterpart CSD* function shall provide the facility to delete an eligible counterpart

- 2 CSD. The user must be able to access this function by executing the delete option on the *Display Eligible*
- 3 *Counterpart CSD* function.

4 4.17.3.6 Add Eligible Counterpart CSD

Function Name	Add Eligible Counterpart CSD
Function Reference ID	T2S.GUI.SDSE.ECC.0060
User Requirement Reference ID	T2S.12.250, T2S.16.898, T2S.16.899, T2S.16.900

5 The Add Eligible Counterpart CSD function shall provide the user with the facility to add eligible

6 counterpart CSD. It must allow the user to input values for mandatory and optional attributes for creation of

7 a add eligible counterpart CSD. The function must perform validations on the entered data to ensure that the

8 user has input valid values and consistent data.

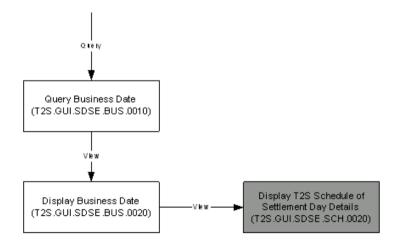
9 4.18 Business Date

10 4.18.1 Description

11 The user interface requirements in this section specify the functions and their association framework that

12 T2S must provide for query of business date

13 4.18.2 User Interface Framework



14

15 Figure 4-39 Business Date Query user interface framework

16 4.18.3 Business Function

17 4.18.3.1 Query Business Date

Function Name	Query Business Date

Version: 2.1

Page 93 of 171



Function Reference ID	T2S.GUI.SDSE.BUS.0010
User Requirement Reference ID	

1 The *Query Business Date* function shall provide the facility to query the T2S business date.

2 4.18.3.2 Display Business Date

Function Name	Display Business Date
Function Reference ID	T2S.GUI.SDSE.BUS.0020
User Requirement Reference ID	

- 3 The Display Business Date function shall display the T2S business date to the user as a response to the
- 4 Query Business Date function. This function must allow the user to branch to Display T2S Schedule of
- 5 Settlement Day Details business function for viewing the current status of T2S schedule and events details
- 6 (i.e., planned time, revised time and effective time)

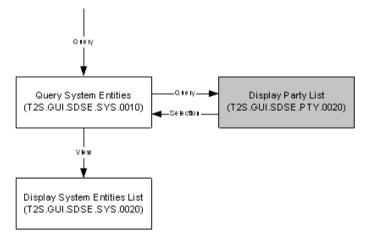
7 4.19 System Entity Management

8 4.19.1 Description

9 The user interface requirements in this section specify the functions and their association framework that

10 T2S must provide for query of system entity

11 4.19.2 User Interface Framework



12

13 Figure 4-40 System Entity Query and Maintenance user interface framework

14 4.19.3 Business Function

15 4.19.3.1 Query System Entities

Function Name	Query System Entities

Version: 2.1

Page 94 of 171



TARGET E-SECONTIES	
Function Reference ID	T2S.GUI.SDSE.SYS.0010
User Requirement Reference ID	T2S.11.090, T2S.11.100, T2S.14.710 , T2S.14.020

- 1 The Query System Entities function shall provide the facility to query system entities stored in T2S. This
- 2 function must allow the user to query static data (e.g., party identifier of the CSD or NCB) and lists of valid
- 3 value for all other search criteria. It must perform validations on the entered static data criteria and other
- 4 selection criteria to ensure that the user has input valid values.

5 4.19.3.2 Display System Entities List

Function Name	Display System Entities List
Function Reference ID	T2S.GUI.SDSE.SYS.0020
User Requirement Reference ID	T2S.11.100, T2S.11.110, T2S.14.710, T2S.14.020

6 The Display System Entities List function shall display the set of system entities that fulfil the selection

7 criteria, specified by the user in the Query System Entities function. This function shall display the key

8 attributes of the system entity (e.g., system entity identifier, system entity name, operating entity, direct

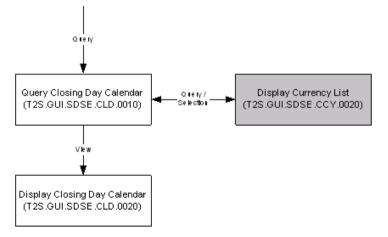
9 holding CSD details and technical identifier of the T2S operator or party identifier of the CSD/ NCB.

10 4.20 Closing Day Calendar

11 4.20.1 Description

- 12 The user interface requirements in this section specify the functions and their association framework that
- 13 T2S must provide for query of closing days for different currencies.

14 **4.20.2 User Interface Framework**



15

16 Figure 4-41 Closing Day Calendar Query and Maintenance user interface framework



1 4.20.3 Business Function

2 4.20.3.1 Query Closing Day Calendar

Function Name	Query Closing Day Calendar
Function Reference ID	T2S.GUI.SDSE.CLD.0010
User Requirement Reference ID	T2S.14.690

3 The Query Closing Day Calendar function shall provide the facility to query the T2S closing day calendar

4 based on one or more settlement currencies

5 4.20.3.2 Display Closing Day Calendar

Function Name	Display Closing Day Calendar
Function Reference ID	T2S.GUI.SDSE.CLD.0020
User Requirement Reference ID	T2S.14.690

6 The Display Closing Day Calendar function shall display the closing day calendar entries that fulfil the

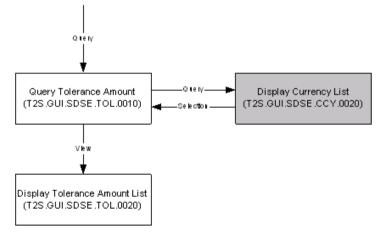
7 selection criteria, specified by the user in the *Query Closing Day Calendar* function.

8 4.21 Tolerance Amount

9 4.21.1 Description

- 10 The user interface requirements in this section specify the functions and their association framework that
- 11 T2S must provide for query of tolerance amounts.

12 4.21.2 User Interface Framework



13

14 Figure 4-42 Tolerance Amount Query and Maintenance user interface framework



1 4.21.3 Business Function

2 4.21.3.1 Query Tolerance Amount

Function Name	Query Tolerance Amount
Function Reference ID	T2S.GUI.SDSE.TOL.0010
User Requirement Reference ID	

3 The Query Tolerance Amount function shall provide the facility to query the tolerance amount for one or

4 more settlement currencies in T2S. This function must allow the user to query static data (e.g., currency) and

5 lists of valid value for all other search criteria. It must perform validations on the entered static data criteria

6 and other selection criteria to ensure that the user has input valid values.

7 4.21.3.2 Display Tolerance Amount List

Function Name	Display Tolerance Amount List
Function Reference ID	T2S.GUI.SDSE.TOL.0020
User Requirement Reference ID	

8 • The Display Tolerance Amount List function shall display the tolerance amounts that fulfil the

9 selection criteria, specified by the user in the *Query Tolerance Amount* function.

10 4.22 Attribute Domain Management

11 **4.22.1 Description**

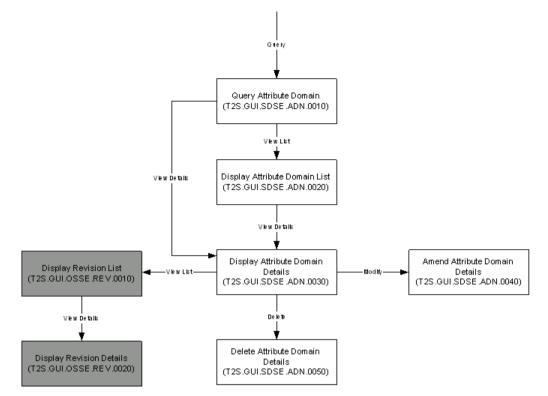
12 The user interface requirements in this section specify the functions and their association framework that

T2S must provide for query and maintenance of attribute domain (T2S.11.270). The business object
 "attribute domain" consists following classes of information:

- 15 attribute domain;
- 16 attribute values;
- 17 reference domains;
- 18 and reference values




1 4.22.2 User Interface Framework



2

3 Figure 4-43 Attribute Domain Query and Maintenance user interface framework



4

5 Figure 4-44 Add Attribute Domain user interface framework

6 4.22.3 Business Function

7 4.22.3.1 Query Attribute Domain

Function Name	Query Attribute Domain
Function Reference ID	T2S.GUI.SDSE.ADN.0010
User Requirement Reference ID	T2S.14.730, T2S.11.280



1 The *Query Attribute Domain* function shall provide the facility to query (by name or technical identifier)

2 attribute domains. The function must perform validations on the entered static data criteria and other

3 selection criteria to ensure that the user has input valid values.

Function Name	Display Attribute Domain List
Function Reference ID	T2S.GUI.SDSE.ADN.0020
User Requirement Reference ID	T2S.14.730, T2S.11.290

4 4.22.3.2 Display Attribute Domain List

5 The Display Attribute Domain List function shall display the list of attribute domains that fulfil the selection

6 criteria, specified by the user in the Query Attribute Domain function. The function shall allow the user to

7 select an attribute domain from the results set and to display the details of the attribute domain. If the query

- 8 only returns one valid attribute domain, then the function automatically displays the Display Attribute
- 9 Domain Details function.

10 4.22.3.3 Display Attribute Domain Details

Function Name	Display Attribute Domain Details
Function Reference ID	T2S.GUI.SDSE.ADN.0030
User Requirement Reference ID	T2S.14.730, T2S.11.290

11 The Display Attribute Domain Details function shall display the details of an attribute domain consisting of

- 12 the following classes of information
- 13 attribute domain;
- 14 attribute value;
- 15 reference domain;
- 16 and reference value
- 17 This function must allow the user to branch into additional functions, depending on the access rights of the
- 18 user for:
- 19 amendment of the attribute domain details;
- 20 and deleting the attribute domain

21 **4.22.3.4 Amend Attribute Domain Details**

Function Name	Amend Attribute Domain Details
Function Reference ID	T2S.GUI.SDSE.ADN.0040
User Requirement Reference ID	T2S.11.310

22 The Amend Attribute Domain Details function shall provide the facility to edit the details of

Version: 2.1

Page 99 of 171



- an attribute domain or change the format of an attribute domain;
- 2 or add, modify or delete attribute value;
- 3 or change the format of a reference domain;
- or add, modify or delete reference value.
- 5 The user must be able to access this function by executing the amend option on the Display Attribute
- 6 *Domain List* function.

7 4.22.3.5 Delete Attribute Domain

Function Name	Delete Attribute Domain Details
Function Reference ID	T2S.GUI.SDSE.ADN.0050
User Requirement Reference ID	T2S.11.320

8 The *Delete Attribute Domain Details* function shall provide the facility to delete an attribute domain.

9 4.22.3.6 Add Attrib	oute Domain
-----------------------	-------------

UI Name	Add Attribute Domain
UI Requirement ID	T2S.GUI.SDSE.ADN.0060
User Requirement Reference ID	T2S.11.200, T2S.11.210, T2S.11.300

10 The *Add Attribute Domain* function shall provide the user with the facility to create a new attribute domain.

11 The function must also provide the facility to add attribute values, reference domains and reference values

12 for an attribute domain. It must allow the user to input values for mandatory and optional attributes for

13 creation of a new attribute domain entry. It must perform validations on the entered data to ensure that the

14 user has input valid values and consistent data.

15 **4.23 Roles and Privileges**

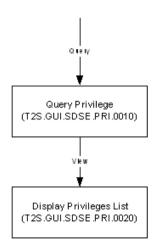
16 **4.23.1 Description**

17 The user interface requirements in this section specify the functions and their association framework that

T2S must provide for query and maintenance of privileges, roles, secured elements, secured element groupsand T2S system users



4.23.2 User Interface Framework 1



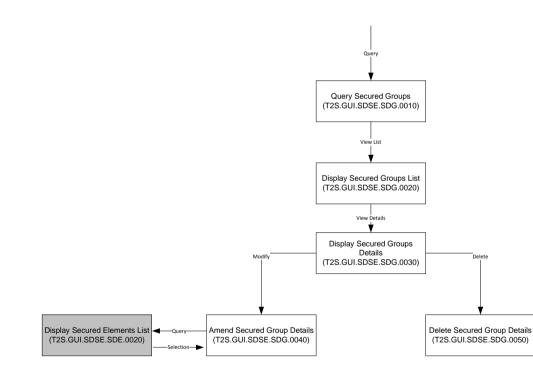
3 Figure 4-45 Privilege Query and Maintenance user interface framework

4

2



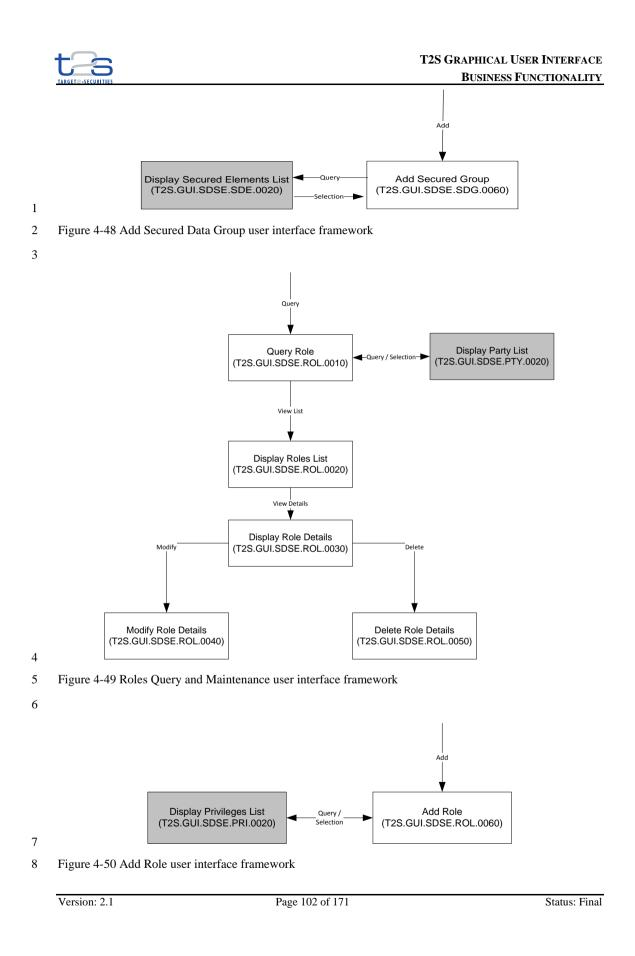




8 Figure 4-47 Secured Data Group Query and Maintenance user interface framework

9

7



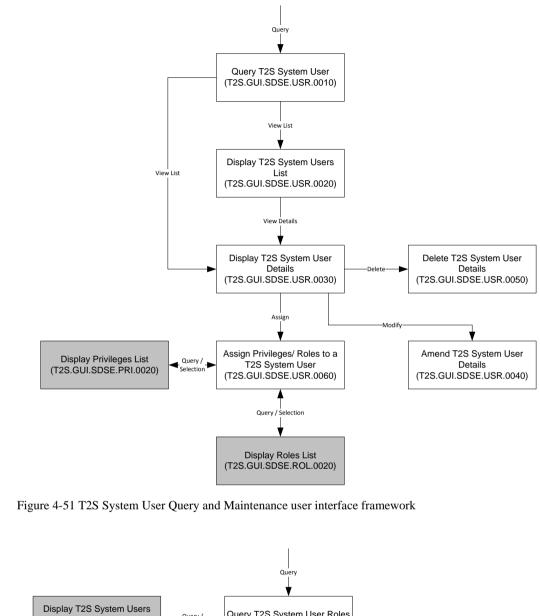


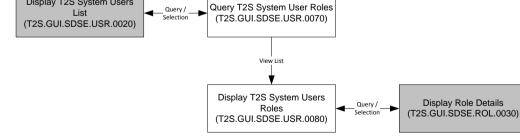
1

2 3

4

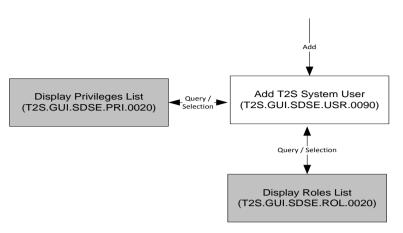
5





6 Figure 4-52 T2S System User Roles Query user interface framework





2

1

3 Figure 4-53 Add T2S System User interface framework

4 4.23.3 Business Function

5 **4.23.3.1 Query Privilege**

Function Name	Query Privilege
Function Reference ID	T2S.GUI.SDSE.PRI.0010
User Requirement Reference ID	T2S.14.740, T2S.14.020, T2S.11.370

6 The *Query Privilege* function shall provide the facility to query system and object privileges.

7 4.23.3.2 Display Privileges List

Function Name	Display Privileges List
Function Reference ID	T2S.GUI.SDSE.PRI.0020
User Requirement Reference ID	T2S.14.740, T2S.14.020, T2S.11.370

8 The Display Privileges List function shall display the list of privileges that fulfil the selection criteria,

9 specified by the user in the *Query Privilege* function.

10

11 4.23.3.3 Display Secured Elements List

Function Name	Display Secured Elements List
Function Reference ID	T2S.GUI.SDSE.SDE.0020
User Requirement Reference ID	T2S.11.375

12 The Display Secured Elements List function shall display the list of secured elements of a specific or all

13 object types that fulfil the selection criteria, specified by the user in the *Query Secured Elements* function.

Version: 2.1

Page 104 of 171



1 4.23.3.4 Query Secured Groups

Function Name	Query Secured Groups
Function Reference ID	T2S.GUI.SDSE.SDG.0010
User Requirement Reference ID	T2S.11.375

2 The *Query Secured Groups* function shall provide the facility to query secured groups in T2S.

3 4.23.3.5 Display Secured Groups List

Function Name	Display Secured Groups List
Function Reference ID	T2S.GUI.SDSE.SDG.0020
User Requirement Reference ID	T28.11.375

4 The Display Secured Groups List function shall display the list of secured groups that fulfil the selection

5 criteria, specified by the user in the *Query Secured Groups* function. The function shall allow the user to

6 select a secured group from the results set and to display the details of the secured group. If the query only

7 returns one valid secured group, then the function automatically displays the *Display Secured Group Details*

8 function.

9 **4.23.3.6 Display Secured Groups Details**

Function Name	Display Secured Groups Details
Function Reference ID	T2S.GUI.SDSE.SDG.0030
User Requirement Reference ID	T2S.11.375

10 The Display Secured Groups Details function shall display the details of secured groups and its associated

11 business objects. This function must allow the user to branch into additional functions, depending on the

- 12 access rights of the user for:
- 13 amending secured group details;
- 14 and deleting secured group

15 4.23.3.7 Amend Secured Group Details

Function Name	Amend Secured Group Details
Function Reference ID	T2S.GUI.SDSE.SDG.0040
User Requirement Reference ID	T2S.11.375

16 The Amend Secured Group Details function shall provide the facility to edit the details of a secured group

17 (add or delete business objects into/from a homogeneous secured group).

18 The user must be able to access this function by executing a amend option on the *Display Secured Group*

19 *Details* function.



1 4.23.3.8 Delete Secured Group

Function Name	Delete Secured Group
Function Reference ID	T2S.GUI.SDSE.SDG.0050
User Requirement Reference ID	T2S.11.375

2 The Delete Secured Group Details function shall provide the facility to delete a secured group and its

3 associated business objects.

4 4.23.3.9 Add Secured Group

Function Name	Add Secured Group
Function Requirement ID	T2S.GUI.SDSE.SDG.0070
User Requirement Reference ID	T2S.11.375

5 The *Add Secured Group* function shall provide the user with the facility to add a secured group by grouping

6 business objects of the same object type. It must allow the user to input values for mandatory and optional

7 attributes for creation of a new secured group entry. This function must allow the user to query static data

8 and lists of valid value for all other attributes. It must perform validations on the entered data to ensure that

9 the user has input valid values and consistent data.

10 **4.23.3.10** Query Role

Function Name	Query Role
Function Reference ID	T2S.GUI.SDSE.ROL.0010
User Requirement Reference ID	T2S.14.760, T2S.11.430, T2S.14.020

11 The *Query Role* function shall provide the facility to query roles in T2S.

12 4.23.3.11 Display Roles List

Function Name	Display Roles List
Function Reference ID	T2S.GUI.SDSE.ROL.0020
User Requirement Reference ID	T2S.14.760, T2S.11.430, T2S.14.020

13 The Display Roles List function shall display the list of roles that fulfil the selection criteria, specified by the

14 user in the *Query Roles* function. This function shall display the roles that the user (e.g., CSD or NCB or T2S 15 party administrator) is authorised to view; or created by the user. The function shall allow the user to select a 16 role from the results set and to display the details of the role. If the query only returns one valid role, then the

17 function automatically displays the *Display Role Details* function.

18 4.23.3.12 Display Role Details

Function Name Display Kole Details	Function Name	Display Role Details
------------------------------------	---------------	----------------------



Function Reference ID	T2S.GUI.SDSE.ROL.0030
User Requirement Reference ID	T2S.11.430, T2S.14.020

- 1 The Display Role Details function shall display the details of roles and its assigned system and object
- 2 privileges. This function must allow the user to branch into additional functions, depending on the access
- 3 rights of the user for:
- 4 amending role details;
- 5 and deleting role details

6 4.23.3.13 Amend Role Details

Function Name	Amend Role Details
Function Reference ID	T2S.GUI.SDSE.ROL.0040
User Requirement Reference ID	T2S.11.430

7 The *Amend Role Details* function shall provide the facility to edit the details of a role (name and description)

8 and to change the set of system and object privileges assigned to a role the "Grant/Revoke Privileges

9 Function" will be used. The user must be able to access this function by executing the amend option on the

10 Display Role Details function.

11 **4.23.3.14 Delete Role**

Function Name	Delete Role
Function Reference ID	T2S.GUI.SDSE.ROL.0050
User Requirement Reference ID	T2S.11.430

12 The *Delete Role Details* function shall provide the facility to delete a T2S role.

13 **4.23.3.15** Add Role

UI Name	Add Role
UI Requirement ID	T2S.GUI.SDSE.ROL.0060
User Requirement Reference ID	T2S.11.430

14 The *Add Role* function shall provide the user with the facility to add a role by assigning

- 15 system privileges only; or
- 16 object privileges only; or
- 17 combination system and object privileges; or
- 18 For object privileges, the function allows the users to query and select secured elements and secured groups.
- 19 It must allow the user to input values for mandatory and optional attributes for creation of a new role. This



1 function must allow the user to query static data and lists of valid value for all other attributes. It must

2 perform validations on the entered data to ensure that the user has input valid values and consistent data.

-	Query 125	
	Function Name	Query T2S System User
	Function Reference ID	T2S.GUI.SDSE.USR.0010
	User Requirement Reference ID	T2S.14.770, T2S.11.460

3 **4.23.3.16 Query T2S System User**

4 The Query T2S System User function shall provide the facility to query T2S system users. This function must

5 allow the user to query static data (e.g., party) and lists of valid value for all other attributes (e.g., status

6 codes). It must perform validations on the entered data to ensure that the user has input valid values and

7 consistent data.

8 4.23.3.17 Display T2S System Users List

Function Name	Display T2S System Users List
Function Reference ID	T2S.GUI.SDSE.USR.0020
User Requirement Reference ID	T2S.14.770, T2S.11.460

9 The Display T2S System Users List function shall display the list of T2S system users that fulfil the selection

10 criteria, specified by the user in the *Query T2S System Users* function. The function shall allow the user to

select a T2S System User from the results set and to display the details of a system user. If the query only

- 12 returns one valid role, then the function automatically displays the Display T2S System User Details
- 13 function.

14 4.23.3.18 Display T2S System User Details

Function Name	Display T2S System User Details
Function Reference ID	T2S.GUI.SDSE.USR.0030
User Requirement Reference ID	T2S.11.460

15 The Display T2S System User Details function shall display the details of system user such as login name,

user name, type of authentication, lockout status and password reset. This function must allow the user tobranch into additional functions, depending on the access rights of the user:

amending the T2S System User details;

- 19 deleting T2S System User;
- 20 and assign privileges/ roles to a T2S System User details

21 4.23.3.19 Amend T2S System User Details

Function Name	Amend T2S System User Details
Function Reference ID	T2S.GUI.SDSE.USR.0040

Version: 2.1

Page 108 of 171



User Requirement Reference ID T2S.11.480, T2S.11.500, T2S.11.510

- 1 The Amend T2S System User Details function shall provide the facility to edit the details of a system user
- 2 related attributes. The user must be able to access this function by executing the amend option on the *Display*
- 3 T2S System User Details function.

4 4.23.3.20 Delete T2S System User

Function Name	Delete T2S System User
Function Reference ID	T2S.GUI.SDSE.USR.0050
User Requirement Reference ID	T2S.11.490

5 The *Delete T2S System User Details* function shall provide the facility to delete a T2S System User.

6 4.23.3.21 Assign Privileges/ Roles to a T2S System User

Function Name	Assign Privileges/ Roles to a T2S System User
Function Reference ID	T2S.GUI.SDSE.USR.0060
User Requirement Reference ID	T2S.11.530

7 The Assign Privileges/ Roles to a T2S System User function shall provide the facility to assign the role and/or

8 system/ object privileges to a system user. The user must be able to access this function by executing an

9 assign option on the *Display T2S System User Details* function.

10 4.23.3.22 Query T2S System User Roles

Function Name	Query T2S System User Roles
Function Reference ID	T2S.GUI.SDSE.ROL.0070
User Requirement Reference ID	

11 The *Query T2S System User Roles* function shall provide the facility to query roles assigned to a T2S system

12 user.

13 4.23.3.23 Display T2S System Users Roles

Function Name	Display T2S System Users Roles
Function Reference ID	T2S.GUI.SDSE.ROL.0080
User Requirement Reference ID	

14 The *Display T2S System Users Roles* function shall display the list of roles of a T2S system user that fulfil

15 the selection criteria, specified by the user in the *Query T2S System Users Roles* function.

16 4.23.3.24 Add T2S System User

UI Name Add T2s System User	
-----------------------------	--

Version: 2.1

Page 109 of 171



UI Requirement ID	T2S.GUI.SDSE.ROL.0090
User Requirement Reference ID	T2S.11.470

1 The Add T2S System User function shall provide the user with the facility to add a system user. It must allow

the user to input values for mandatory and optional attributes for creation of a new system user. This function
must allow the user to query static data and lists of valid value for all other attributes. It must perform

4 validations on the entered data to ensure that the user has input valid values and consistent data.

5 4.24 Restriction Types

6 4.24.1 Description

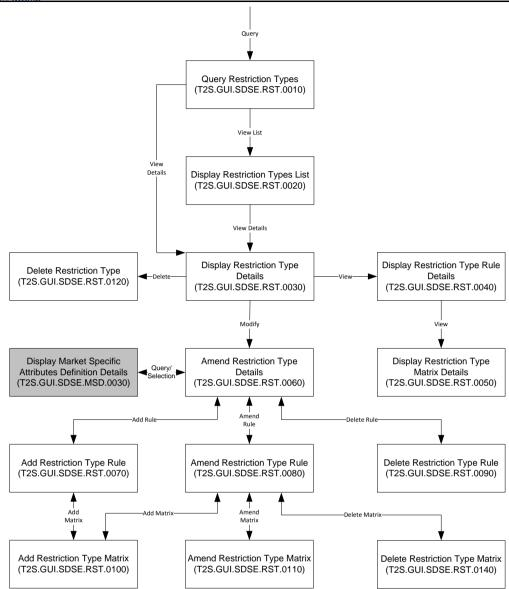
7 The user interface requirements in this section specify the functions and their association framework that

8 T2S must provide for query and maintenance of restriction types.

9 4.24.2 User Interface Framework

10



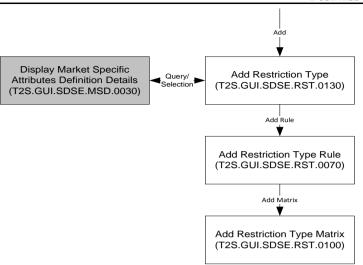


1

2 Figure 4-54 Restriction Type Query and Maintenance user interface framework

3





1

2 Figure 4-55 Add Restriction Type user interface framework

3 4.24.3 Business Function

4 4.24.3.1 Query Restriction Types

Function Name	Query Restriction Types
Function Reference ID	T2S.GUI.SDSE.RST.0010
User Requirement Reference ID	T2S.14.800, T2S.14.020

5 The *Query Restriction Types* function shall provide the facility to query restriction types. This function must

6 allow the user to query static data (e.g., system entity) and lists of valid value for all other attributes (e.g.,

7 restriction type, object restriction type). It must perform validations on the entered data to ensure that the

8 user has input valid values and consistent data.

9 4.24.3.2 Display Restriction Types List

Function Name	Display Restriction Types List
Function Reference ID	T2S.GUI.SDSE.RST.0020
User Requirement Reference ID	T2S.14.800, T2S.14.020

10 The Display Restriction Types List function shall display the list of restriction types that fulfil the selection

11 criteria, specified by the user in the *Query Restriction Types* function. The function shall allow the user to

12 select a restriction type from the results set and to display the details. If the query only returns one valid

13 restriction type, then the function automatically displays the *Display Restriction Type Details* function.

14 **4.24.3.3 Display Restriction Type Details**

Function Name	Display Restriction Type Details
---------------	----------------------------------

Version: 2.1

Page 112 of 171



TRACE - SECONTIES	
Function Reference ID	T2S.GUI.SDSE.RST.0030
User Requirement Reference ID	T2S.14.020, T2S.14.800

1 The Display Restriction Type Details function shall display the details of restriction type and allow the users

- 2 to access other business functions to view the attributes of the following data entities
- 3 o restriction type rule (*Display Restriction Type Rule Details*);
- 4 o and restriction type matrix (Display Restriction Type Matrix Details).
- 5 This function must allow the user to branch into additional functions, depending on the access rights of the 6 user for:
- 7 amending restriction rule type;
- 8 and deleting restriction type details

9 **4.24.3.4 Display Restriction Type Rule Details**

Function Name	Display Restriction Type Rule Details
Function Reference ID	T2S.GUI.SDSE.RST.0040
User Requirement Reference ID	T2S.14.800

- 10 The Display Restriction Type Rule Details function shall display the details of all the restriction type rules
- 11 for a specific restriction type. It displays the sequence and the criterion of each rule. It allows the users to
- 12 branch to Display Restriction Type Matrix function for displaying the valid set of values applicable for a
- 13 specific rule.

14 **4.24.3.5 Display Restriction Type Matrix Details**

Function Name	Display Restriction Type Matrix Details
Function Reference ID	T2S.GUI.SDSE.RST.0050
User Requirement Reference ID	T2S.14.800

15 The Display Restriction Type Matrix Details function shall display the details of valid set of values for a

16 specific restriction type rule.

17 **4.24.3.6 Amend Restriction Type Details**

Function Name	Amend Restriction Type Details
Function Reference ID	T2S.GUI.SDSE.RST.0060
User Requirement Reference ID	T2S.11.680

18 The Amend Restriction Type Details function shall provide the facility to edit the details of a restriction type

- and add market specific securities / securities account attribute to a restriction type. It also allows accessing
- 20 other functions for

Version: 2.1

Page 113 of 171



- 1 add new rules to the restriction type;
- 2 amend existing rules of a restriction type (including rule sequence attribute)
- 3 delete rule(s) for a restriction type;
- 4 and add / amend matrices in a rule
- 5 The user must be able to access this function by executing the amend option on the Display Restriction Type
- 6 *Details* function.

7 4.24.3.7 Add Restriction Type Rule

Function Name	Add Restriction Type Rule
Function Reference ID	T2S.GUI.SDSE.RST.0070
User Requirement Reference ID	T2S.11.653

8 The Add Restriction Type Rule function shall provide the facility to define new rule(s) for a restriction type.

9 It allows the users to specify the criterion of the rule as well as the rule sequence. It allows the users to either

10 • return to Amend Restriction Type Details function (for confirmation of completion of input); or

branch to *Add Restriction Type Matrix* function for adding the valid set of values applicable for a

12 specific rule.

13 4.24.3.8 Amend Restriction Type Rule

Function Name	Amend Restriction Type Rule
Function Reference ID	T2S.GUI.SDSE.RST.0080
User Requirement Reference ID	T2S.11.653

14 The Amend Restriction Type Rule function shall provide the facility to edit the details of a restriction type

15 rule including the rule sequence and criterion of each rule. It allows the users to either

16 • return to Amend Restriction Type Details function (for confirmation of the completion of edit); or

17 • branch to Amend Restriction Type Matrix/ Add Restriction Type Matrix function for adding or

18 modifying the set of values applicable for a specific rule.

19 4.24.3.9 Delete Restriction Type Rule

Function Name	Delete Restriction Type Rule
Function Reference ID	T2S.GUI.SDSE.RST.0090
User Requirement Reference ID	T2S.11.653

20 The Delete Restriction Type Rule function shall provide the facility to delete a restriction type rule for a

specific restriction type. This function allows the users to return to *Amend Restriction Type Details* function
 (for confirmation of the completion of edit).

Version: 2.1



1 4.24.3.10 Add Restriction Type Matrix

Function Name	Add Restriction Type Matrix
Function Reference ID	T2S.GUI.SDSE.RST.0100
User Requirement Reference ID	T2S.11.654

2 The Add Restriction Type Matrix function shall provide the facility to add valid set of values for the criterion

3 under each rule. It allows the users to return to the functions listed below:

- 4 Add Restriction Type Rule;
- 5 Amend Restriction Type Rule; and
- 6 Add Restriction Type

7 4.24.3.11 Amend Restriction Type Matrix

Function Name	Amend Restriction Type Matrix
Function Reference ID	T2S.GUI.SDSE.RST.0110
User Requirement Reference ID	T2S.11.654

8 The Amend Restriction Type Matrix function shall provide the facility to edit details of a restriction type

9 matrix, by modifying / deleting the existing set of values or addition of new values for the criterion. It allows

10 the users to return either to Amend Restriction Type Details function (for confirmation of the completion of

11 edit) or to Amend Restriction Type Rule function.

12

13 4.24.3.12 Delete Restriction Type

Function Name	Delete Restriction Type
Function Reference ID	T2S.GUI.SDSE.RST.0120
User Requirement Reference ID	T2S.11.690

14 The Delete Restriction Type Details function shall provide the facility to delete the details of a restriction

15 type and its associated business objects (restriction type rule and restriction type matrix).

16 4.24.3.13 Add Restriction Type

Function Name	Add Restriction Type
Function Requirement ID	T2S.GUI.SDSE.RST.0130
User Requirement Reference ID	T2S.11.670, T2S.11.693, T2S.11.694, T2S.11.652

17 The Add Restriction Type function shall provide the user with the facility to create a new restriction type.

18 The function must also allow the users to

19 • add details of attributes of the restriction type entity;

Version: 2.1

Page 115 of 171

+-		
	0	
TARGET2	SECURITIES	

- query and select market specific attribute for securities or securities account applicable to a
 restriction type (*Display Market Specific Attribute Definition List* function);
- 3 add restriction type rules and their sequences (Add Restriction Type Rule function); and
- 4 add restriction type matrices (*Add Restriction Type Matrix* function)
- 5 It must allow the user to input values for mandatory and optional attributes for creation of a new restriction
- 6 type. This function must allow the user to query static data and lists of valid value for all other attributes. It
- 7 must perform validations on the entered data to ensure that the user has input valid values and consistent
- 8 data.

9 4.24.3.14 Delete Restriction Type Matrix

Function Name	Delete Restriction Type Matrix
Function Reference ID	T2S.GUI.SDSE.RST.0140
User Requirement Reference ID	T2S.11.690

10 The Delete Restriction Type Matrix function shall provide the facility to delete a restriction type matrix for a

11 specific Restriction type. This function shall allow the users to return to the functions Amend Restriction

12 *Type Rule* function. (for confirmation of the completion of Edit)

13 4.25 Conditional Securities Delivery

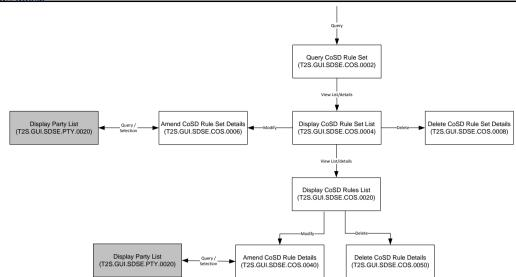
14 **4.25.1 Description**

- 15 The user interface requirements in this section specify the functions and their association framework that
- 16 T2S must provide for query of conditional securities delivery parameters.

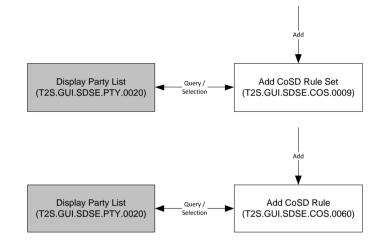
17 **4.25.2 User Interface Framework**

18





2 Figure 4-56 CoSD Query and Maintenance user interface framework



3

1

4 Figure 4-57 Add CoSD user interface framework

5 4.25.3 Business Function

6 4.25.3.1 Query CoSD Rule Set

Function Name	Query CoSD Rules Set
Function Reference ID	T2S.GUI.SDSE.COS.0002
User Requirement Reference ID	T2S.16.613

7 The *Query CoSD Rule Set* function shall provide the facility to query conditional securities delivery rule set.

8 This function must allow the user to query static data (e.g. system entity) and lists of valid value for all other

Version: 2.1



- 1 search criteria (such as validity date, processing conditions, administering parties). It must perform
- 2 validations on the entered static data criteria and other selection criteria to ensure that the user has input valid
- 3 values.

4 4.25.3.2 Display CoSD Rule Set List

Function Name	Display CoSD Rules Set List
Function Reference ID	T2S.GUI.SDSE.COS.0004
User Requirement Reference ID	T2S.16.613

5 The Display CoSD Rule Set List function shall display the list of CoSD rule set(s) that fulfil the selection

6 criteria, specified by the user in the *Query CoSD Rule Set* function. The function displays all the COSD Rule

7 details. The function shall allow the user to select a CoSD rule from the result set and to display the CoSD

8 rule list.

9 4.25.3.3 Amend CoSD Rule Set Details

Function Name	Amend CoSD Rule Set Details
Function Reference ID	T2S.GUI.SDSE.COS.0006
User Requirement Reference ID	T2S.16.613

10 The Amend CoSD Rule Set Details function shall provide the facility to edit the details of a CoSD rule and

- 11 modify the following associated business objects
- 12 modify the validity;
- 13 modify the administering party;
- 14 and modify the processing condition
- 15 The user must be able to access this function by executing the amend option on the Display CoSD Rule Set
- 16 List function.

17 4.25.3.4 Delete CoSD Rule Set

Function Name	Delete CoSD Rule Set
Function Reference ID	T2S.GUI.SDSE.COS.0008
User Requirement Reference ID	T2S.16.613

18 The Delete CoSD Rule Set function shall provide the facility to delete CoSD rule set. The execution of the

- 19 delete option must result in the creation and display of a pre-populated maintenance instruction for deletion,
- 20 based on the content of underlying CoSD rule set details.

21 4.25.3.5 Add CoSD Rule Set

Function Name	Add CoSD Rule Set
Function Requirement ID	T2S.GUI.SDSE.COS.0009

Version: 2.1

Page 118 of 171



User Requirement Reference ID	T2S.11.740, T2S.16.613

- 1 The *Add CoSD Rule Set* function shall provide the facility to create a new CoSD rule set. The function must 2 allow the users to
- 2 allow the users to
- 3 name a conditional securities delivery;
- 4 specify a validity;
- 5 specify the administering party; and
- define whether T2S shall block securities, cash or both when an instruction is marked for conditional
 delivery (process configuration)
- 8 It must perform validations on the entered data to ensure that the user has input valid values and consistent
- 9 data.

10 4.25.4 Display CoSD Rules List

Function Name	Display CoSD Rules List
Function Reference ID	T2S.GUI.SDSE.COS.0020
User Requirement Reference ID	T2S.16.613

11 The Display CoSD Rules List function shall display the list of CoSD rules that fulfil the selection criteria,

12 specified by the user in the *Query CoSD Rules* function. The function displays all the COSD Rule details.

13 4.25.5 Amend CoSD Rule Details

Function Name	Amend CoSD Rule Details
Function Reference ID	T2S.GUI.SDSE.COS.0040
User Requirement Reference ID	T2S.16.613

14 The Amend CoSD Rule Details function shall provide the facility to edit the details of a CoSD rule and

15 modify the following associated business objects

add, modify or delete rules and associated matrix that defines specific parameter values within a
 rule and

- 18 reorder the sequence of rules for a conditional securities delivery;
- The user must be able to access this function by executing the amend option on the *Display CoSD Rule List*function.

21 **4.25.6 Delete CoSD Rule**

Function Name	Delete CoSD Rule
Function Reference ID	T2S.GUI.SDSE.COS.0050

Version: 2.1

Page 119 of 171



User Requirement Reference ID	T28.16.613

1 The Delete CoSD Rule function shall provide the facility to delete CoSD rule. The execution of the delete

- 2 option must result in the creation and display of a pre-populated maintenance instruction for deletion, based
- 3 on the content of underlying CoSD rule details.

4 **4.25.7 Add CoSD Rule**

Function Name	Add CoSD Rule
Function Requirement ID	T2S.GUI.SDSE.COS.0060
User Requirement Reference ID	T2S.11.740, T2S.16.613

5 The Add CoSD Rule function shall provide the facility to create a new CoSD rule. The function must allow

6 the users to define conditions (rules and the corresponding matrix defining the specific parameter values

7 within a rule) that T2S applies to settlement instruction to identify its settlement as conditional.

8 It must allow the user to input values for mandatory and optional attributes for creation of a new CoSD rule.

9 This function must allow the user to query static data and lists of valid value for all other attributes. It must

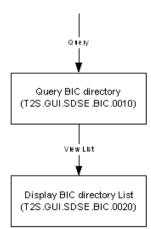
10 perform validations on the entered data to ensure that the user has input valid values and consistent data.

11 4.26 SWIFT BIC Directory

12 4.26.1 Description

- 13 The user interface requirements in this section specify the functions and their association framework that
- 14 T2S must provide for query of the SWIFT BIC directory.

15 **4.26.2 User Interface Framework**



16

17 Figure 4-58 SWIFT BIC Query user interface framework



1 4.26.3 Business Function

2 4.26.3.1 Query BIC directory

Function Name	Query BIC directory
Function Reference ID	T2S.GUI.SDSE.BIC.0010
User Requirement Reference ID	T2S.14.565, T2S.11.710, T2S.14.020

3 The Query BIC Directory function shall provide the facility to query BIC directory based on set of

4 predefined parameters such as financial institution name and city attributes

5 4.26.3.2 Display BIC Directory List

Function Name	Display BIC Directory List
Function Reference ID	T2S.GUI.SDSE.BIC.0020
User Requirement Reference ID	T2S.14.565 , T2S.11.710, T2S.14.020

6 The Display BIC Directory List function shall display the list of BIC (with its attributes) in the SWIFT BIC

7 Directory that fulfil the selection criteria, specified by the user in the *Query BIC directory* function.

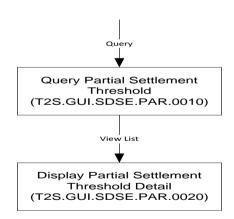
8 4.27 Partial Settlement Thresholds

9 4.27.1 Description

- 10 The user interface requirements in this section specify the functions and their association framework that
- 11 T2S must provide for query of the partial settlement thresholds.

12 **4.27.2 User Interface Framework**

13



14

15 Figure 4-59 Partial Settlement Threshold Query user interface framework



1 4.27.3 Business Function

2 4.27.3.1 Query Partial Settlement Threshold

Function Name	Query Partial Settlement Threshold
Function Reference ID	T2S.GUI.SDSE.PAR.0010
User Requirement Reference ID	

3 The Query Partial Settlement Threshold function shall provide the facility to query partial settlement

4 thresholds. This function must allow the user to query lists of valid value of search criteria (e.g., threshold

5 type, instrument type). It must perform validations on the entered static data criteria and other selection

6 criteria to ensure that the user has input valid values.

7 4.27.3.2 Display Partial Settlement Threshold Detail

Function Name	Display Partial Settlement Threshold Detail
Function Reference ID	T2S.GUI.SDSE.PAR.0020
User Requirement Reference ID	

8 The Display Partial Settlement Threshold Detail function shall display all the thresholds defined for partial

9 settlement.

10 4.28 T2S Schedule of Settlement Day

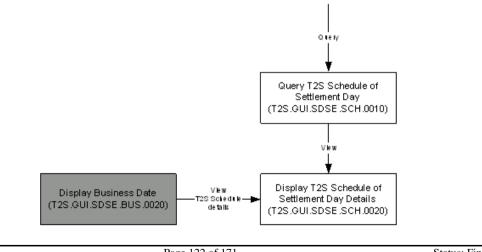
11 4.28.1 Description

12 The user interface requirements in this section specify the functions and their association framework that

13 T2S must provide for query of T2S schedule of settlement day. This business function will allows the users

14 to monitor the status of T2S schedule (i.e., details of T2S events).

15 4.28.2 User Interface Framework



16



1 Figure 4-60 T2S Schedule of Settlement Day Query user interface framework

2 4.28.3 Business Function

3 4.28.3.1 Query T2S Schedule of Settlement Day

Function Name	Query T2S Schedule of Settlement Day
Function Reference ID	T2S.GUI.SDSE.SCH.0010
User Requirement Reference ID	T2S.14.700, T2S.14.970, T2S.12.250

- 4 The Query T2S Schedule of Settlement Day function shall provide the facility to query the status of T2S
- 5 schedule for a specific settlement date.

6 4.28.3.2 Display T2S Schedule of Settlement Day Details

Function Name	Display T2S Schedule of Settlement Day Details
Function Reference ID	T2S.GUI.SDSE.SCH.0020
User Requirement Reference ID	T2S.14.700, T2S.14.970, T2S.12.250

7 The Display T2S Schedule of Settlement Day Details function shall display the status of T2S schedule (for a

8 specific settlement date) to the user as a response to the *Query T2S Schedule of Settlement Day* function. The

9 function returns event name and description, planned time, revised time and effective time (i.e. actual start

10 time and actual end time) for all events in the T2S Schedule. This function can be accessed from Display

11 *Business Date* function to view the status and event details of T2S Schedule for the current business date.

12 **4.29 Country**

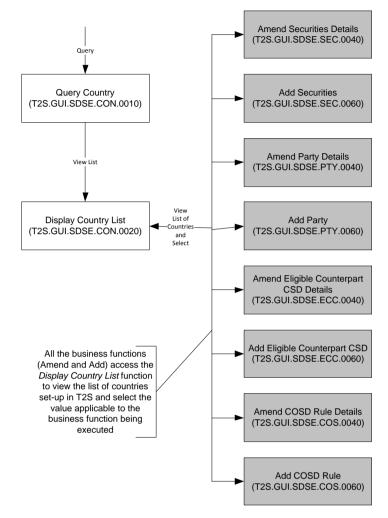
13 **4.29.1 Description**

14 The user interface requirements in this section specify the functions and their association framework that

15 T2S must provide for query of countries in T2S..



1 4.29.2 User Interface Framework



2

3 Figure 4-61 Country Query user interface framework

4 4.29.3 Business Function

5 **4.29.3.1 Query Country**

Function Name	Query Country
Function Reference ID	T2S.GUI.SDSE.CON.0010
User Requirement Reference ID	

6 The *Query Country* function shall provide the facility to query the list of countries defined in T2S.

7 4.29.3.2 Display Country List

	Function Name	Display Country List
--	---------------	----------------------

Version: 2.1



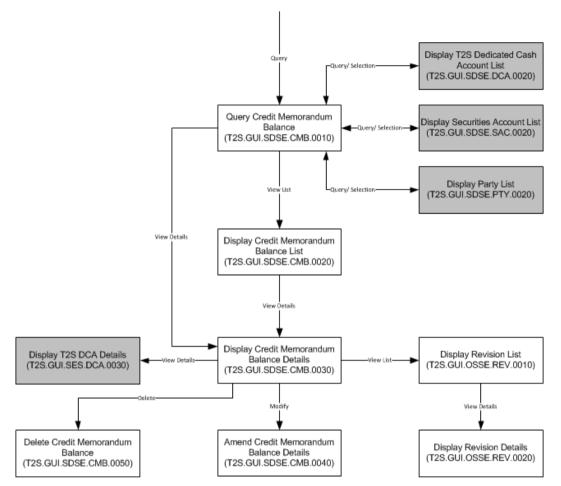
	TARGETE-SECURITIES DUSINESS F UNCTIONALITY			
	Function Reference ID		erence ID	T2S.GUI.SDSE.CON.0020
		Require ence ID		
1	The I	Display	<i>Country List</i> fun	ction shall display the list of all the countries set-up in T2S as a response to the
2	Quer	y Count	ry function. The	function returns country code and the name of the country according to the ISO
3	3166	-1 standa	ard.	
4	This	function	can be accessed	from the business functions related to the business objects listed below.
5	a)	Sec	urities reference	data (for selection the country of issuance)
6		a.	Amend secur	ities details (T2S.GUI.SDSE.SEC.0040);
7		b.	Add Securitie	es (T2S.GUI.SDSE.SEC.0060);
8	b)	Par	ty reference data	(for selection of the country in party address)
9		a.	Amend Party	Details (T2S.GUI.SDSE.PTY.0040);
10		b.	Add Party (T	2S.GUI.SDSE. PTY.0060);
11	c)	Elig	gible Counterpar	t CSD (for selection of country of issuance)
12		a.	Amend Eligi	ble Counterpart CSD Details (T2S.GUI.SDSE.ECC.0040);
13		b.	Add Eligible	Counterpart CSD (T2S.GUI.SDSE.ECC.0060);
14	d)	CO	SD rule (for sele	ction of country as a COSD rule parameter value)
15		a.	Amend COS	D Rule Details (T2S.GUI.SDSE.COS.0040);
16		b.	Add COSD F	Rule (T2S.GUI.SDSE.COS.0060)
17	4.30	Cred	it Memoran	dum Balance

18 4.30.1 Description

- 19 The user interface requirements in this section specify the functions and their association framework that
- 20 T2S must provide for query and maintenance of credit memorandum balance.

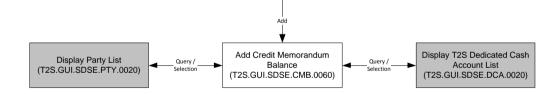


1 4.30.2 User Interface Framework



2

3 Figure 4-62 Credit Memorandum Balance Query and Maintenance user interface framework



4

5 Figure 4-63 Add Credit Memorandum Balance user interface framework

6 4.30.3 Business Function

7 4.30.3.1 Query Credit Memorandum Balance

Function Name	Query Credit Memorandum Balance	
Function Reference ID	T2S.GUI.SDSE.CMB.0010	
User Requirement	T2S.16.616, T2S.14.660, T2S.14.665	

Version: 2.1

Page 126 of 171

t	3	
TARGET 2-SE	CURITIES	
Refere	ence	ID

The *Query Credit Memorandum Balance* function shall provide the facility to query all the credit memorandum balance defined in T2S based on a set of predefined parameters (e.g., T2S dedicated cash account, the set of parties allowed to use the T2S dedicated cash account, primary or secondary CMB). This function must allow the user to query static data (e.g., T2S dedicated cash account, authorised party BIC) and lists of valid value for all other search criteria (e.g. technical status). It must perform validations on the entered static data criteria and other selection criteria to ensure that the user has input valid values.

7 **4.30.3.2** Display Credit Memorandum Balance List

Function Name	Display Credit Memorandum Balance List
Function Reference ID	T2S.GUI.SDSE.CMB.0020
User Requirement Reference ID	T2S.16.616, T2S.14.660, T2S.14.665

8 The Display Credit Memorandum Balance List function shall display the set of credit memorandum balance

9 that fulfil the selection criteria, specified by the user in the Query Credit Memorandum Balance function. For

10 each credit memorandum balance, the function shall display only key attributes (e.g., CMB identifier, T2S

11 dedicated cash account, primary or secondary CMB flag and the CMB status). The function shall allow the

12 user to select a credit memorandum balance from the results set and to display the details of the credit

13 memorandum balance. If the query only returns one valid credit memorandum balance, then it automatically

14 displays the result on the *Display Credit Memorandum Balance Details* function.

15 Display Credit Memorandum Balance Details

Function Name	Display Credit Memorandum Balance Details
Function Reference ID	T2S.GUI.SDSE.CMB.0030
User Requirement Reference ID	T2S.16.616

16 The Display Credit Memorandum Details function shall display all the details of a credit memorandum

balance. The function displays the authorised BIC (wildcard pattern), collateral receiving and regular

18 securities accounts (applicable in case auto-collateralisation is allowed for the CMB)

19 The function must allow the user to branch into additional functions of the user interface for

- 20 amending the credit memorandum balance (allowed only for secondary CMB);
- 21 deleting the credit memorandum balance;
- 22 and accessing the revision history of the credit memorandum balance

23 Amend Credit Memorandum Balance Details

Function Name	Amend Credit Memorandum Balance Details
Function Reference ID	T2S.GUI.SDSE.CMB.0040

Version: 2.1

Page 127 of 171

TARGETZ-SECURITIES	T2S GRAPHICAL USER INTERFACE Business Functionality
User Requirement	T2S.16.616

1 The *Amend Credit Memorandum Details* function shall provide the facility to edit details of a credit 2 memorandum balance. The function allows the users to update the party BIC(s) associated with the credit 3 memorandum attribute (i.e. party authorised to use the T2S dedicated cash account), collateral receiving 4 securities account and the inclusion / exclusion mode of set of BICs to use a T2S dedicated cash account.

5 The user must be able to access this function by executing an amend option on the Display Credit 6 Memorandum Balance Detail function. This function allows the owner of T2S dedicated cash account 7 associated with the credit memorandum balance change the wildcard pattern that defines which CSD 8 participant is allowed to link its Security Account to the CMB. The user may set-up one or multiple party 9 BICs under one credit memorandum balance (CMB) according to the business needs of a financial 10 institution. The system updates the CMB and associates the respective party BIC(s) and the T2S dedicated 11 cash account. The user may amend the list of parties grouped under a CMB according to the financial 12 institution's business needs (e.g., limit management).

13 Delete Credit Memorandum Balance

Reference ID

Function Name	Delete Credit Memorandum Balance
Function Reference ID	T2S.GUI.SDSE.CMB.0050
User Requirement Reference ID	T2S.16.616

The *Delete Credit Memorandum Balance Details* function shall provide the facility to delete a credit memorandum balance. The user must be able to access this function by executing the delete option on the *Display Credit Memorandum Balance Detail* function. The function validates to ensure that the no CMB securities account link exist on the CMB. The deletion of CMB removes the authorisation of a party to use the T2S dedicated cash account for securities settlement purpose.

19 Add Credit Memorandum Balance

Function Name	Add Credit Memorandum Balance
Function Name	T2S.GUI.SDSE.CMB.0060
User Requirement Reference ID	T2S.16.616

The *Add Credit Memorandum Balance* function shall provide the user with the facility to add new credit memorandum balance in T2S. It must allow the user to input values for mandatory and optional attributes for creation of a credit memorandum balance. This function must allow the user to query and select static data (e.g., T2S dedicated cash account, party BICs). The function must perform validations on the entered data to ensure that the user has input valid values and consistent data.



1 4.31 Operating Day Type

2

3

4

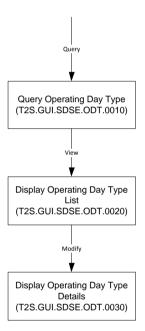
5

6 7

8

The user interface requirements in this section specify the functions and their association framework that T2S must provide for query of operating day type. This business function will allow the users to query the different types of operating days in T2S (i.e. settlement day types). While the T2S Operator is responsible for set-up of operating day types in T2S, all other users are allowed to query and view details of the operating day types.

9 4.31.1 User Interface Framework



10

11 Figure 4-64 Operating Day Type user interface framework

12 4.31.2 Business Functions

13 4.31.2.1 Query Operating Day Type

Function Name	Query Operating Day Type
Function Reference ID	T2S.GUI.SDSE.ODT.0010
User Requirement Reference ID	

14 The Query Operating Day Type function shall provide the facility to query operating day types in T2S. This

15 function also allows the user to specify the operating day type code. Depending upon the input parameters,

16 the query response consists of one or all the operating day types.

Version: 2.1



1

2 **4.31.2.2 Display Operating Day Types**

Function Name	Display Operating Day Types
Function Reference ID	T2S.GUI.SDSE.ODT.0020
User Requirement Reference ID	

3 The Display Operating Day Types function shall display the operating day type(s) that fulfil the selection

4 criteria, specified by the user in the Query Operating Day Type function. The function shall allow the user to

5 select an operating day type from the results set and to display the default event schedule associated with the

6 operating day type. It shall give access to the function "Display Default Event Schedule Details".

7 **4.31.2.3 Display Operating Day Details**

Function Name	Display Default Event Schedule Details
Function Reference ID	T2S.GUI.SDSE.ODT.0030
User Requirement Reference ID	

8 The *Display Operating Day Details* function shall display the operating day type details.

9 **4.32 Event Type**

10 **4.32.1 Description**

11 The user interface requirements in this section specify the functions and their association framework that

12 T2S must provide for query of event type. An event type refers to any possible kind of event in T2S (e.g.

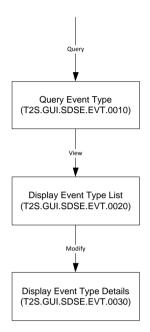
13 EOD, SOD, Cut-off, etc.). This business function will allow the users to query the different types of events in

14 T2S. While the T2S Operator is responsible for set-up of event types in T2S, all other users are allowed to

15 query and view details of the event types.



1 4.32.2 User Interface Framework



2

3 Figure 4-65 Event Type Query user interface framework

4 4.32.3 Business Functions

5 **4.32.3.1 Query Event Type**

Function Name	Query Event Type
Function Reference ID	T2S.GUI.SDSE.EVT.0010
User Requirement Reference ID	T2S.03.250, T2S.03.270, T2S.03.280, T2S.03.290, T2S.03.300, T2S.03.303

6 The Query Event Type function shall provide the facility to query event types in T2S. This function allows

7 the user to query all event types or currency specific event types. Depending upon the input parameters, the

8 query response consists of single or multiple event types.

9 4.32.3.2 Display Event Type List

Function Name	Display Event Type List
Function Reference ID	T2S.GUI.SDSE.EVT.0020
User Requirement Reference ID	T2S.03.250, T2S.03.270, T2S.03.280, T2S.03.290, T2S.03.300, T2S.03.303

10 The Display Event Types List function shall display the event type(s) that fulfil the selection criteria,

specified by the user in the Query Event Type function. The function shall allow the user to select an event

12 type from the results set and to display the details of the event type.

Version: 2.1



1 4.32.3.3 Display Event Type Details

Function Name	Display Event Type Details
Function Reference ID	T2S.GUI.SDSE.EVT.0030
User Requirement Reference ID	T2S.03.250, T2S.03.270, T2S.03.280, T2S.03.290, T2S.03.300, T2S.03.303

2 The Display Event Type Details function shall display the event type details such as the currency-specific

3 flag, processes that are started upon trigger of the event type and the input parameters for the process to be

4 started. This function can also be accessed via *Display Default Event Schedule Details*.

5 **4.33** Securities Subject to Cash Penalties – Business functions

6 4.33.1 Query

Comment [OL6]: Improved descript of the query

The *Query Securities Subject to Cash Penalties* function shall provide the facility to query the Securities Subject to Cash Penalties. This function must allow the user to query Securities subject to cash penalties where the search criteria comprise attributes of the 'security subject to cash penalty' object (such asstatic data (e.g. ISIN, Financial instrument type, Liquidity, Status) and lists of valid value for all other search criteria. It must perform validations on the entered static data criteria and other selection criteria to ensure that the user has input valid values.

13 **4.33.2 Display list**

14 The *Display Securities Subject to Cash Penalties List* function shall display the set of Securities Subject to 15 Cash Penalties that fulfil the selection criteria, specified by the user in the *Query Securities Subject to Cash* 16 *Penalties* function. The function shall display the key attributes of Securities Subject to Cash Penalties.

17 **4.33.3** Add

The *Add Securities Subject to Cash Penalties* function shall provide the user with the facility to add new Securities Subject to Cash Penalties in T2S. It must allow the user to input values for mandatory and optional attributes for creation of a Securities Subject to Cash Penalties. The function must perform validations on the entered data to ensure that the user has input valid values and consistent data.

22 **4.33.4** Amend

The *Amend Securities Subject to Penalties* function shall provide the facility to close a Securities Subject to Cash Penalties by editing the 'Valid To' date and to update its liquidity status. The user must be able to access this function by executing the delete option on the *Display Securities Subject to Cash Penalties List* function.



Comment [OL7]: Improved descript

Comment [OL8]: Improved descript

Comment [OL9]: Improved descript

of the query

of the query

of the query

1 **4.33.5 Delete**

- 2 The Delete Securities Subject to Penalties function shall provide the facility to delete a Securities Subject to
- 3 Penalties. The user must be able to access this function by executing the delete option on the *Display*
- 4 Securities Subject to Cash Penalties List function.

5 **4.34 Security Penalty Rate – Business functions**

6 4.34.1 Query

7 The Query Security Penalty Rate function shall provide the facility to query the Security Penalty Rates used

8 for CSDR penalty calculations. This function must allow the user to query Security Penalty Rates where the

9 search criteria comprise attributes of the penalty rate (such as static data (e.g status, validity dates, asset

- 10 type)and lists of valid value for all other search criteria. It must perform validations on the entered static data
- 11 criteria and other selection criteria to ensure that the user has input valid values.

12 **4.34.2 Display list**

13 The *Display Security Penalty Rates List* function shall display the set of Security Penalty Rates that fulfil the 14 selection criteria, specified by the user in the *Query Security Penalty Rate* function. The function shall

15 display the key attributes of Security Penalty rates.

16 4.35 Cash Discount Penalty Rates – Business functions

17 4.35.1 Query

The *Query Cash Discount Penalty Rates* function shall provide the facility to query the Cash Discount Penalty Rates used for CSDR penalty calculations. This function must allow the user to query Cash Discount Penalty Rates where the search criteria comprise attributes of the penalty rate (such asstatic data status, validity dates, currency) and lists of valid value for all other search criteria. It must perform validations on the entered static data criteria and other selection criteria to ensure that the user has input valid values.

23 **4.35.2 Display list**

24 The Display Cash Discount Penalty Rates List function shall display the set of Cash Discount Penalty Rates
25 that fulfil the selection criteria, specified by the user in the Query Cash Discount Penalty Rates function. The

26 function shall display the key attributes of Cash Discount Penalty Rates.

4.36 Euro Foreign Exchange Reference Rate – Business functions

28 **4.36.1 Query**

29 The *Query Euro Foreign Exchange Rate* function shall provide the facility to query the Euro FX rates used

30 for CSDR penalty calculations. This function must allow the user to query Euro FX rates where the search

Version: 2.1

1

T2S GRAPHICAL USER INTERFACE BUSINESS FUNCTIONALITY

criteria comprise attributes of the FX rate (such asstatic data (e.g. validity dates, currency)and lists of valid

2 value for all other search criteria. It must perform validations on the entered static data criteria and other
 3 selection criteria to ensure that the user has input valid values.

4 **4.36.2 Display list**

5 The *Display Euro FX Rates List* function shall display the set of Euro FX rates that fulfil the selection 6 criteria, specified by the user in the *Query Euro Foreign Exchange Rate* function. The function shall display 7 the key attributes of Euro foreign exchange rates.

8 4.37 Daily Price – Business functions

9 4.37.1 Query

The *Query Daily Prices* function shall provide the facility to query the Daily Prices used for CSDR Penalty calculations. This function must allow the user to query Daily Prices where the search criteria comprise attributes of the daily price (such as static data (e.g. ISIN, validity dates) and lists of valid value for all other search criteria. It must perform validations on the entered static data criteria and other selection criteria to ensure that the user has input valid values.

15 **4.37.2 Display list**

16 The Display Daily Prices List function shall display the set of daily prices that fulfil the selection criteria,

specified by the user in the *Query Daily Prices* function. The function shall display the key attributes ofDaily Prices.

19 **4.37.3** Add

The *Add Daily Price* function shall provide the user with the facility to add new Daily Prices in T2S to be used for CSDR penalties calculation. It must allow the user to input values for mandatory and optional the attributes for creation of a Daily Price.. The function must perform validations on the entered data to ensure that the user has input valid values and consistent data.

24 **4.37.4** Amend

The *Amend Daily Price* function shall provide the facility to update a price provided for a certain date. The user must be able to access this function by executing an amend option on the *Display Daily Prices List* function.

28 **4.37.5 Delete**

The *Delete Daily Price* function shall provide the facility to delete a Daily Price. The user must be able to access this function by executing the delete option on the *Display Daily Prices List* function.

Version: 2.1

Page 134 of 171

Comment [OL10]: Improved description of the query

Comment [OL11]: There are no optional fields in the addition of a daily price



1 **4.38 SME Growth Market – Business functions**

2 **4.38.1** Query

3 The *Query SME Growth Market* function shall provide the facility to query the SME Growth Markets used 4 for CSDR penalty calculations. This function must allow the user to query static data (e.g. MIC identifier, 5 Status) and lists of valid value for all other search criteria.

6 **4.38.2 Display list**

- The *Display SME Growth Market List* function shall display the set of SME Growth Markets that fulfil the
 selection criteria, specified by the user in the *Query SME Growth Market* function. The function shall display
 the key attributes of SME Growth Markets.
- 10 5 USER INTERFACE BUSINESS FUNCTIONS FOR
 11 OPERATIONS AND SUPPORT SERVICES

12 This section describes the business functions for the user interface to support the operations services in T2S.

13 **5.1 Four Eye Principle Management**

14 **5.1.1 Description**

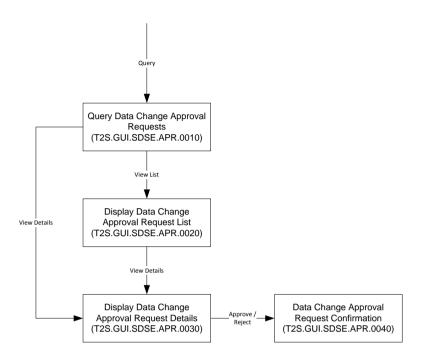
15 The user interface requirements in this section describe the specific functions and their association to query and manage approval requests (for maintenance of static and dynamic business objects, and associated 16 17 classes of information) that are submit by one T2S system user and require approval by another T2S system 18 user within the same organisation, before applied on the business object. Four-eye principle or dual 19 authorisation applies only to requests submit in the U2A mode. Status of the request is "Awaiting Approval" 20 before the review and changes to either "Approved" or "Revoked" after the review. During the process of 21 granting a privilege, the administrator has the ability to specify whether the grantee of the privilege is 22 allowed to use the function associated to the privilege according to two eyes or four eyes principle.

- 23 Non-exhaustive list of such requests are:
- Add settlement instruction
- 25 Amend settlement instruction
- 26 Hold settlement instruction
- 27 Add party
- 28 Add security
- 29 Modify securities account



1 5.1.2 User Interface Framework





3

4 Figure 5-1 Four-eye Principle Query and Maintenance user interface framework

5 5.1.3 Business Functions

6 5.1.3.1 Query Data Change Approval Requests

Function Name	Query Data Change Approval Requests
Function Reference ID	T2S.GUI.OSSE.APR.0010
User Requirement Reference ID	T2S.16.250

7 The Query Data Changes Approval Requests function shall provide the facility to query all requests

8 subjected to four-eye principle. It must perform validations on the entered data to ensure that the user has

9 input valid values and consistent data. This function allows an authorised T2S system user to query

10 • all static and dynamic data changes awaiting approval;

- 11 and specific static and dynamic data changes (i.e., by a specific mnemonic, e.g., ISIN, securities
- 12 account)

13 The function allows the user to specify in the search criteria, the type of data, period in which the update was

14 made and the user id of the person who made the change.



5.1.3.2 Display Data Changes Approval Request List 1

Function Name	Display Data Changes Approval Request List
Function Reference ID	T2S.GUI.OSSE.APR.0020
User Requirement Reference ID	T2S.16.250

- The Display Data Changes Approval Requests function shall display the list of approval requests that fulfil 2
- 3 the selection criteria, specified by the user in the Query Data Changes Approval Requests function. The
- 4 function returns the key fields of the request only, i.e. those fields from which a user can identify the request.
- 5 The function shall allow the user to select a request from the results set and to display the details. If the query
- 6 only returns one valid request, then the function automatically displays the Display Data Change Approval
- 7 Request Details function.

5.1.3.3 Display Data Change Approval Request Details 8

Function Name	Display Data Change Approval Request Details
Function Reference ID	T2S.GUI.OSSE.APR.0030
User Requirement Reference ID	T2S.16.250

9 The Display Data Change Approval Request Details function shall display the details of the approval 10 request. The function returns both old and new values of all the attributes of the reference object (includes 11 both changed and unchanged attributes). This function must allow the user to branch into Approval 12 Confirmation function for approval or revocation of the request. In case the approval request is in the status 13 'Approved' or 'Revoked', this function allows the user to copy the associated revision of the underlying 14 business object and access the relevant business function for add, update, cancel or delete of the business 15

object.

16 5.1.3.4 Data Change Approval Request Confirmation

Function Name	Data Change Approval Request Confirmation
Function Reference ID	T2S.GUI.OSSE.APR.0040
User Requirement Reference ID	T2S.16.260

The Data Change Approval Request Confirmation function shall provide the facility to approve or revoke a 17

18 maintenance request pending for approval after reviewing the old and new details of the reference data

19 object.



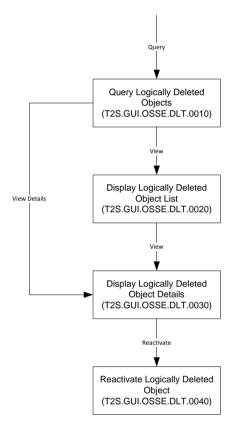
1 5.2 Reactivation Management

2 5.2.1 Description

- 3 The user interface requirements in this section specify the functions and their association framework that
- 4 T2S must provide for query and maintenance of logically deleted objects.

5 5.2.2 User Interface Framework

6



7

8 Figure 5-2 Reactivation Management user interface framework

9 5.2.3 Business Function

10 **5.2.3.1 Query Logically Deleted Objects**

Function Name	Query Logically Deleted Objects
Function Reference ID	T2S.GUI.OSSE.DLT.0010
User Requirement Reference ID	T2S.16.290



1 The *Query Logically Deleted Objects* function shall provide the facility to query all the logically deleted

- 2 objects. This function must allow the user to query static data and lists of valid value for all other search
- 3 criteria (including attribute domain). It must perform validations on the entered data to ensure that the user
- 4 has input valid values and consistent data.

5 5.2.3.2 Display Logically Deleted Object List

Function Name	Display Logically Deleted Object List
Function Reference ID	T2S.GUI.OSSE.DLT.0020
User Requirement Reference ID	T2S.16.290

6 The Display Logically Deleted Object List function shall display the list of logically deleted objects that

7 fulfil the selection criteria, specified by the user in the Query Logically Deleted Objects function. The

8 function returns the key fields of the request only, i.e. those fields from which a user can identify the request.

9 The function shall allow the user to select a request from the results set and to display the details. If the query

- 10 only returns one valid request, then the function automatically displays the Display Logically Deleted Object
- 11 Details function.

12 **5.2.3.3 Display Logically Deleted Object Details**

Function Name	Display Logically Deleted Object Details
Function Reference ID	T2S.GUI.OSSE.DLT.0030
User Requirement Reference ID	T2S.16.290

13 The Display Logically Deleted Object Details function shall display all the attributes of the deleted object

and the details of the deletion activity. This function must allow the user to branch into *Reactivate Logically*

15 Deleted Object function for reactivation of the deleted object.

16 5.2.3.4 Reactivate Logically Deleted Object

Function Name	Reactivate Logically Deleted Object
Function Reference ID	T2S.GUI.OSSE.DLT.0040
User Requirement Reference ID	T2S.16.290

17 The *Reactivate Logically Deleted Object* function shall provide the facility to reactivate a logically deleted

18 object. The function must reset the status from *deleted* to *active*.

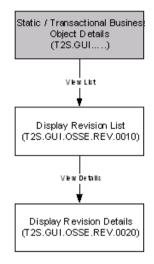


1 5.3 Revision Management

2 5.3.1 Description

- 3 The user interface requirements in this section specify the functions and their association framework that
- 4 T2S must provide for display of revision list and details both for static and transactional business objects
- 5 wherein the concept of revision is applicable.

6 5.3.2 User Interface Framework



7

8 Figure 5-3 Revision Management user interface framework

9 5.3.3 Business Function

10 5.3.3.1 Display Revision List

Function Name	Display Revision List
Function Reference ID	T2S.GUI.OSSE.REV.0010
User Requirement Reference ID	T2S.14.530

11 The Display Revision List function shall display the list of revisions of static or transactional business

12 objects. The function must display details of all the events related to the amendment of attributes of the

business object, date/time of the event and the T2S system user who initiated the event. The function shall allow the user to select a revision from the results set and to display the details. All business functions for the

display of business object details allow the users to branch into *Display Revision List* for displaying the list

16 of amendments performed on the business object.

17 5.3.3.2 Display Revision Details

Function Name Display Revisio	n Details
-------------------------------	-----------

Version: 2.1



Function Reference ID	T2S.GUI.OSSE.REV.0020
User Requirement Reference ID	T2S.14.530

1 The Display Revision Details function shall display the details of a specific revision of a business object. The

2 function must display the old and new values of all the attributes of the business object with the modified

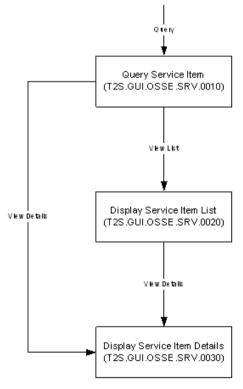
3 attributes highlighted. This facilitates the users in identifying the changes performed on the business object.

4 5.4 Service Item

5 5.4.1 Description

- 6 The user interface requirements in this section describe the specific functions and their association for the
- 7 query of *Service Items*. A *Service Item* stores information on the service offered by T2S (e.g., auto-8 collateralisation service with NCB, Auto-collateralisation service with payment bank).

9 **5.4.2 User Interface Framework**



10

11 Figure 5-4 Service Item user interface framework



1 **5.4.3 Business Functions**

2 5.4.3.1 Query Service Item

Function Name	Query Service Item
Function Reference ID	T2S.GUI.OSSE.SRV.0010
User Requirement Reference ID	T2S.15.060

3 The Query Service Item function shall provide the facility to query all the service items defined and set-up in

4 T2S. The business function allows the user to specify in the search criteria, at least the service item name or

5 the service item group.

6 5.4.3.2 Display Service Items List

Function Name	Display Service Item List
Function Reference ID	T2S.GUI.OSSE.SRV.0020
User Requirement Reference ID	T2S.15.060

7 The Display Service Item List function shall display the list of service items that fulfil the selection criteria,

8 specified by the user in the *Query Service Item* function. The function shall allow the user to select a service

9 item from the results set and to display the details. If the query only returns one service item, then the

10 function automatically displays the *Display Service Item Details* function.

11 5.4.3.3 Display Service Item Details

Function Name	Display Service Item Details
Function Reference ID	T2S.GUI.OSSE.SRV.0030
User Requirement Reference ID	T2S.15.060

12 The Display Service Item Details function shall display the details of a Service Item. The function returns

13 attributes of the service item like the service item name, Status, Service item id, Fee schedule etc.

14 5.5 Billing Data

15 **5.5.1 Description**

16 The user interface requirements in this section describe the specific functions and their association for the

query of Billing Data. The "Billing Data" business object stores information about the cumulative anditemised billing data.

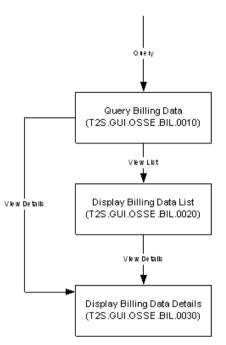
- Cumulative billing data is the billing information aggregated at the level of the CSD or NCB
- Itemised billing data is the billing information aggregated at the level of a single securities account (of a
- 21 CSD) or T2S dedicated cash account (of a NCB)

Version: 2.1

Page 142 of 171



1 5.5.2 User Interface Framework



2

3 Figure 5-5 Billing Data Query user interface framework

4 5.5.3 Business Functions

5 5.5.3.1 Query Billing Data

Function Name	Query Billing Data
Function Reference ID	T2S.GUI.OSSE.BIL.0010
User Requirement Reference ID	

6 The Query Billing Data function shall provide the facility to query either cumulative or itemised billing

7 information. For cumulative billing information, the business function allows the user to specify the billing

8 reference identifier, CSD or NCB BIC and the billing period in the search criteria. For itemised billing

9 information, the business function allows the user to specify the securities account or the T2S dedicated cash

10 account. The business function must perform validations on the entered selection criteria to ensure that the

11 user has input valid values.

12 5.5.3.2 Display Billing Data List

Function Name	Display Billing Data List
Function Reference ID	T2S.GUI.OSSE.BIL.0020
User Requirement Reference ID	

Version: 2.1



1 The Display Billing Data List function shall display the list of cumulative or itemised billing invoice(s)

2 generated during the billing data period specified in the *Query Billing Data* business function. The function

3 shall allow the user to select a billing data invoice from the results set and to display the details. If the query

- 4 only returns one billing data invoice, then the function automatically displays the details on *Display Billing*
- 5 Data Details function.

6 5.5.3.3 Display Billing Data Details

Function Name	Display Billing Data Details
Function Reference ID	T2S.GUI.OSSE.BIL.0030
User Requirement Reference ID	

7 The Display Billing Data Details function shall display the details of billing data invoice (either cumulative

8 or itemised, depending upon the selection criteria specified in *Query Billing Data* business function)

9 6 USER INTERFACE BUSINESS FUNCTIONS FOR 10 INFORMATION SERVICES

This section describes the business functions for the user interface to support the information services inT2S.

13 6.1 Message Subscription

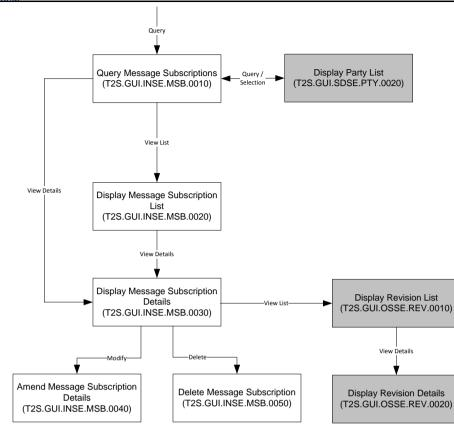
14 **6.1.1 Description**

15 The user interface requirements in this section specify the functions and their association framework that

16 T2S must provide for query and maintenance of message subscriptions.

17 6.1.2 User Interface Framework

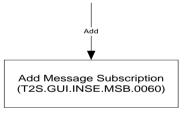
18



2 Figure 6-1 Message Subscription Query and Maintenance user interface framework

1





4

5 Figure 6-2 Add Message Subscription user interface framework

6 6.1.3 Business Functions

7 6.1.3.1 Query Message Subscriptions

Function Name	Query Message Subscriptions
Function Reference ID	T2S.GUI.INSE.MSB.0010
User Requirement Reference ID	

Version: 2.1

Page 145 of 171

³



- 1 The *Query Message Subscriptions* function shall provide the facility to query message subscriptions in T2S.
- 2 This function must allow the user to query static data (e.g., NCB or CSD /system entity, party) and lists of
- 3 valid value for all other search criteria (including attribute domain). It must perform validations on the
- 4 entered static data criteria and other selection criteria to ensure that the user has input valid values.

5 6.1.3.2 Display Message Subscription List

Function Name	Display Message Subscription List
Function Reference ID	T2S.GUI.INSE.MSB.0020
User Requirement Reference ID	

- 6 The Display Message Subscription List function shall display the list of message subscriptions that fulfil the
- 7 selection criteria, specified by the user in the *Query Message Subscription* function. The function shall allow
- 8 the user to select a message subscription from the results set and to display the details. If the query only
- 9 returns one valid CoSD rule, then the function automatically displays the Display Message Subscription
- 10 Details function.

11 **6.1.3.3 Display Message Subscription Details**

Function Name	Display Message Subscription Details
Function Reference ID	T2S.GUI.INSE.MSB.0030
User Requirement Reference ID	

- 12 The Display Message Subscription Details function shall display the details of a message subscription rule
- 13 with all the attributes of the following entities
- 14 message subscription rule set;
- 15 message subscription rule;
- 16 and matrix entries defined for each message subscription rule
- This function must allow the user to branch into additional functions, depending on the access rights of the user for:
- 19 amending the message subscription details;
- 20 and deleting the message subscription

21 **6.1.3.4 Amend Message Subscription Details**

Function Name	Amend Message Subscription Details
Function Reference ID	T2S.GUI.INSE.MSB.0040
User Requirement Reference ID	

22 The Amend Message Subscription Details function shall provide the facility to edit the details of a message

23 subscription

Version: 2.1

Page 146 of 171

+	
	0
TARGET 2.	SECURITIES

- 1 . add, modify or delete rules and associated matrix that defines specific parameter values within a rule;
- 2

3 • and reorder the sequence of rules;

- The user must be able to access this function by executing the amend option on the Display Message 4
- Subscription Details function. 5

6.1.3.5 Delete Message Subscription 6

Function Name	Delete Message Subscription
Function Reference ID	T2S.GUI.INSE.MSB.0050
User Requirement Reference ID	

- 7 The Delete Message Subscription function shall provide the facility to delete CoSD rule and its associated
- 8 classes of information.

9 6.1.3.6 Add Message Subscription

Function Name	Add Message Subscription
Function Requirement ID	T2S.GUI.INSE.MSB.0060
User Requirement Reference ID	T2S.11.640,

- 10 The Add Message Subscription function shall provide the facility to create a new message subscription. The
- 11 function must allow the users to
- 12 • define message subscription;
- 13 . and define message subscription rules (rules and the corresponding matrix defining the specific parameter values within a rule) 14
- 15 It must allow the user to input values for mandatory and optional attributes for creation of a new message
- subscription. This function must allow the user to query static data and lists of valid value for all other 16
- 17 attributes (including attribute domains). It must perform validations on the entered data to ensure that the
- 18 user has input valid values and consistent data.

6.2 Reports Management 19

6.2.1 Description 20

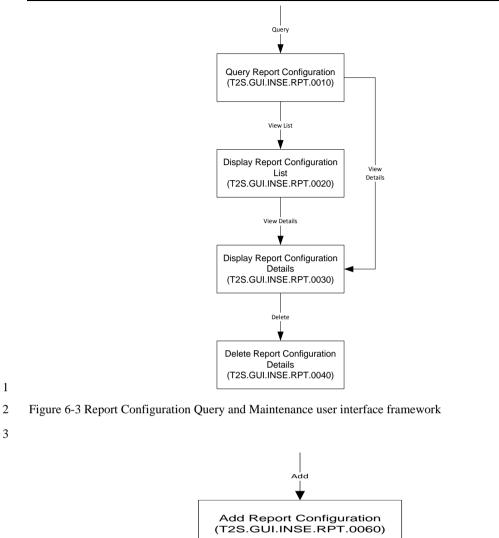
21 The user interface requirements in this section specify the functions and their association framework that 22 T2S must provide for query and maintenance of report configurations and download previously generated 23 reports.

- 6.2.2 User Interface Framework 24
- 25

Version: 2.1

Page 147 of 171



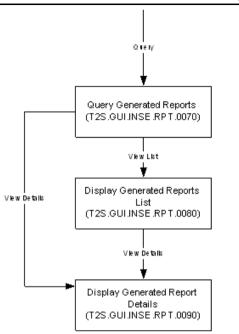


4

1

5 Figure 6-4 Add Report Configuration user interface framework





1

2 Figure 6-5 Generated Reports Query user interface framework

3 6.2.3 Business Functions

4 6.2.3.1 Query Report Configurations

Function Name	Query Report Configurations
Function Reference ID	T2S.GUI.INSE.RPT.0010
User Requirement Reference ID	

5 The Query Report Configuration function shall provide the facility to query report configurations in T2S.

6 This function must allow the user to query static data (e.g., respective attribute domain that stores list of all

7 T2S reports) and lists of valid value for all other search criteria. It must perform validations on the entered

8 static data criteria and other selection criteria to ensure that the user has input valid values.

9 6.2.3.2 Display Report Configuration List

Function Name	Display Report Configuration List
Function Reference ID	T2S.GUI.INSE.RPT.0020
User Requirement Reference ID	

10 The Display Report Configuration List function shall display the list of report configurations that fulfil the

11 selection criteria, specified by the user in the *Query Report Configuration* function. The function shall allow

12 the user to select a report configuration from the results set and to display the details. If the query only

Version: 2.1



- 1 returns one valid report configuration, then the function automatically displays the Display Report
- 2 *Configuration Details* function.

3 6.2.3.3 Display Report Configuration Details

Function Name	Display Report Configuration Details
Function Reference ID	T2S.GUI.INSE.RPT.0030
User Requirement Reference ID	

- 4 The Display Report Configuration Details function shall display the details of a report configuration
- 5 consisting of the report requested, party requesting the report and event or time of report generation. This
- function must allow the user to branch into additional functions, depending on the access rights of the user
 for:
- 8 amending the report configuration details;
- 9 and deleting the report configuration

10 6.2.3.4 Delete Report Configuration

Function Name	Delete Report Configuration
Function Reference ID	T2S.GUI.INSE.RPT.0040
User Requirement Reference ID	

11 The *Delete Report Configuration* function shall provide the facility to delete report configuration.

12 6.2.3.5 Add Report Configuration

Function Name	Add Report Configuration
Function Requirement ID	T2S.GUI.INSE.RPT.0060
User Requirement Reference ID	

13 The Add Report Configuration function shall provide the facility to create a new report configuration. The

14 function must allow the user to select a report and define a time or event at which report be generated.

15 It must allow the user to input values for mandatory and optional attributes for creation of a new report

16 configuration. This function must allow the user to query static data (e.g., respective attribute domain that

17 stores list of all T2S reports) and lists of valid values for all other attributes (e.g. type of report, the data

18 scope of the report, the set of parties entitled to get the type of report, etc). It must perform validations on the

19 entered data to ensure that the user has input valid values and consistent data.

20 6.2.3.6 Query Generated Reports

Function Name	Query Generated Reports
Function Requirement ID	T2S.GUI.INSE.RPT.0070
User Requirement	T2S.13.170

Version: 2.1

Page 150 of 171

T2S GRAPHICAL USER IN	
	BUSINESS FUNCTIONALITY
Reference ID	

1 The *Query Generated Reports* function shall allow the users to query the list of reports generated by T2S in

2 the past. T2S generates the reports based on the report configuration rules set-up by the T2S party in the T2S

- 3 reference data. This function allows the users to query all reports that they have configured via report
- 4 configuration.

5 6.2.3.7 Display Generated Reports List

Function Name	Display Generated Reports List
Function Requirement ID	T2S.GUI.INSE.RPT.0080
User Requirement Reference ID	T2S.13.170

6 The Display Generated Reports List function shall display the list of reports that fulfil the selection criteria,

7 specified by the user in the Query Generated Reports function. The function shall allow the user to select a

8 report from the result set and access the Display Generated Report Details function to view the report

9 content. This function also allows the user to download a report.

10 6.2.3.8 Display Generated Report Details

Function Name	Display Generated Report Details
Function Requirement ID	T2S.GUI.INSE.RPT.0090
User Requirement Reference ID	T2S.13.170

11 The Display Generated Report Details function shall display the content of the report. This function also

12 allows the users to download a report.

¹³ **7** USER INTERFACE BUSINESS FUNCTIONS FOR ¹⁴ CONNECTIVITY / COMMUNICATION SERVICES

15 This section describes the business functions for the user interface to support the connectivity and 16 communication services in T2S.

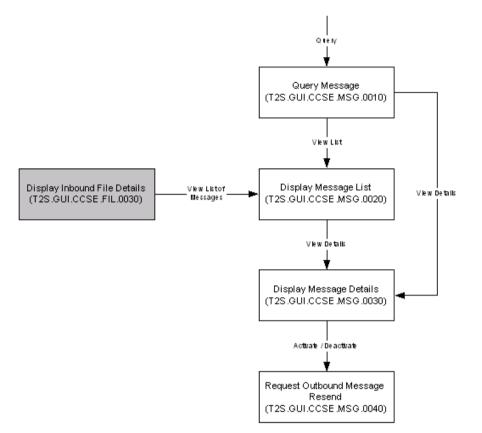
17 **7.1 Message Management**

18 7.1.1 Description

- 19 The user interface requirements in this section specify the functions and their association framework that
- 20 T2S must provide for query and maintenance of inbound and outbound messages.



1 7.1.2 User Interface Framework



2

3 Figure 7-1 Message Query and Maintenance user interface framework

4 7.1.3 Business Functions

5 7.1.3.1 Query Messages

Function Name	Query Messages
Function Reference ID	T2S.GUI.CCSE.MSG.0010
User Requirement Reference ID	

6 The Query Messages function shall provide the facility to query inbound and outbound messages in T2S.

7 This function must allow the user to query static data (e.g., party receiving and sending messages, technical

8 address of the sending or receiving institution) and lists of valid value for all other search criteria. It must

9 perform validations on the entered static data criteria and other selection criteria to ensure that the user has

10 input valid values.

11 7.1.3.2 Display Message List

Function Name	Display Message List

Version: 2.1

Page 152 of 171



Function Reference ID	T2S.GUI.CCSE.MSG.0020
User Requirement Reference ID	

1 The Display Message List function shall display the list of messages that fulfil the selection criteria, specified

2 by the user in the *Query Messages* function. The function shall allow the user to select a message from the

3 results set and to display the details. If the query only returns one valid message, then the function

4 automatically displays the *Display Message Details* function. In addition, this business function is accessed

5 in case the user needs to view the list of messages included in an inbound file.

6 7.1.3.3 Display Message Details

Function Name	Display Message Details
Function Reference ID	T2S.GUI.CCSE.MSG.0030
User Requirement Reference ID	

7 The Display Message Details function shall display the details of an inbound or outbound message. This

8 function must allow the user to branch into *Resend Outbound Messages* for requesting resend of a T2S

9 outbound message.

10 7.1.3.4 Request Outbound Messages Resend

Function Name	Request Outbound Messages Resend
Function Reference ID	T2S.GUI.CCSE.MSG.0040
User Requirement Reference ID	

11 The Request Outbound Messages Resend function shall provide the facility to request resend of a T2S

12 outbound message. The user must be able to access this function by executing the resend option on the

13 Display Message Detail function.

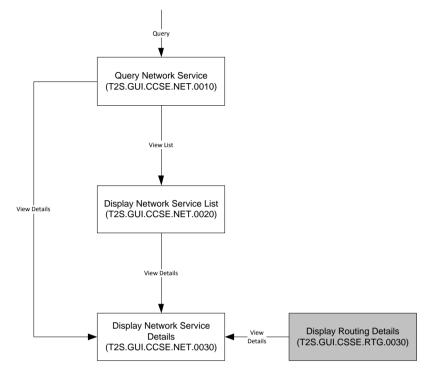
14 7.2 Network Services

15 **7.2.1 Description**

- 16 The user interface requirements in this section specify the functions and their association framework that
- 17 T2S must provide for query and maintenance of network service.



1 7.2.2 User Interface Framework



2

3 Figure 7-2 Network Services Query user interface framework

4 7.2.3 Business Functions

5 7.2.3.1 Query Network Service

Function Name	Query Network Service
Function Reference ID	T2S.GUI.CCSE.NET.0010
User Requirement Reference ID	

6 The Query Network Service function shall provide the facility to query network services in T2S. This

7 function allows the user to search based on either the service name or the type of technical address for the

8 network service.

9 7.2.3.2 Display Network Service List

Function Name	Display Network Service List
Function Reference ID	T2S.GUI.CCSE.NET.0020
User Requirement Reference ID	

10 The Display Network Service List function shall display the list of network services that fulfil the selection

11 criteria, specified by the user in the Query Network Service function. The function shall allow the user to

Version: 2.1



1 select a network service from the results set and to display the details. If the query only returns one valid

2 network service, then the function automatically displays the *Display Network Service Details* function.

1 2	
Function Name	Display Network Service Details
Function Reference ID	T2S.GUI.CCSE.NET.0030
User Requirement Reference ID	

3 7.2.3.3 Display Network Service Details

4 The Display Network Service Details function shall display the details of a network service. T2S allows this

5 function to be accessed from the *Display Routing Details* function as well

6 **7.3 Routing**

7 7.3.1 Description

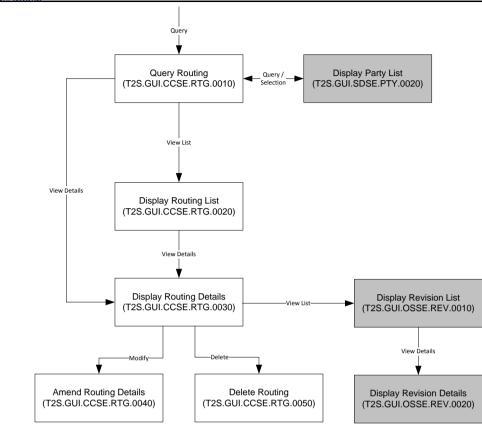
8 The user interface requirements in this section specify the functions and their association framework that

9 T2S must provide for query and maintenance of message routings (both conditional and default routings).

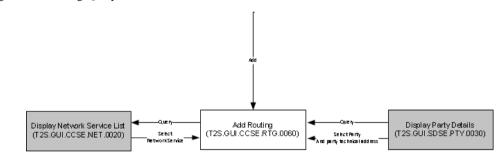
T2S uses the information stored in *Routing* business object to deliver the outgoing messages to the T2Sparties.

12 **7.3.2 User Interface Framework**

13



2 Figure 7-3 Routing Query and Maintenance user interface framework



3

1

4 Figure 7-4 Add routing user interface framework

5 7.3.3 Business Functions

6 7.3.3.1 Query Routing

Function Name	Query Routing
Function Reference ID	T2S.GUI.CCSE.RTG.0010
User Requirement Reference ID	

Version: 2.1

Page 156 of 171



1 The *Query Routing* function shall provide the facility to query routing conditions set-up by T2S parties. This

- 2 function must allow the user to query static data (e.g., T2S party receiving the message) and lists of valid
- 3 value for all other search criteria (e.g., type of conditions for routing). It must perform validations on the
- 4 entered static data criteria and other selection criteria to ensure that the user has input valid values.

5 7.3.3.2 Display Routing List

Function Name	Display Routing List
Function Reference ID	T2S.GUI.CCSE.RTG.0020
User Requirement Reference ID	

6 The Display Routing List function shall display the list of routing conditions that fulfil the selection criteria,

7 specified by the user in the *Query Routing* function. The function shall allow the user to select a routing

8 condition from the results set and to display the details. If the query only returns one valid message, then the

9 function automatically displays the *Display Routing Details* function.

10 7.3.3.3 Display Routing Details

Function Name	Display Routing Details
Function Reference ID	T2S.GUI.CCSE.RTG.0030
User Requirement Reference ID	

11 The Display Routing Details function shall display the details of a routing condition. This function also

12 displays the party and party technical address. This function must allow the user to branch to other business

- 13 functions for amendment of routing details, deletion of routing details and display of network service details.
- 14 This function also allows access to the revision details.

15 7.3.3.4 Amend Routing Details

Function Name	Amend Routing Details
Function Reference ID	T2S.GUI.CCSE.RTG.0040
User Requirement Reference ID	

16 The Amend Routing Details function shall provide the facility to edit the details of a routing condition

add, modify or delete the condition parameters and the respective values associated with a routing

- 18 condition;
- 19 and reorder the sequence of routing conditions;

20 The user must be able to access this function by executing the amend option on the *Display Routing Details*

21 function.

22 **7.3.3.5 Delete Routing**

Function Name	Delete Routing

Version: 2.1

Page 157 of 171



Function Reference ID	T2S.GUI.CCSE.RTG.0050
User Requirement Reference ID	

1 The *Delete Routing* function shall provide the facility to delete routing condition.

2 **7.3.3.6 Add Routing**

Function Name	Add Routing
Function Requirement ID	T2S.GUI.CCSE.RTG.0060
User Requirement Reference ID	

3 The Add Routing function shall provide the facility to create a new routing condition. The function must

4 allow the users to define a routing condition for a party, specify the party technical address and network

5 service. It must allow the user to input values for mandatory and optional attributes for creation of a new

6 routing condition.

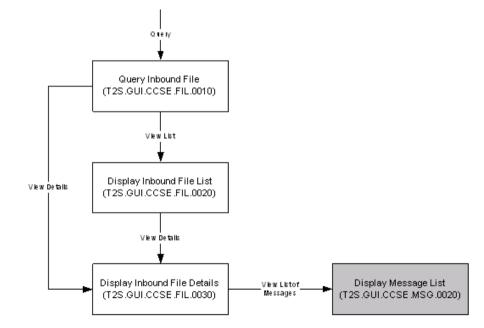
7 7.4 Inbound File

8 7.4.1 Description

9 The user interface requirements in this section specify the functions and their association framework that

10 T2S must provide for query of inbound files.

11 7.4.2 User Interface Framework



12

13 Figure 7-5 Inbound File Query user interface framework

Version: 2.1



1 7.4.3 Business Functions

2 7.4.3.1 Query Inbound File

Function Name	Query Inbound File
Function Reference ID	T2S.GUI.CCSE.FIL.0010
User Requirement Reference ID	

3 The *Query Inbound File* function shall provide the facility to query inbound file in T2S. This function allows

4 the user to specify either the sender file reference or the entry date (or range of date).

5 7.4.3.2 Display Inbound File List

Function Name	Display Inbound File List
Function Reference ID	T2S.GUI.CCSE.FIL.0020
User Requirement Reference ID	

6 The Display Inbound File List function shall display the list of inbound files that fulfil the selection criteria,

7 specified by the user in the *Query Inbound File* function. The function shall allow the user to select an

8 inbound file from the results set and to display the file details. If the query only returns one inbound file, then

9 the function automatically displays the *Display Inbound File Details* function.

10 7.4.3.3 Display Inbound File Details

Function Name	Display Inbound File Details
Function Reference ID	T2S.GUI.CCSE.FIL.0030
User Requirement Reference ID	

11 The Display Inbound File Details function shall display the details of an inbound file. This function must

12 allow the user to access the *Display Message List* business function to view the list of messages included in

13 the inbound file.

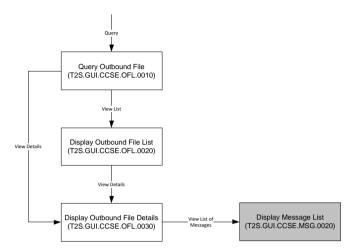
14 **7.5 Outbound File**

15 **7.5.1 Description**

- 16 The user interface requirements in this section specify the functions and their association framework that
- 17 T2S must provide for query of outbound files.



1 7.5.2 User Interface Framework



2

3 Figure 7-6 Outbound File Query user interface framework

4 7.5.3 Business Functions

5 7.5.3.1 Query Outbound File

Function Name	Query Outbound File
Function Reference ID	T2S.GUI.CCSE.OFL.0010
User Requirement Reference ID	

- 6 The Query Outbound File function shall provide the facility to query outbound file in T2S. This function
- 7 allows the user to specify either the sender file reference or the entry date (or range of date).

8 7.5.3.2 Display Outbound File List

Function Name	Display Outbound File List
Function Reference ID	T2S.GUI.CCSE.OFL.0020
User Requirement Reference ID	

9 The Display Outbound File List function shall display the list of outbound files that fulfil the selection

10 criteria, specified by the user in the Query Outbound File function. The function shall allow the user to select

11 an outbound file from the results set and to display the file details. If the query only returns one outbound

12 file, then the function automatically displays the Display Outbound File Details function.

13 7.5.3.3 Display Outbound File Details

Function Name	Display Outbound File Details
Function Reference ID	T2S.GUI.CCSE.OFL.0030
User Requirement	

Version: 2.1

Page 160 of 171

+	T2S GRAPHICAL USER INTERFACE
	BUSINESS FUNCTIONALITY
Reference ID	
The Display Outbound File Details function shall display the details of an outbound file. This function must	

2 allow the user to access the Display Message List business function to view the list of messages included in

3 the outbound file.

4 8 ANNEX A – MAPPING OF T2S QUERIES LISTED IN UDFS 5 AND GUI BUSINESS FUNCTIONS

6 Table:

1

Query	GUI Business Function
Settlement Instruction Query	T2S.GUI.SESE.INX.0010
	T2S.GUI.SESE.INX.0020
	T2S.GUI.SESE.INX.0030
Settlement Instruction Current Status	T2S.GUI.SESE.INX.0010
Query	T2S.GUI.SESE.INX.0020
Settlement Instruction Status Audit	T2S.GUI.SESE.INX.0010
Trail Query	T2S.GUI.SESE.INX.0020
Settlement Instruction Audit Trail	T2S.GUI.OSSE.REV.0010
Query	T2S.GUI.OSSE.REV.0020
Securities Account Position Query	T2S.GUI.SESE.POS.0010
T2S Dedicated Cash Account Balance	T2S.GUI.LMSE.CSH.0010
Query	
T2S Dedicated Cash Account Posting	T2S.GUI.LMSE.CSH.0030
Query	
Immediate Liquidity Transfer Order	T2S.GUI.LMSE.INX.0010
List Query	T2S.GUI.LMSE.INX.0020
Immediate Liquidity Transfer Order	T2S.GUI.LMSE.INX.0010
Detail Query	T2S.GUI.LMSE.INX.0030
Outstanding Auto-collateralisation	T2S.GUI.LMSE.CSH.0150



TARGETR-SECURITIES BUSINESS FUNCTIONALITY		
Query	GUI Business Function	
Credit Query		
T2S Overall Liquidity Query	T2S.GUI.LMSE.CSH.0070	
Cash Forecast Query	T2S.GUI.LMSE.CSH.0050	
Limit Query	T2S.GUI.SDSE.LMT.0010	
Limit Utilisation Journal Query	T2S.GUI.SDSE.LMT.0090	
Limit Utilisation Query	T2S.GUI.SDSE.LMT.0070	
Total Collateral Value per T2S Dedicated Cash Account Query	T2S.GUI.LMSE.CSH.0090	
Collateral Value per T2S Dedicated Cash Account Query	T2S.GUI.LMSE.CSH.0110	
Collateral Value of a Security Query	T2S.GUI.LMSE.CSH.0130	
Data Changes awaiting Approval Query	T2S.GUI.OSSE.APR.0010	
Static Data Audit Trail Query	T2S.GUI.OSSE.REV.0010	
	T2S.GUI.OSSE.REV.0020	
Securities Reference Data Query	T2S.GUI.SDSE.SEC.0010	
	T2S.GUI.SDSE.SEC.0030	
ISIN List Query	T2S.GUI.SDSE.SEC.0010	
	T2S.GUI.SDSE.SEC.0020	
Securities Deviating Nominal Query	T2S.GUI.SDSE.SEC.0010	
	T2S.GUI.SDSE.SEC.0030	
Securities CSD Link Query	T2S.GUI.SDSE.SCL.0010	
Party Reference Data Query	T2S.GUI.SDSE.PTY.0010	
	T2S.GUI.SDSE.PTY.0030	
Party List Query	T2S.GUI.SDSE.PTY.0010	
	T2S.GUI.SDSE.PTY.0020	
Restricted Party Query	T2S.GUI.SDSE.RES.0010	

Version: 2.1



TARGET 2-SECURITIES	DUSINESS FUNCTIONALITY
Query	GUI Business Function
Securities Account Reference Data	T2S.GUI.SDSE.SAC.0010
Query	T2S.GUI.SDSE.SAC.0030
Securities Account List Query	T2S.GUI.SDSE.SAC.0010
	T2S.GUI.SDSE.SAC.0020
T2S Dedicated Cash Account	T2S.GUI.SDSE.DCA.0010
Reference Data Query	T2S.GUI.SDSE.DCA.0030
Cash Account List Query	T2S.GUI.SDSE.DCA.0010
	T2S.GUI.SDSE.DCA.0020
Liquidity Transfer Order List Query	T2S.GUI.SDSE.LTO.0010
	T2S.GUI.SDSE.LTO.0020
Liquidity Transfer Order Detail Query	T2S.GUI.SDSE.LTO.0010
	T2S.GUI.SDSE.LTO.0030
Total Amount of Standing and	T2S.GUI.SDSE.LTO.0070
Predefined Orders Query	
Liquidity Transfer Order Link Set	T2S.GUI.SDSE.MLP.0010
Query	
Liquidity Transfer Order of a Liquidity	T2S.GUI.SDSE.MLP.0010
Transfer Order Link Set Query	T2S.GUI.SDSE.MLP.0030
	T2S.GUI.SDSE.LTO.0030
T2S Calendar Query	T2S.GUI.SDSE.CLD.0010
T2S Diary Query	T2S.GUI.SDSE.SCH.0010
	T2S.GUI.SDSE.SCH.0020
Current status of the T2S settlement	T2S.GUI.SDSE.SCH.0010
day	T2S.GUI.SDSE.SCH.0020
System Entity Query	T2S.GUI.SDSE.SYS.0010
Attribute Domain Query	T2S.GUI.SDSE.ADN.0010
Attribute Value Query	T2S.GUI.SDSE.ADN.0010
	T2S.GUI.SDSE.ADN.0030
	1

Version: 2.1



TARGET2-SECURITIES	BUSINESS FUNCTIONALITY
Query	GUI Business Function
Privilege Query	T2S.GUI.SDSE.PRI.0010
Role Query	T2S.GUI.SDSE.ROL.0010
T2S System User Query	T2S.GUI.SDSE.USR.0010
Market-specific Restriction Query	T2S.GUI.SDSE.RST.0010
SWIFT BIC Query	T2S.GUI.SDSE.BIC.0010
Report Configuration List Query	T2S.GUI.INSE.RPT.0010
	T2S.GUI.INSE.RPT.0020
Report Configuration Details Query	T2S.GUI.INSE.RPT.0010
	T2S.GUI.INSE.RPT.0030
Report Query	T2S.GUI.INSE.RPT.0070
Cumulative Billing Data Query	T2S.GUI.OSSE.BIL.0030
Itemised Billing Data Query	T2S.GUI.OSSE.BIL.0010
Allegement Query	T2S.GUI.SESE.ALG.0010
Amendment Instruction Query for	T2S.GUI.SESE.INX.0010
Intra-Balance Movements	
Amendment Instruction Query for Intra	T2S.GUI.SESE.INX.0010
Position Movements and Settlement Instructions	
Attribute Domain Details Query	T2S.GUI.SDSE.ADN.0010
	T2S.GUI.SDSE.ADN.0030
Attribute Domain List Query	T2S.GUI.SDSE.ADN.0010
	T2S.GUI.SDSE.ADN.0020
Attribute Reference Details Query	T2S.GUI.SDSE.ADN.0030
Attribute Reference List Query	T2S.GUI.SDSE.ADN.0030
Auto-Collateralisation Eligibility Links	T2S.GUI.SDSE.COL.0010
List Query	T2S.GUI.SDSE.COL.0040
Cancellation Instruction Query for	T2S.GUI.SESE.INX.0010



IARGET D-SECURITIES BUSINESS FUNCTIONALITY		
Query	GUI Business Function	
Intra Balance Movements		
Cancellation Instruction Query for	T2S.GUI.SESE.INX.0010	
Intra-Position Movements and		
Settlement Instructions		
Close Link List Query	T2S.GUI.SDSE.CLK.0010	
	T2S.GUI.SDSE.CLK.0020	
Closing Day Query	T2S.GUI.SDSE.CLD.0010	
CMB Details Query	T2S.GUI.SDSE.DCA.0030	
	T2S.GUI.SDSE.CMB.0030	
CMB List Query	T2S.GUI.SDSE.DCA.0030	
	T2S.GUI.SDSE.CMB.0030	
CMB Securities Account Links List	T2S.GUI.SDSE.SAC.0080	
Query	T2S.GUI.SDSE.SAC.0090	
	T2S.GUI.SDSE.DCA.0070	
	T2S.GUI.SDSE.DCA.0080	
CoSD Rule Set List Query	T2S.GUI.SDSE.COS.0002	
	T2S.GUI.SDSE.COS.0004	
Country Query	T2S.GUI.SDSE.CON.0010	
CSD Account Links Query	T2S.GUI.SDSE.CSA.0010	
Cumulative Billing Data List Query	T2S.GUI.OSSE.BIL.0010	
	T2S.GUI.OSSE.BIL.0020	
Currency Query	T2S.GUI.SDSE.CCY.0010	
Data Changes Details Query	T2S.GUI.OSSE.APR.0010	
	T2S.GUI.OSSE.APR.0030	
Data Changes List Query	T2S.GUI.OSSE.APR.0010	
	T2S.GUI.OSSE.APR.0020	
Default Event Schedule Details Query	T2S.GUI.SDSE.DES.0030	
Eligible Counterpart CSD List Query	T2S.GUI.SDSE.ECC.0010	

Version: 2.1



TARGET - SECURITIES	DUSINESS FUNCTIONALITY
Query	GUI Business Function
	T2S.GUI.SDSE.ECC.0020
Eligible Counterpart CSD Details	T2S.GUI.SDSE.ECC.0010
Query	T2S.GUI.SDSE.ECC.0030
Event Type Details Query	T2S.GUI.SDSE.EVT.0010
	T2S.GUI.SDSE.EVT.0030
Event Type List Query	T2S.GUI.SDSE.EVT.0010
	T2S.GUI.SDSE.EVT.0020
External RTGS Account Details Query	T2S.GUI.SDSE.RGA.0010
	T2S.GUI.SDSE.RGA.0030
External RTGS Account List Query	T2S.GUI.SDSE.RGA.0010
	T2S.GUI.SDSE.RGA.0020
Grant/Revoke System Privileges List	T2S.GUI.SDSE.USR.0060
Query	
Grant/Revoke Object Privileges List	T2S.GUI.SDSE.USR.0060
Query	
Grant/Revoke Roles List Query	T2S.GUI.SDSE.ROL.0080
Inbound Files Details Query	T2S.GUI.CCSE.FIL.0010
	T2S.GUI.CCSE.FIL.0030
Inbound Files List Query	T2S.GUI.CCSE.FIL.0010
	T2S.GUI.CCSE.FIL.0020
Inbound Message Details Query	T2S.GUI.CCSE.MSG.0010
	T2S.GUI.CCSE.MSG.0030
Inbound Message List Query	T2S.GUI.CCSE.MSG.0010
	T2S.GUI.CCSE.MSG.0020
Intra-Balance Movements Query	T2S.GUI.SESE.INX.0010
Intra-Position Movements Query	T2S.GUI.SESE.INX.0010
Maintenance Instructions for Intra-	T2S.GUI.SESE.INX.0010
Balance Movements Query	

Version: 2.1



TARGETS-SECONTIES BUSINESS FUNCTIONALITY		
Query	GUI Business Function	
Maintenance Instructions for Intra-	T2S.GUI.SESE.INX.0010	
Position Movements Query		
Market-Specific Attribute Detail Query	T2S.GUI.SDSE.MSD.0010	
	T2S.GUI.SDSE.MSD.0030	
Market-Specific Attribute List Query	T2S.GUI.SDSE.MSD.0010	
	T2S.GUI.SDSE.MSD.0020	
Market-Specific Restriction List Query	T2S.GUI.SDSE.RES.0010	
	T2S.GUI.SDSE.RES.0020	
Market-Specific Restriction Type Rule	T2S.GUI.SDSE.RST.0040	
Detail Query		
Market-Specific Restriction Type Rule	T2S.GUI.SDSE.RST.0050	
Parameter Detail Query		
Market-Specific Restriction Type Rule	T2S.GUI.SDSE.RST.00110	
Set List Query		
Message Subscription Rule List Query	T2S.GUI.INSE.MSB.0020	
Message Subscription Rule Set Details	T2S.GUI.INSE.MSB.0010	
Query	T2S.GUI.INSE.MSB.0030	
Message Subscription Rule Set List	T2S.GUI.INSE.MSB.0010	
Query	T2S.GUI.INSE.MSB.0020	
Network Service List Query	T2S.GUI.CCSE.NET.0010	
	T2S.GUI.CCSE.NET.0020	
Operating Day Types Detail Query	T2S.GUI.SDSE.ODT.0010	
	T2S.GUI.SDSE.ODT.0030	
Operating Day Types List Query	T2S.GUI.SDSE.ODT.0010	
	T2S.GUI.SDSE.ODT.0020	
Outbound Files Details Query	T2S.GUI.CCSE.OFL.0010	
	T2S.GUI.CCSE.OFL.0030	
Outbound Files List Query	T2S.GUI.CCSE.OFL.0010	
	I de la constante de	



TARGET ≥ -SECURITIES	BUSINESS FUNCTIONALITY
Query	GUI Business Function
	T2S.GUI.CCSE.OFL.0020
Outbound Message Details Query	T2S.GUI.CCSE.MSG.0010
	T2S.GUI.CCSE.MSG.0030
Outbound Message List Query	T2S.GUI.CCSE.MSG.0010
	T2S.GUI.CCSE.MSG.0020
Outstanding Auto-Collateralisation	T2S.GUI.LMSE.CSH.0150
Credit Query	
Partial Settlement Threshold Query	T2S.GUI.SDSE.PAR.0010
Report Details Query	T2S.GUI.INSE.RPT.0070
	T2S.GUI.INSE.RPT.0080
	T2S.GUI.INSE.RPT.0090
Routing Query	T2S.GUI.CCSE.RTG.0010
Secured Group Details Query	T2S.GUI.SDSE.SDG.0010
	T2S.GUI.SDSE.SDG.0030
Secured Group List Query	T2S.GUI.SDSE.SDG.0010
	T2S.GUI.SDSE.SDG.0020
Securities Account Position (History)	T2S.GUI.SESE.POS.0010
Query	
Securities Position Detailed Restriction	T2S.GUI.SESE.POS.0010
Detail Query	T2S.GUI.SESE.POS.0020
Securities Posting Query	T2S.GUI.SESE.POS.0030
Securities Valuation List Query	T2S.GUI.SDSE.SVA.0010
	T2S.GUI.SDSE.SVA.0020
Service Item Details Query	T2S.GUI.OSSE.SRV.0010
	T2S.GUI.OSSE.SRV.0030
Service Item List Query	T2S.GUI.OSSE.SRV.0010
	T2S.GUI.OSSE.SRV.0020
T2S Dedicated Cash Account Balance	T2S.GUI.LMSE.CSH.0020

Version: 2.1



Query	GUI Business Function
Detailed Restrictions Query	
Technical Addresses Network Services	T2S.GUI.CCSE.NET.0010
Links Detail Query	T2S.GUI.CCSE.NET.0030
Tolerance Amount Query	T2S.GUI.SDSE.TOL.0010
Transactional Data Audit Trail Detail	T2S.GUI.OSSE.REV.0010
Query	T2S.GUI.OSSE.REV.0020
Transactional Data Audit Trail List	T2S.GUI.OSSE.REV.0010
Query	T2S.GUI.OSSE.REV.0020

9 ANNEX B – TECHNICAL ANNEX

2 This annex describes technical oriented elements related to the usage of the Web-based-GUI. The concrete

3 definitions of all elements listed in this annex (e.g. version numbers, product names etc.) will be described in

4 other dedicated documentations (like the GUI User Handbook). Thus this annex shall only describe the

5 general concepts necessary for the Web-based-GUI usage.

6 1) Web-based GUI – supported Browsers and versions

7 The T2S Web based GUI will support the browsers Mozilla Firefox and Microsoft Internet Explorer. For

both, next to the actual version of these browsers the previous two major versions will be supported by the
T2S Web based GUI.

10 2) Other software requirements and related versions

11 The T2S Web based GUI is a server based implementation which does not require an installation of software

- 12 components delivered by the T2S service provider.
- 13 In order to fulfil certain functionalities in the area of the management of certificates (non-repudiation), it

14 might be necessary to install further software components on the PC which should be connected to the T2S

15 system (dependent on the choices of the network provider).

16 **3) Export functionalities**

- 17 For the export of screen data a common industry-wide standard format (RFC 4180) is used. The format will
- ensure the possibility to process the data by applications build by the T2S Actor themselves. Furthermore the
- 19 format will be compatible with spreadsheet calculation tools.
- 20 4) Print functionalities

21 The T2S Web based GUI will produce a printer friendly layout to the user. Printing will be supported via the

22 standard print functionality of the browser.

Version: 2.1

+	
	0
TARGET2-	SECURITIES

1 5) Secured communication, IP ports

- 2 HTTPS will be used for the communication between the Web-Browser and the T2S-Webserver. The T2S
- 3 actor must ensure that the standard ports used for a browser communication (i.e. the ports for HTTP 80 and
- 4 HTTPS 443) are opened to allow a communication between the T2S Actor and the T2S System.

5 6) HW Requirements for PC

- 6 The T2S Web based GUI has no special requirements regarding the PC used to connect to T2S. Thus any 7 standard commercial state-of-the-art PC can be used for the connection via the T2S GUI.
- 8 Furthermore a computer mouse and a keyboard are required to use the Web based GUI and at least one USB
- 9 port is required for authentication facilities (SmartCard reader or USB-token). The T2S GUI does not
- 10 support specialised hardware devices (for example Braille keyboards etc.).
- 11 The recommended resolution will be at least 1024x768.

12 7) Login procedure

- T2S implements a role-based access control mechanism to ensure that every access to the system and the invocation of a function can only be performed by authorised users. These checks are performed independently of the network provider chosen by the T2S Actor. The policies regarding the passwords (e.g. usage of special characters etc.) and the frequency when changes of the passwords have to be done will be
- 17 defined by this mechanism.
- 18 The timeframe between successful login of an user and the logout of this user is called session. After a 19 certain period of non-activity by the user, this user will be automatically logged out i.e. the session will be 20 automatically closed.

21 8) White labelling

The T2S GUI will allow white labelling i.e. displaying both the T2S and the CSD/NCB logo depending on the context of use given that the CSD/NCB has applied for white labelling. More specifically after the authentication of the user, the T2S-System-User-Reference determines the logo which will be shown next to the Eurosystem T2S logo in the GUI screen. White labelling does not affect (i.e. change) any functionality of the T2S GUI but is just a mechanism to display a user-specific logo.

27 9) Digital Signature: Non-repudiation of origin

For a specific set of sensitive U2A functions the T2S GUI will require the digital signing of an instruction performed either in two-eyes or in four-eyes mode. The user needs a public certificate associated with a private key stored on a portable device (SmartCard or USB-token) which will be accessible after entering a PIN code. The certificate, the technical specification of the key storage, the policies regarding the PIN and its maintenance will be issued by the Network Service Provider (NSP) selected by the T2S Actor.



- 1 The signing procedure has to be supported by the software configuration (browser versions , third party
- 2 software) installed on the user PC connected to the T2S system, as specified in the NRO technical
- 3 documentation.